Cyanobacteria and their toxins: ecological and health risks

Luděk Bláha, Blahoslav Maršálek and co.

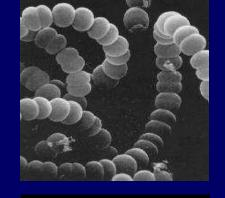
Masaryk University, Faculty of Science, RECETOX & Institute of Botany, Academy of Sciences Brno, Czech Republic

<u>www.recetox.muni.cz</u> <u>www.cyanobacteria.net</u>



Blue green algae (CYANOBACTERIA, CYANOPHYTA)

- photosynthetic prokaryota
 - live at various biotops
 (water, soil, ice, rocks, lichens ...)
- cca 3 x 10⁹ years old
- formation of the oxygen atmosphere





Cyanobacteria - current problem

HUMAN ACTIVITIES

(agriculture, waste waters...)

EU/TROPHICATION

(=increased concentration of nutrients)

CYANOBACTERIAL MASS DEVELOPMENT











Cyanobacterial water blooms – global problem





Cyanos in space



Space colonization, oxygen, fuel and biomass production, nutrient acquisition, and feedstock provisions.

Astronauts retrieve cyanobacteria samples from the outside of the ISS



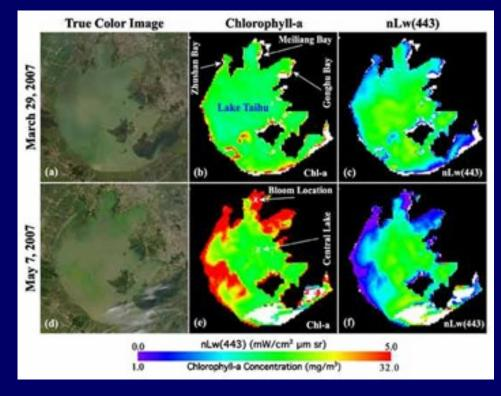
Chamber used for simulating conditions on the martian surface.



Cyanos from space



Cyanobacterial bloom in Lake Erie (satellite image, Sept. 27 2011)



Satellite sensing of harmful algal blooms in Lake Taihu, China.

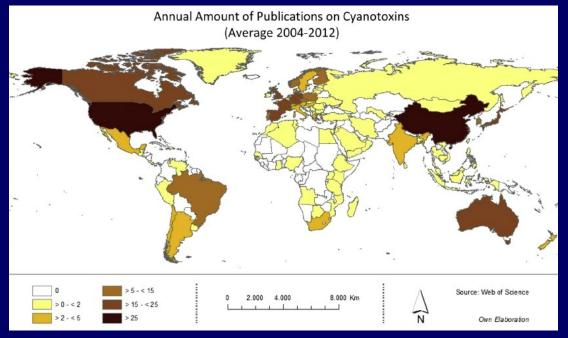


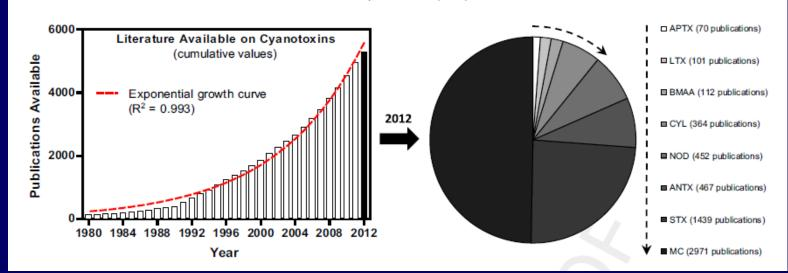
The Great Lakes over Europe



Research on cyanotoxins

Merel et.al (2013) *Toxicon* 76, 118-131





USA: The Toledo water crisis

- On August 2, 2014, the City of Toledo, Ohio, issued a "Do Not Drink – Do Not Boil" water notice, due to the presence of microcystins.
- The notice affected more than 400.000 people.
- Toledo water utilities abstract water from lake Erie, which suffers from cyanobacterial blooms.



Cyanobacterial bloom in Lake Eric Satellite image, Sept. 27 2011)

City of Toledo / News / 2014 / 08 / Urgent Water Notice

Urgent water notice!

URGENT NOTICE TO RESIDENTS OF TOLEDO & LUCAS COUNTY WHO RECEIVE WATER FROM THE CITY OF TOLEDO

DO NOT DRINK THE WATER DO NOT BOIL THE WATER

Chemists testing water at Toledo's Collins Park Water Treatment Plant had two sample readings for microcystin in excess of the recommended "DO NOT DRINK" 1 microgram per liter standard. This notice applies to ALL customers of Toledo water.

Most importantly, water should not be consumed until an all clear is issued. It is important to state that this drinking water alert does NOT recommend boiling, and in fact, boiling water can worsen the situation. Water should not be given to pets.

Additional information as to where to obtain water will be forthcoming, steps will be taken to provide drinkable water if necessary.

What should you do?

DO NOT DRINK THE WATER. Alternative water should be used for drinking, making infant formula, making ice, brushing teeth and preparing food. Pets should not drink the water.

DO NOT BOIL THE WATER. Boiling the water will not destroy the toxins - it will increase the concentration of the toxins.

Consuming water containing algal toxins may result in abnormal liver function, diarrhea, vomiting, nausea, numbness or dizziness. Seek medical attention if you feel you have been exposed to algal toxins and are having adverse health effects. Contact a veterinarian immediately if pets or livestock show signs of illness.

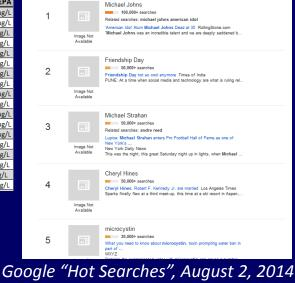


The water notice issued by the City of Toledo


USA: Response to Toledo water crisis

	Time	Date Ohio EPA Notified	Location	Sample Water Type	Methodology	Results by Testing
Date						Toledo Ohio EPA
2/8/2014	12:20 μμ	8/3/2014 - 10:28 PM	1474 Detroit, F.D.	Distribution System	ELISA - Unlysed Quenched	<0.30 ug/L
2/8/2014	12:45 μμ	8/3/2014 - 10:28 PM	2566 Cass	Distribution System	ELISA - Unlysed Quenched	<0.30 ug/L
2/8/2014	12:25 μμ	8/3/2014 - 10:28 PM	2616 Heatherdown	Distribution System	ELISA - Unlysed Quenched	0.31 ug/L
2/8/2014	12:50 μμ	8/3/2014 - 10:28 PM	3332 St. Lawrence	Distribution System	ELISA - Unlysed Quenched	0.54 ug/L
2/8/2014	12:46 μμ	8/3/2014 - 10:28 PM	4251 S. Clark TFD	Distribution System	ELISA - Unlysed Quenched	0.57 ug/L
2/8/2014	1:10 μμ	8/3/2014 - 10:28 PM	4710 Detroit	Distribution System	ELISA - Unlysed Quenched	0.53 ug/L
2/8/2014	12:56 μμ	8/3/2014 - 10:28 PM	6230 Summit	Distribution System	ELISA - Unlysed Quenched	0.34 ug/L
2/8/2014	1:10 μμ	8/3/2014 - 10:28 PM	6268 Edgewater	Distribution System	ELISA - Unlysed Quenched	0.68 ug/L
2/8/2014	12:19 μμ	8/3/2014 - 10:28 PM	8 ft	Distribution System	ELISA - Unlysed Quenched	<0.30 ug/L
2/8/2014	12:38 μμ	8/3/2014 - 10:28 PM	Bahiamar and Suder	Distribution System	ELISA - Unlysed Quenched	0.53 ug/L
2/8/2014	1:05 μμ	8/3/2014 - 10:28 PM	BK/Secor	Distribution System	ELISA - Unlysed Quenched	<0.30 ug/L
2/8/2014	12:40 μμ	8/3/2014 - 10:28 PM	Bob Evans Restaurant Reynolds	Distribution System	ELISA - Unlysed Quenched	<0.30 ug/L
2/8/2014	12:31 μμ	8/3/2014 - 10:28 PM	BP	Distribution System	ELISA - Unlysed Quenched	<0.30 ug/L
2/8/2014	12:23 μμ	8/3/2014 - 10:28 PM	BP Detroit/Alexis	Distribution System	ELISA - Unlysed Quenched	0.44 ug/L
2/8/2014	12:25 μμ	8/3/2014 - 10:28 PM	Bull Sheffieldd and Florence	Distribution System	ELISA - Unlysed Quenched	0.48 ug/L
2/8/2014	2:37 μμ	8/3/2014 - 10:28 PM	Bull Tracy and Andrus	Distribution System	ELISA - Unlysed Quenched	0.44 ug/L
2/8/2014	1:15 μμ	8/3/2014 - 10:28 PM	Bull Wakes Rd Pump and Hyd	Distribution System	ELISA - Unlysed Quenched	0.6 ug/L
2/8/2014	12:15 μμ	8/3/2014 - 10:28 PM	Burger King	Distribution System	ELISA - Unlysed Quenched	0.36 ug/L

Open data for monitoring of lakes and drinking water supplies (US EPA)



Saturday, August 2, 2014





- **Short term measures:** Continuous monitoring of water supplies for toxins
- **Long –term strategies**: limit nutrient runoffs in lake Erie (mainly phosphorus)




Toledo mayor, Dr. Michael Collins on August 4, when the water ban was lifted PAUL SANCYA / THE ASSOCIATED PRESS thestar.com

Serbia: The Uzice case

- In December 2013 there was a widespread bloom of *Planktothrix rubescens* in lake Vruci which is an artificial water reservoir serving the city of Uzice (ppl. 70.000).
- The use of water for drinking and preparation of food was forbidden.
- The WTP switched to an alternative source of water (groundwater).
- Data regarding the presence of cyanotoxins in water during the episode were not publicized.







Water tank in Užice. Photo: Milos Cvetkovic

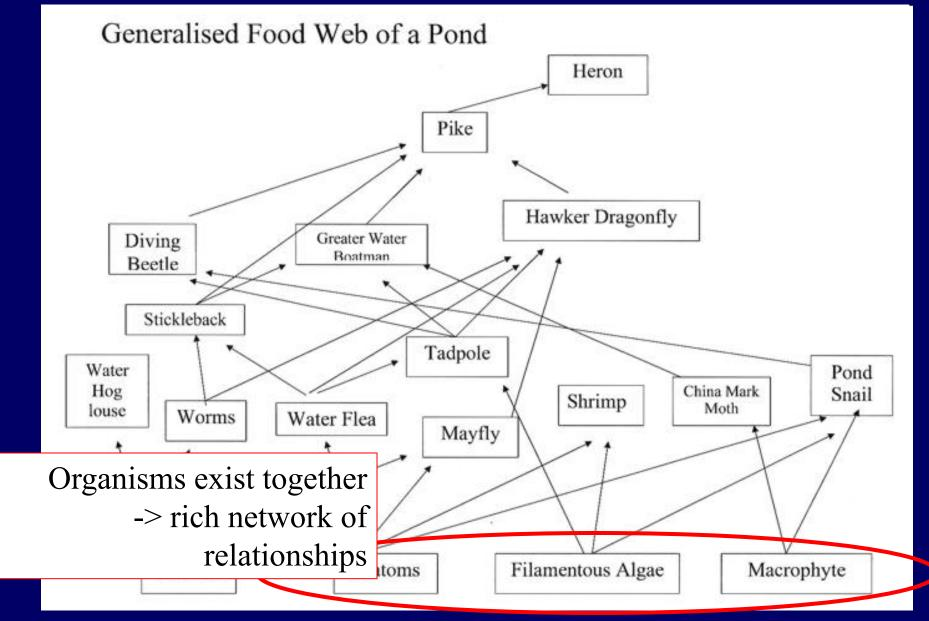
Talking about "risks" of cyanobacteria

- RISK = probability of the occurrence of HAZARDOUS event
 - "Hazardous events" resulting from eu/trophication of the environment
 - Primary damage to <u>structure</u> and <u>functioning</u> of ecosystems
 - Secondary signs -> ecotoxicity and toxicity


Ecological "stability"

- Stable and functioning ecosystem
 - Complex and complicated structure (diversity)
 - Many links (food networks) among organisms
 - = ecosystem functioning
 - Including "ecosystem services" to humans: supplies, regulations, cultural / aesthetic, supporting

Complex ecosystem



CYANOBACTERIAL BLOOMS: RISKS



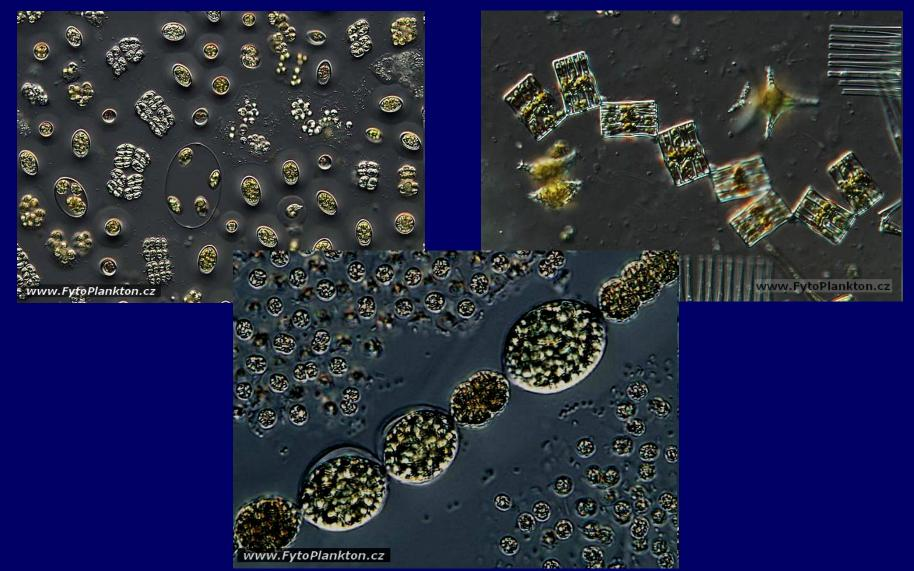
HUMAN health risks



Ecological risk 1: Loss of phytoplankton biodiversity

- Anthropogenic changes in the environment (more nutrients - P,N)
 - -> advantage for "some" phytoplankton organisms
- Complex communities replaced with "monoculture" (often Microcystis aeruginosa, Planktothrix sp.)
- "Monocultures" have secondary effects
 - -> changes in hydrochemistry (higher pH, transparency)
 - -> further indirect impacts on other organisms

Ecological risk 1: Loss of phytoplankton biodiversity



Ecological risk 1: Loss of phytoplankton biodiversity




Ecological risk 2: Further ecosystem changes

- Phytoplankton -> changes in the whole network
 - Reported examples ...
 - Changes in the consumers communites zooplankton -> fish -> ...
 - Makrophyte disappearance (reed) (shading -> no germination ...)
 - -> macrophytes
 - = substrate for other organisms ...
- New "expansive" species
 - cyanobacterium Cylindrospermopsis raciborskii (?)
- Water blooms = substrate for "associated bacteria"

Ecological risk 3: Ecosystem catastrophes

- Sudden disappearance of the producers "monoculture" (rapid environmental changes, "infections" by viruses/phages) -> Ecosystem collapse
- Seasonal changes
 - Cyanobacterial biomass lysis
 - -> bacterial decay -> loss of O₂
 - -> anaerobic conditions collapse
 - Deaths of aquatic organisms (fish ...)
 - Pathogens (anaerobic Clostridium botulinum)

CYANOBACTERIAL BLOOMS: RISKS

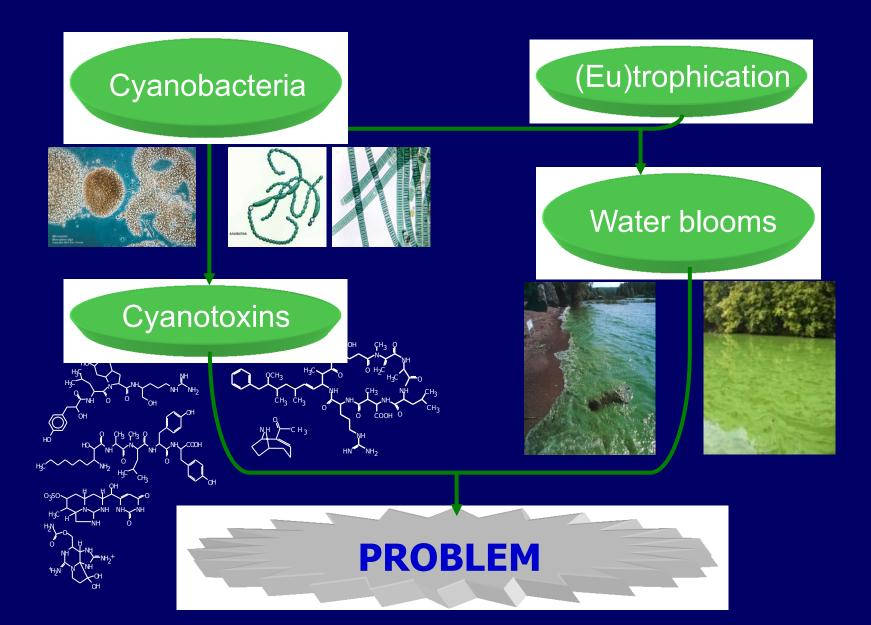


HUMAN health risks

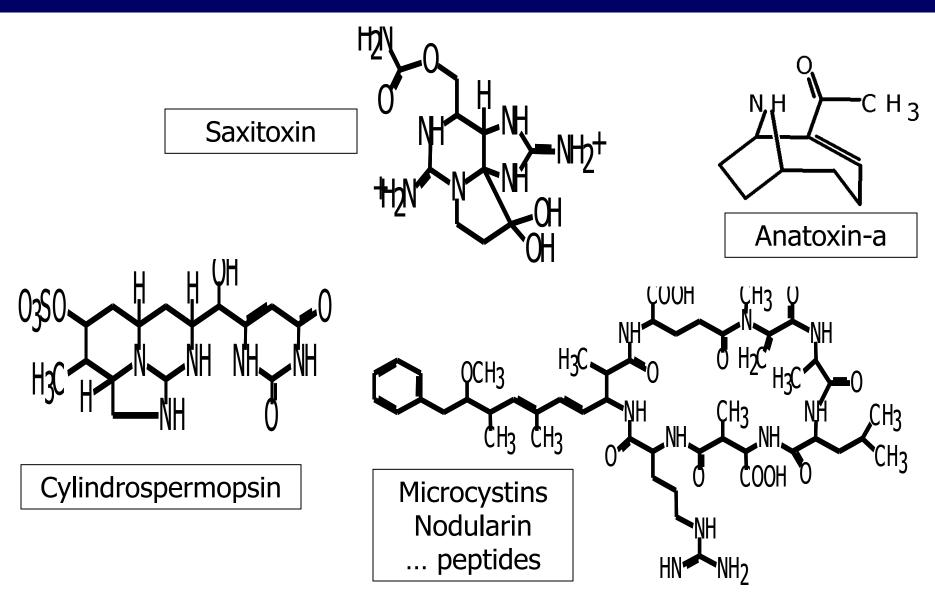


Ecological risk 4: Cyanobacterial **toxins**

- Cyanobacteria evolutionary old and important organisms (atmospheric oxygen)
- G- bacteria (10 mil. Cells / mL)
 - G-: cell walls contain lipopolysaccharides (LPS, similar to E. coli, Salmonella sp...)
- Water blooms
 - several complex problems (see previous slides...)
 - just one of the problems = toxin production



Selected "known" cyanotoxins



Categorization of cyanotoxins

1. According to the chemical structure

- cyclic and linear peptids
- alkaloids
- lipopolysaccharides

2. According to biological activity

mechanisms of toxicity

- hepatotoxicity, neurotoxicity, cytotoxicity, irritating, immunotoxicity, genotoxicity ...

TOXIN	STRUCTURE	STRUCTURE VARIATION	LD50* (µg.kg ⁻¹)	TOXICITY	
Microcystin	cyclic heptapeptide	>60	50-1200	hepatotoxicity, tumor promotion, induction of oxidative stress	
Nodularin	cyclic pentapeptide	7	50-2000	hepatotoxicity, tumor promotion	
Anatoxin	alkaloide	2	200-250	neurotoxicity	
Anatoxin-a(S)	methylphospho- ester N-hydroxy- guanine	1	20	neurotoxicity	
Saxitoxin	carbamat alkaloid	19	10	neurotoxicity	
Cylindrospermopsin	guanidin alkaloid	2	200**	cytotoxicity, target organs: liver and kidney	
Aplysiatoxin		2		dermatotoxicity, tumor promotion	
Lyngbyatoxin	modified cyclic dipeptide	1		dermatotoxicity, tumor promotion	
Lipopolysaccharide				irritate effect	

Cyanobacteria Toxins produced

<u>Anabaena</u> <u>Anatoxins</u>, <u>Microcystins</u>, <u>Saxitoxins</u>, LPS's

Anabaenopsis Microcystins, LPS's

Anacystis LPS's

Aphanizomenon Saxitoxins, Cylindrospermopsins, LPS's

Cylindrospermopsis Cylindrospermopsins, Saxitoxins, LPS's

Hapalosiphon Microcystins, LPS's

*Lyngbia*Aplysiatoxins, Lyngbiatoxin-a, LPS's

Microcystis Microcystins, LPS's

Nodularia Nodularin, LPS's

Nostoc <u>Microcystins</u>, LPS's

Phormidium (Oscillatoria) Anatoxin, LPS's

Planktothrix (Oscillatoria) Anatoxins, Aplysiatoxins, Microcystins, Saxitoxins, LPS's

Schizothrix Aplysiatoxins, LPS's

Trichodesmium yet to be identified

Umezakia <u>Cylindrospermopsin</u>, LPS's

THE COMPARIOSON OF TOXICITY OF THE NATURAL TOXINS

(i.p. injection, acute rat test, LD50 in μg/kg)

Bacteria-cyanobacteria- animals- fungi- plants

$\boldsymbol{\eta}$

tungus	500
fungus 1	100
cyano	10
cyano	20
cyano	43
cyano	50
bacteria	0,00003
bacteria	0,0001
snake	20
plant	500
plant 20	000









Cyanobacterial EKOtoxicity?


- Isolated microcystins many toxicological studies
- HOWEVER: Water blooms are more than microcystins
 - complex mixtures of many compounds (toxins, lipopolysaccharides, non-toxic components...)
 - ? accumulated toxicants (metals, POPs ???)

Many studies:

tested complex water blooms BUT interpreted as "MCs"

Ecotoxicity of <u>WATER BLOOMS</u> to <u>bacterioplankton</u>

- highly relevant question (MCs are evolutionary old ... as well as bacteria)
- only few studies in general low toxicity observed



Ecotoxicity of WATER BLOOMS to algae (phytoplankton)

- Algae = competitors to cyanobacteria
 - limited data
 - weak direct toxicity only at high (nonrelevant) concentrations
 - some studies indicate allelopathy between cyanobacteria & algae (*inhibition of growth, specific effects on dormant stages*)

Ecotoxicity of WATER BLOOMS to zooplankton

- invertebrates **lower sensitivity** than vertebrates
- variable sensitivity of different (even closely related) invertebrate species
- one of the first hypotheses: "MCs are against predators" (not confirmed - several contras…)

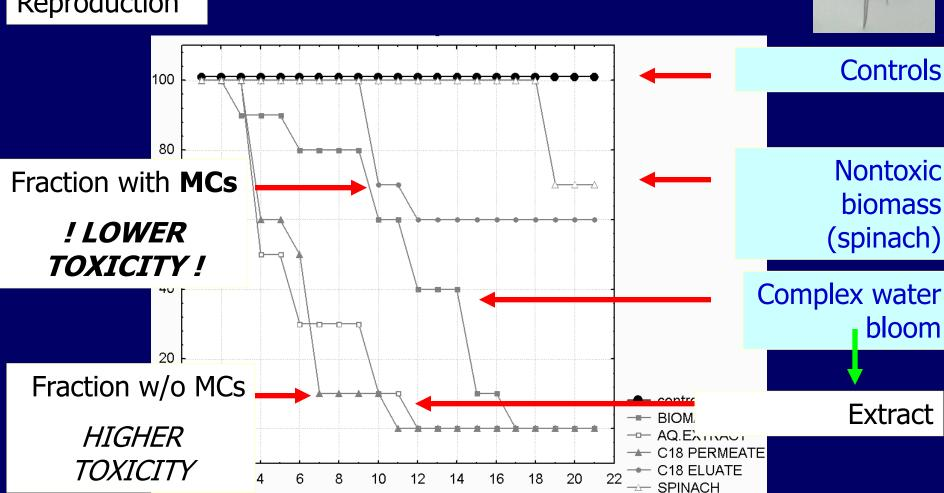
BUT: zooplankton prefers nontoxic strains during feeding (? -> indirect effects on development of toxic blooms ?)



Ecotoxicity of cyanobacteria



Reproduction



time (day)

Ecotoxicity of <u>WATER BLOOMS</u> to fish and amphibians

- Many studies ... toxin accumulations
 - + several effects observed (histhology, biochemistry...)
- ! Indirect effects (pH changes, oxygen content) more important in toxicology!



Ecotoxicity of WATER BLOOMS to birds

- deaths documented (with toxins in bird tissues)
- limited number of controlled experiments
 - low direct toxicity to model birds

! Water blooms stimulate effects of other agents (lead toxicity, immunosupressions)






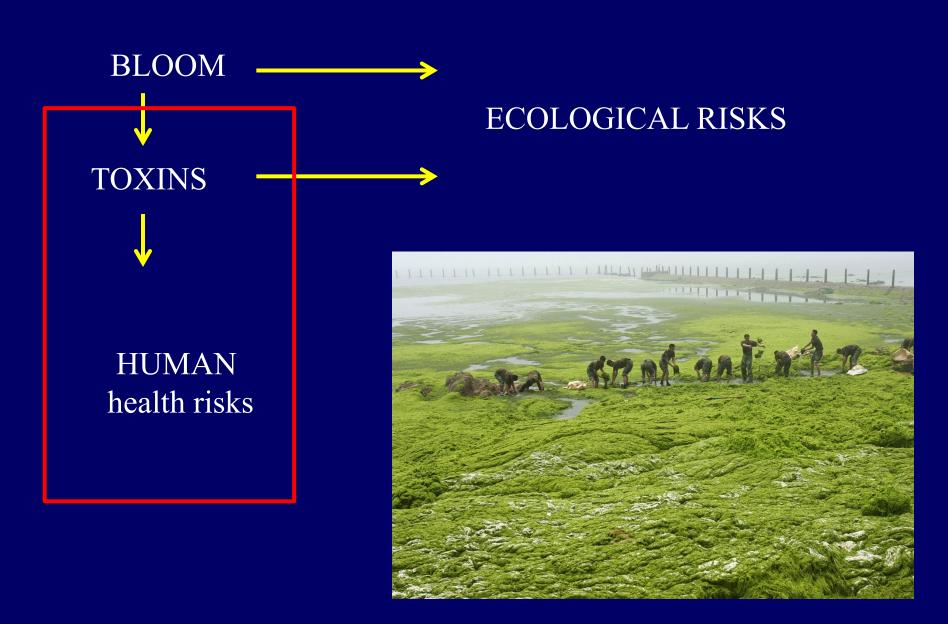
Summary Ecotoxicological risks

- Only MCs studied (... results disputable ...)
- In general: Lower importance of "known" isolated toxins (such as MCs)

! Complex bloom effects are more important!

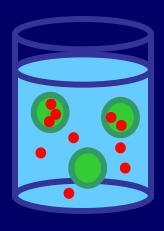


CYANOBACTERIAL BLOOMS: RISKS



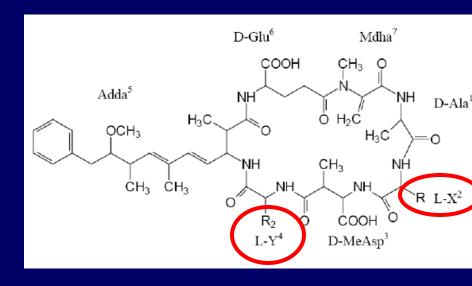
MICROCYSTINS

- The most studied and most important
- Produced and present inside cells:
 - Intracellular:
 - up to 10 mg/g d.w. of biomass
 1% dw -> tons / reservoir
 - Extracellular (dissolved): up to 10 ug/L
- Stable in water column, bioaccumulative (?)



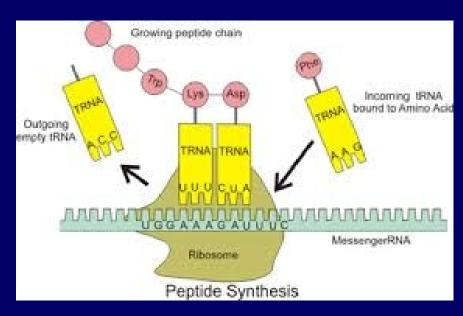
MICROCYSTINS

- Inhibit regulatory protein phosphatases
 - -> tumor promoter
 - -> hepatotoxic



- 70 variants: MC-LR only considered by WHO
 - chronic TDI: 0.04 ug/kg b.w./day
 - drinking water guidline recommendation: 1 ug/L
- Highly toxic to mammals and humans
- Ecotoxicology? Natural function?

Microcystin synthesis





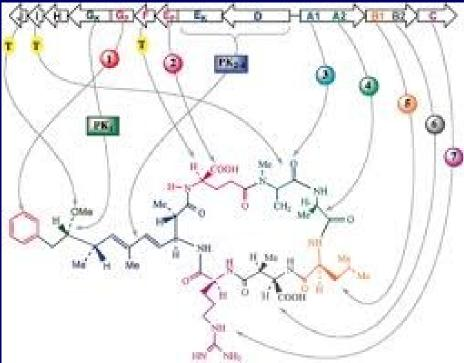
7 genes: 7 enzymes



Enzymatic complex catalyzing binding of aminoacids (!!! Very high ATP demand)

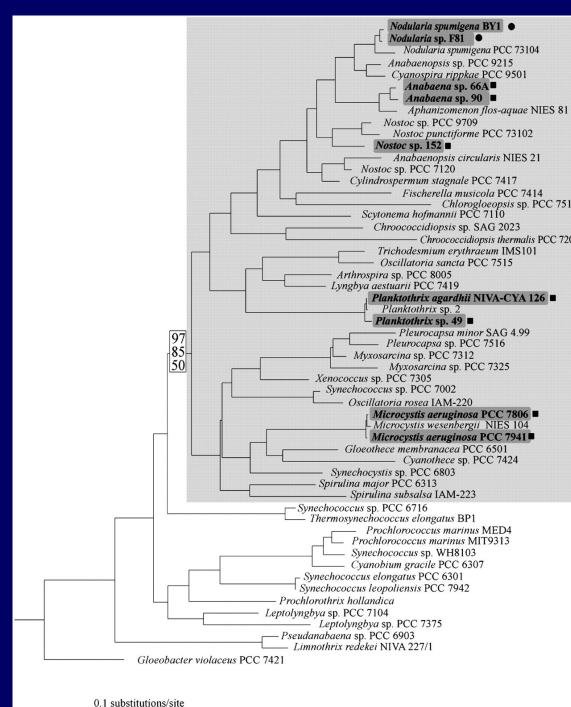


Non-ribozomal polyketide synthetases



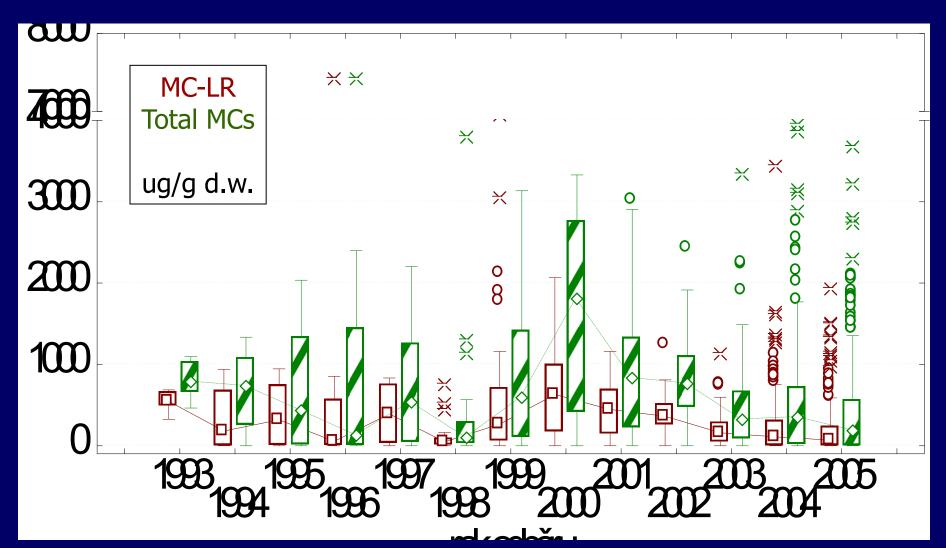
Microcystin synthesis

- Evolution of non-ribozomal polyketide synthetases
- Evolutionary old genes
 - Why remained?



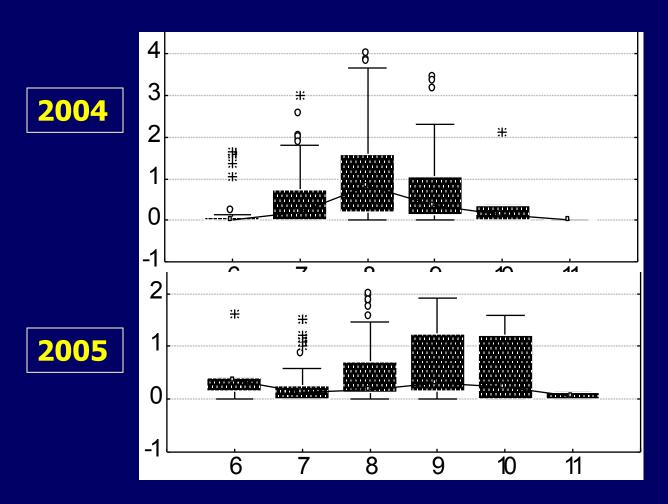
Microcystins in the Czech Rep.

(Water bloom biomass concentrations ... up to several mg/g dry weight)

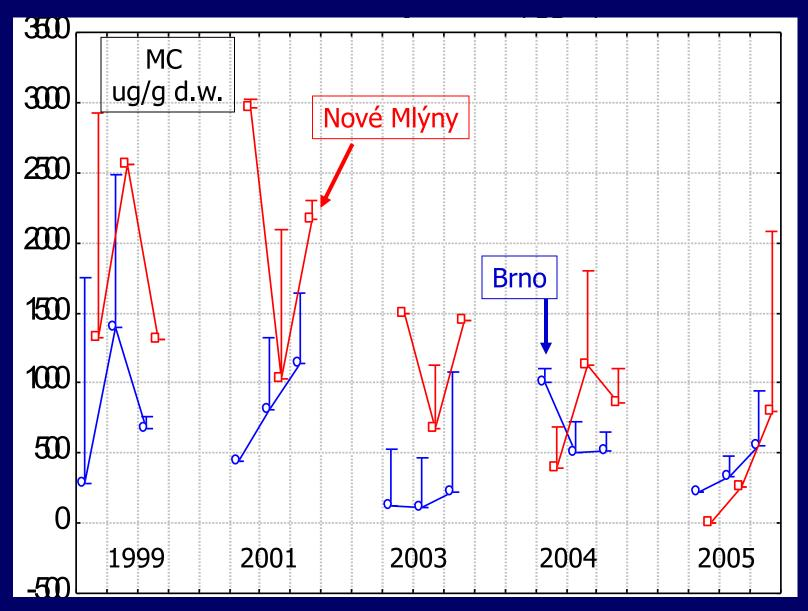


Seasonal variability

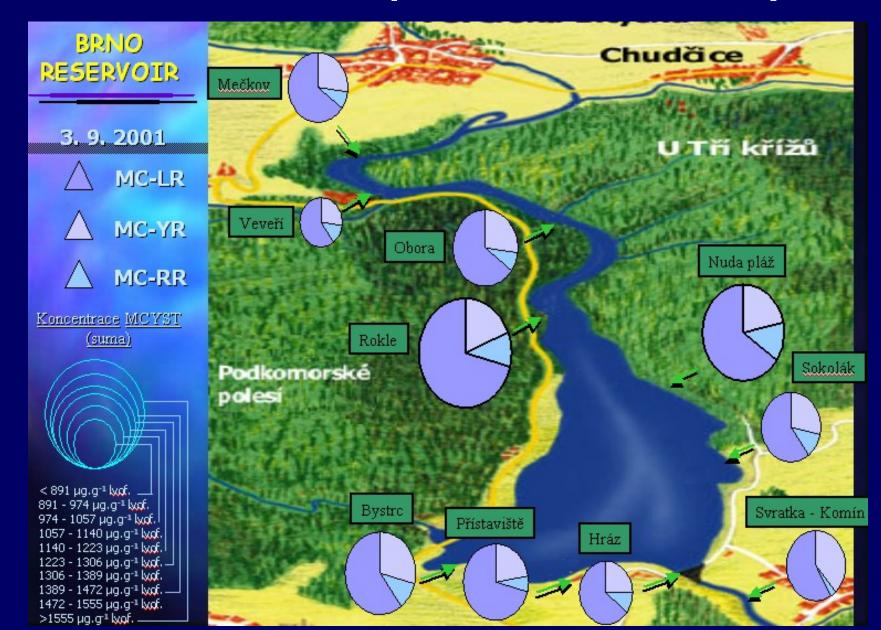
 dissolved microcystins in the C.R. (water concentrations)



Reservoir seasonal data




Reservoir spatial variability




Microcystins

HUMAN HEALTH RISKS

EXPOSURE ROUTES

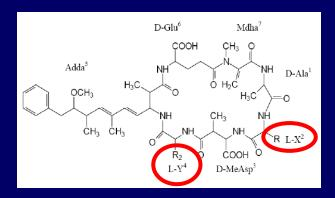


EXPOSURE ROUTES



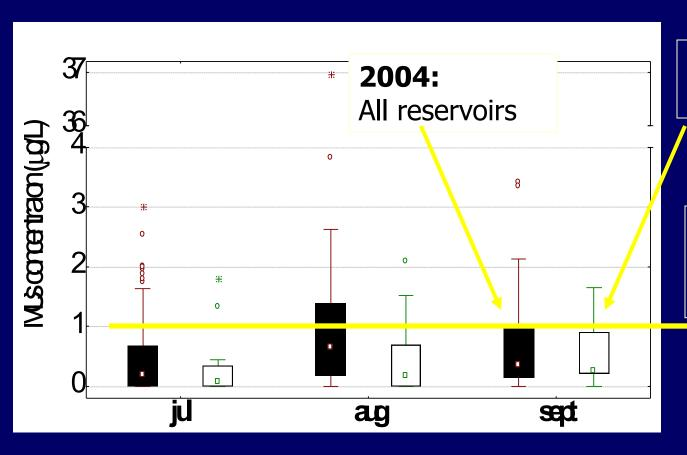
MICROCYSTINS

... brief reminder ...



- 70 structural variants:
 - MC-LR only (about 30-50% of MCs) considered by WHO
- Human chronic TDI: 0.04 ug/kg b.w. daily
 - drinking water guideline recommendation: 1 ug/L (usually accepted in national laws worldwide, incl. Czech Rep.)
- High toxicity safety risks: manipulation regulated
 United Nations Bacteriological and Toxin Weapons Convention
 Czech Rep. Law no. 281/2002 Sb. and 474/2002 Sb.

MCs in drinking water reservoirs



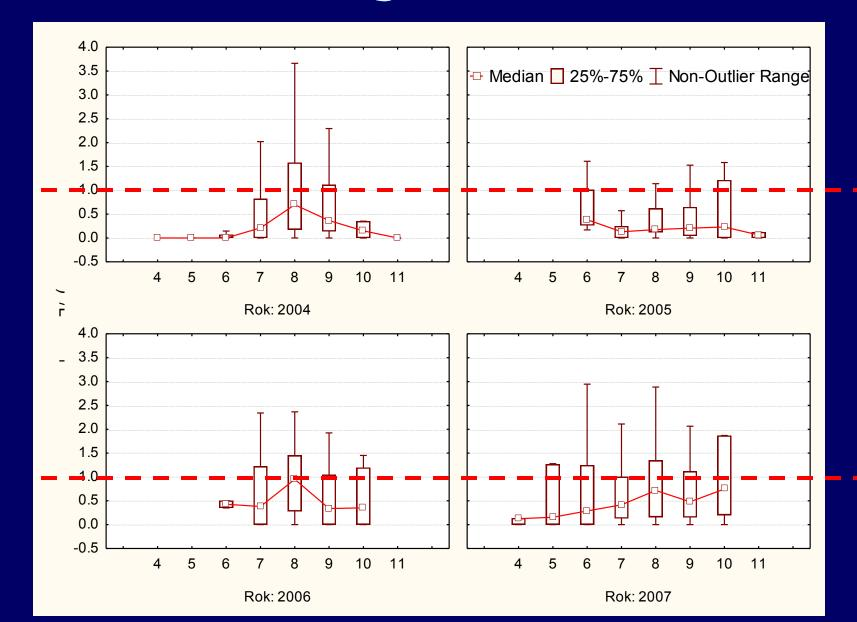
2004: 27 DW reservoirs

WHO recom. for tap waters 1 ug/L

Tap waters up to 8 ug/L (1999)

Bláha & Maršálek (2003) Arch Hydrobiol

MCs in drinking water reservoirs



"TOP" MCs in waters (Czech Rep. 2004-7)

Lokalita	Datum odběru	MC [ug/L]	
Velké Žernoseky (pískovna)	1.8.2004	37.0	
Nechranice	31.7.2004	19.0	
Dubice, Česká Lípa	8.9.2004	15.1	
Prostřední, Lednice	6.9.2005	18.7	
Lučina	19.7.2005	17.3	
České údolí VN	8.8.2005	9.3	
Plumlov	15.8.2006	24.8	
Dalešice	14.7.2006	16.3	
Hracholusky	21.8.2006	16.3	
Nechranice	26.7.2007	29.8	
Skalka	22.8.2007	19.9	
Novoveský	2.10.2007	16.3	

Risks of MCs in drinking water supplies

2 8					
concentration o dissolved MC	20% daily intake from sources of drink.w.		100% daily intake from sources of drink.w.		
ratio ed	child (25kg)	adult (70kg)	child (25kg)	adult (70kg)	
MC MC	dose MC(µg.kg = 1 live wt. day = 1) HI	dose MC(µg.kg = 1 live wt. day = 1) HI	dose MC(µg.kg = 1 live wt. day = 1) HI	dose MC(µg.kg = *live wt. day =*) HI	
median	0.0015	0.0005	0.0075	0.0027	
0.205 μg/L	0.038	0.014	0.189	0.067	
extreme	0.1272	0.0454	0.6359	0.2271	
17.27 ug/l	3.180	1.136	15.898	5.678	

- SIGNIFICANT HEALTH RISKS EXIST!
- To minimize risk
 - Addopt appropriate technologies and treatments
 - Establish routine monitoring of MCs during the season

Accumulation of MCs in fish



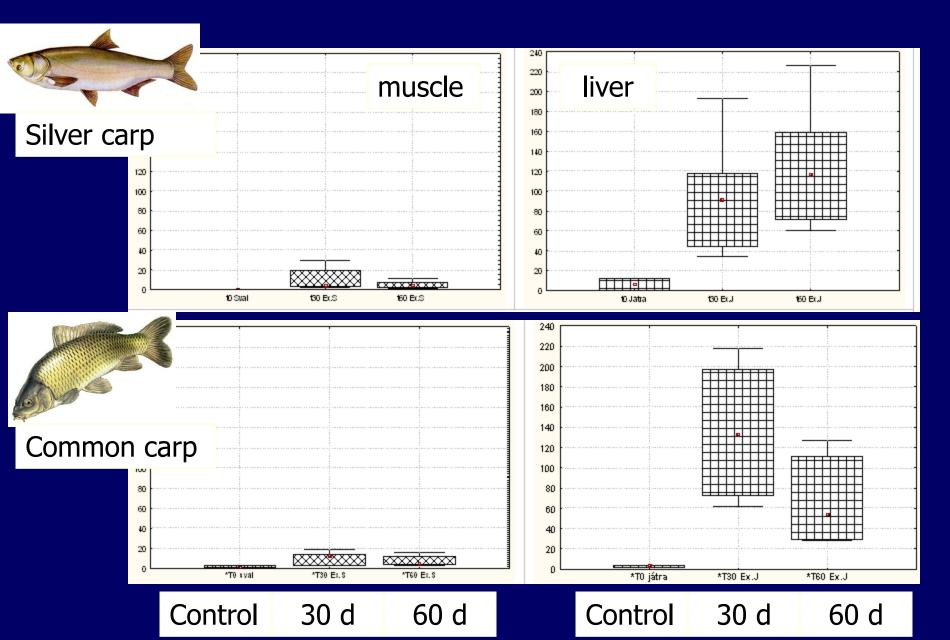
Silver carp



Common carp

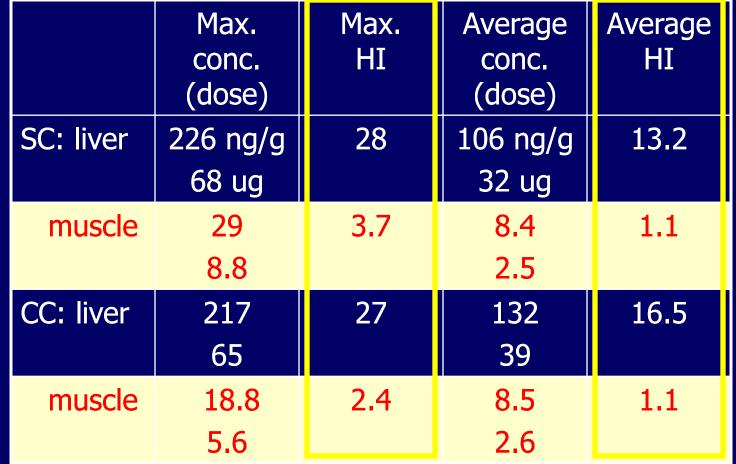


Accumulation of MCs in fish



Risk of MCs in edible fish







100% of food from the contaminated source avg. person: 60kg, food - 300g

TDI: 0.04 ug/kg/day

MCs in fish [ng/g f.w.] (Czech Republic reservoirs, 2008)

	Li	Muscle	
	Average	Maximum	
Pike perch	15.6	22.7	0
Amur	2.02	6.1	0
Carp	0.57	1.8	0
Catfish	0	0	0
Silver salmon	4.14	9.5	0

Exposure to MCs from fish
 Less (if any) significant health risks

RECREATIONAL EXPOSURE


Contact dermatitis

non-specific (!!!!)
responsible agents
(? MCs, LPS?)



Toxins enter the body

(MCs risk assessment possible)



Risks of MCs: recreational exposure (US EPA R.A.methodology)

7 days per year (chronic exposure)			1 day acute exposure				
Guidanc	dance level 2 Guidance lev		e level 3	Guidance level 2		Guidance level 3	
100 000 cells/mL		2 000 000 cells/ml		100 000 cells/mL		2 000 000 cells/ml	
child	adult	child	adult	child	adult	child	adult
(25kg/80ml.h ⁻¹)	(70kg/50ml.h ⁻¹)	(25kg/80ml.h ⁻¹)	(70kg/50ml.h ⁻¹)	(25kg/80ml.h ⁻¹)	(70kg/50ml.h ⁻¹)	(25kg/80ml.h ⁻¹)	(70kg/50ml.h ⁻¹)
MC dose (µg.kg ⁻¹bw. day ⁻¹)	MC dose (да.kg =1bw.day=1)	MC dose (μg.kg = 1bw.day = 1)	MC dose (µg.kg = 1bw.day = 1)	MC dose (µg.kg =1bw.day=1)	MC dose (µg.kg =1bw.day=1)	MC dose (µg.kg =1 bw.day =1)	MC dose (¿g.kg -1bw.day-1)
HI	HI	н	н	HI	HI	н	ні
0.00019	0.00004	0.00389	0.00087	0.01013	0.00226	0.20268	0.04524
0.005	0.001	0.097	0.022	0.253	0.057	5.067	1.1310
0.00220	0.00049	0.04406	0.00984	0.11488	0.02564	2.29757	0.51285
0.055	0.012	1.102	0.246	2.872	0.641	57.439	12.823
	Guidanc 100 000 child (25kg/80ml.h ⁻¹) MC dose (µg.kg -1bw.day -1) HI 0.00019 0.005	Guidance level 2 100 000 cells/mL child adult (25kg/80ml.h-1) (70kg/50ml.h-1) MC dose (µg.kg -1bw.day -1) HI 0.00019 0.00004 0.00220 0.00049	Guidance level 2 Guidance 100 000 cells/mL 2 000 000 child adult (25kg/80ml.h-1) (70kg/50ml.h-1) (25kg/80ml.h-1) MC dose (µg.kg MC dose (µg.kg -1bw.day -1) HI HI HI 0.00019 0.00004 0.00389 0.005 0.001 0.097	Guidance level 2 100 000 cells/mL 2 000 000 cells/ml 2 dult (25kg/80ml.h-1) Child (25kg/80ml.h-1) MC dose (µg.kg -1bw.day -1) HI 0.00019 0.00004 0.00020 0.00049 Guidance level 3 2 000 000 cells/ml adult (70kg/50ml.h-1)	Guidance level 2 Guidance level 3 Guidance level 4 Guidance level 3 Guidance level 4 Guidan	Guidance level 2 100 000 cells/mL 2 000 000 cells/ml 100 000 cells/mL 2 000 000 cells/ml 100 000 cells/mL 2 000 000 cells/ml 100 000 cells/mL 2 dult (70kg/50ml.h ⁻¹) (70kg/50ml.h ⁻¹) (70kg/50ml.h ⁻¹) MC dose (µg,kg MC dose (µg,kg MC dose (µg,kg 1bw. day 1) 1bw. day 1) HI HI HI HI 0.00019 0.00004 0.00389 0.00087 0.01013 0.00226 0.00220 0.00049 0.00406 0.00984 0.11488 0.02564	Guidance level 2 100 000 cells/mL 2 000 000 cells/ml 100 000 cells/mL 2 000 000 cells/ml 100 000 cells/mL 2 000 000 child (25kg/80ml.h-1) (70kg/50ml.h-1) (70kg/50ml.h-1) (25kg/80ml.h-1) (70kg/50ml.h-1) (70kg/soml.h-1) (70kg/soml.h-1) (70kg/soml.h-1) (70kg/soml.h

- Recreation exposure
 - -> significant risks of MCs

Lipopolysaccharides?

Pyrogenicity of LPS

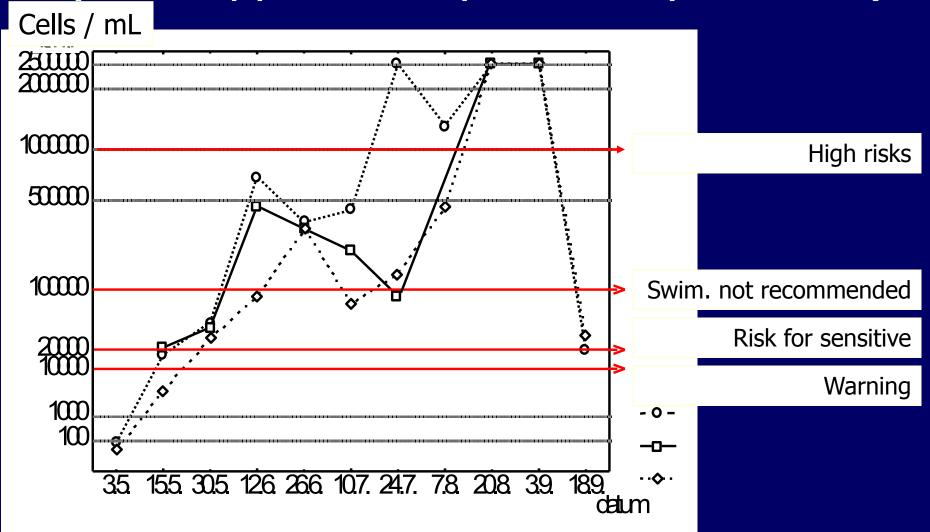
significant in water blooms

(less in lab cultures)

Endotoxin activity (EU mg⁻¹ d.w.) (EU mg⁻¹ LPS) Sample Green alga P. subcapitata 0 0 Cvanobacterial culture 301 P. agardhii 35 456 A. flos-aquae 426 38 399 M. aeruginosa 257 36 809 T. variabilis 2 5 1 8 270 848 Water bloom Planktothrix sp. 61 46 959 918 118 7 895 Aphanizomenon sp. M. aeruginosa 799 199 895 989 449 576 Microcystis sp. 48 699 277 Anabaena sp. Heterotrophic bacteria E. coli 14 692 1 347 959 1 702 K. intermedia 239 770 P. putida 11 392 1 294 592 P. fluorescens 55 6 669

Bernardová et al. 2008 J Appl Toxicol

Toxic cyanobacteria in recreational reservoirs (WHO approach - "preliminary caution")

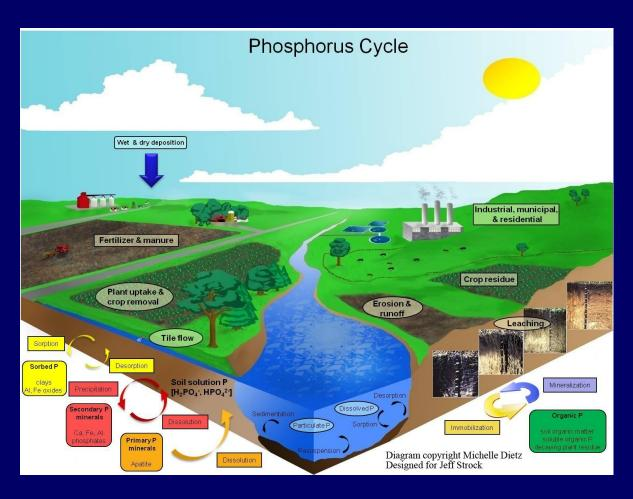


Summary MCs and the health risks

- MCs present in 80-90% of reservoirs
- High MCs concentrations
- All exposure routes pose significant health risks under certain scenarios
 - ! Recreation, Drinking water

(MCs accumulated in fish - less important)

How to "manage" toxic blooms



Successful solution:

Always reservoir-specific

Combinations
of methods
of PREVENTION
+ REMEDIATION

How to manage toxic blooms?

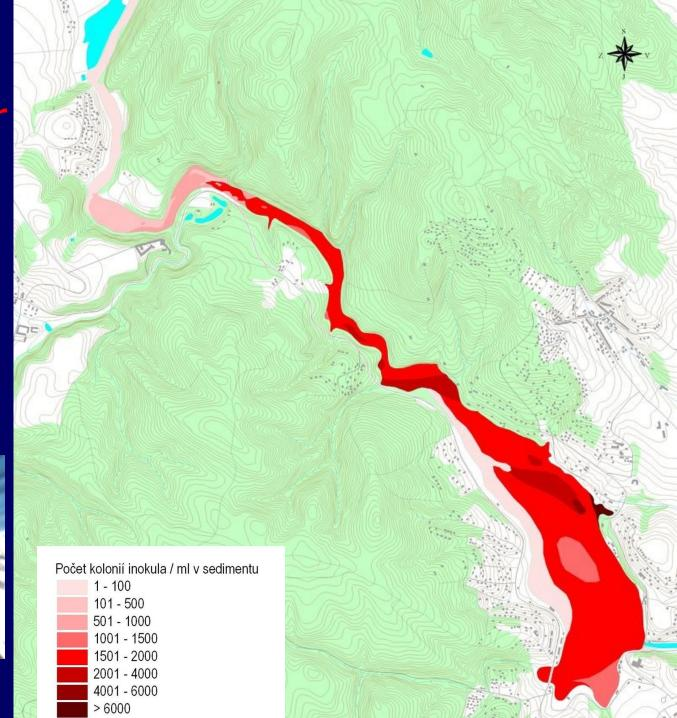
```
Limit nutrient sources (upstream)
                           in the reservoir
```

- Cyanocides (chemical, natural e.g. Humic acids)
- Flocculants Al(OH)₃
- Biological control (... planktophagous fish)
- Others (mechanical removal, ultrasonic ...)

ExampleBrno reservoir

sources of
cyanobacteria
(colonies
in sediment)

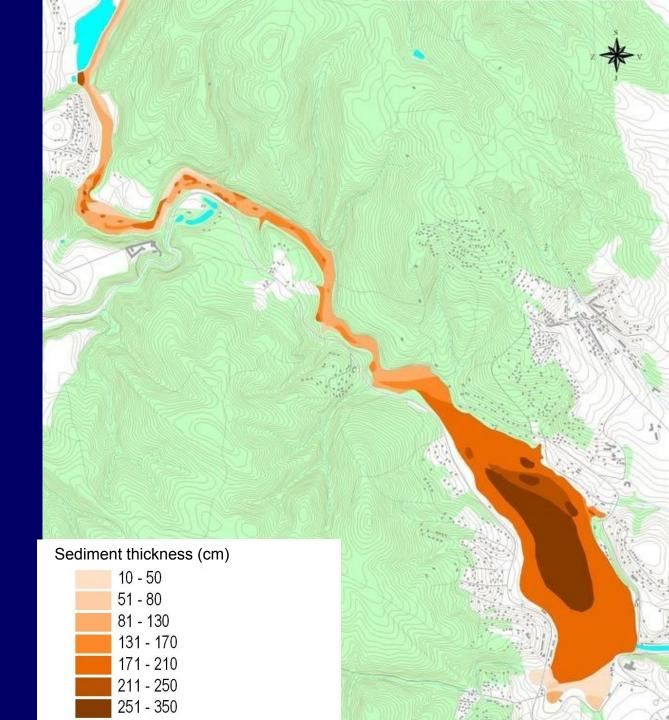




Sources of nutrients

... in the reservoir

(sediments up to 3 m thickness)



Sources of nutrients

... upstream

- several small towns & villages (no WWTPs)



REMOVAL OF Phosphorus from river basin

Lower contamination (P-free)



Bulding+ improvementsof WWTPs

Revitalizations (wetlands)





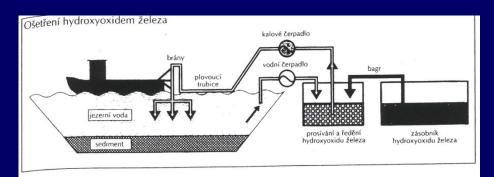
Phosphorus immobilization "within" the lake

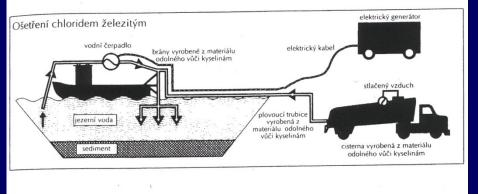
Draining the lake:Surface chemistry at sediments





Flocculation of P in the river or lake



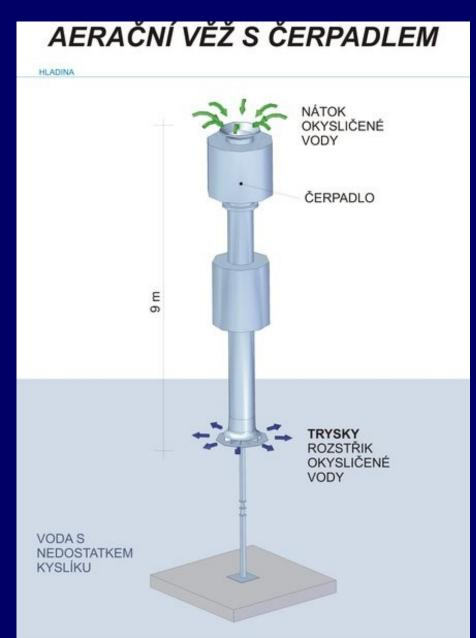


Aeration towers

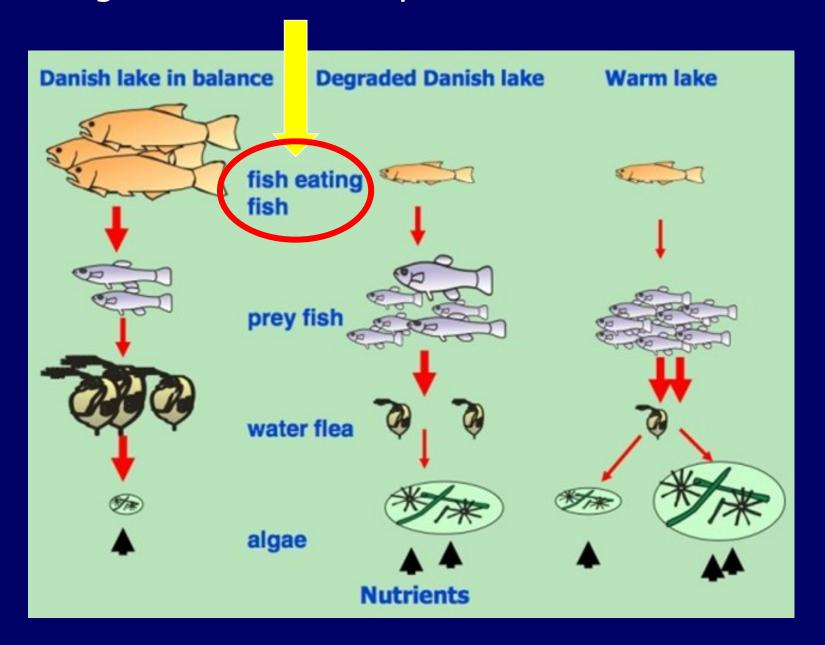
Mechanical mixing, deep water oxidation



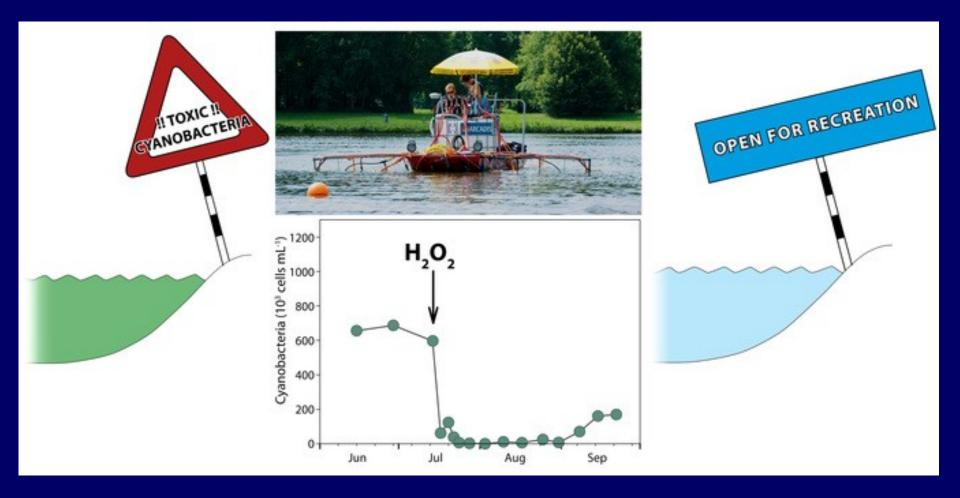




Biological control: manipulation of food chains



Cyanocide application



POSSIBLE DRAWBACKS: accidental release of toxins from dead cells → drinking water!

Mechanical collection of water blooms





CONCLUSIONS

 Eutrophication causes complex risks with complicated management

1) Ecological risks

- Loss of diversity ... followed by losses of functioning
- Secondary changes in the environment
 - hydrochemistry (pH, O₂)
 - loss on natural habitats (makrophytes...)
 - new conditions (associated bacteria patogenic ?)
- Susceptibility to catastrophes
- Direct ecotoxicity of individual (known) cyanotoxins seems to be less important

CONCLUSIONS

2) HEALTH RISKS OF CYANOTOXINS

- **Lower importance** known toxins (MC) in food chains (fish)
- MC in drinking water higher costs needed for management and control
- Important risk recreation!

- New and less explored risks
 - new toxins (and their mixtures) LPS, CYN ...
 - water blooms as "sorbents" of other toxins (metals, POPs)