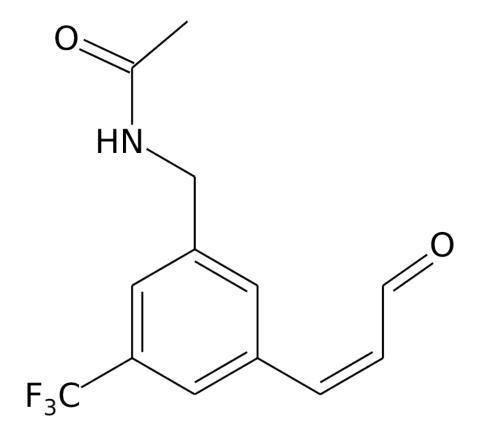
C8953 NMR structural analysis - seminar Vector model of NMR experiments + ¹³C APT

Martin Novák

323460@mail.muni.cz

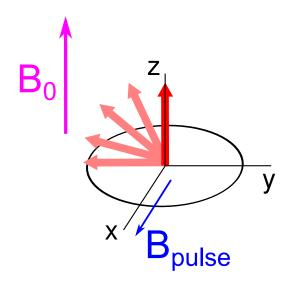
March 16, 2016

Sketch the estimate of ¹³C spectrum of attached hypothetical molecule.



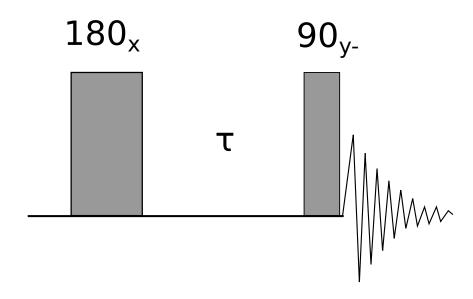
Analysis of simple pulse sequences using vector model

- simple model based on rotation of the vector of bulk magnetization in the plane perpendicular to the vector of magnetic field, direction is determined by the "right-hand rule"
- NMR signal is detectable only as coherent magnetization oscillating in xy plane
- the free precession ω (due to the B₀) of magnetization vector is eliminated by introducing rotating frame $\omega_0 \Rightarrow$ magnetic field of excitation pulses (B₁) is motionless and the individual resonance frequencies differs in so called offset $\Omega_i = \omega_i \omega_0$
- applicability of vector model is rather limited to simple single-quantum experiments without transfer of polarisation



T_1 relaxation

Apply following sequence (inversion recovery) to isolated spin characterized by **a**) $T_1 = \tau/2$ and **b**) $T_1 = 5\tau$. Draw semi-quantitatively resulting spectrum.



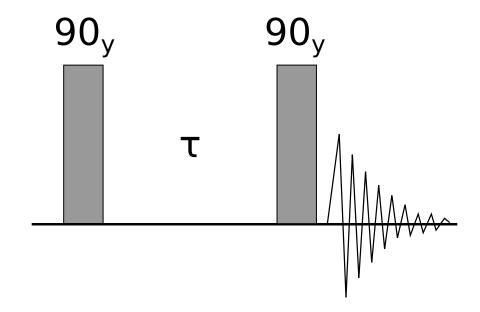
1-1 sequence

Draw the evolution of macroscopic magnetization through the sequence:

90(y) -
$$\tau$$
 - 90(y) - aq

Consider the evolution of an isolated spin due to the chemical shift.

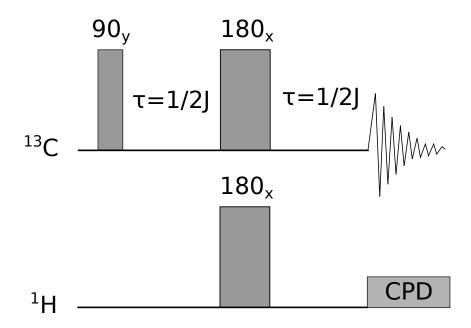
- 1. How does the result differ for the following offsets: $\Omega \tau = 0, \pi/2, \pi$.
- 2. Draw lineshapes of resulting signal assuming the a) y+ b) x+ corresponds to zero phase of receiver.



Heteronuclear spin echo

By using vector diagrams determine the result of attached pulse sequence.

- 1. First **ignore 180 pulse** in hydrogen channel. Explain the role of CPD block.
- 2. Lets consider **the complete sequence** and isolated spin systems **a)** ¹³C-¹H and **b)** ¹³C-¹H₂.



APT - Attached Proton Test

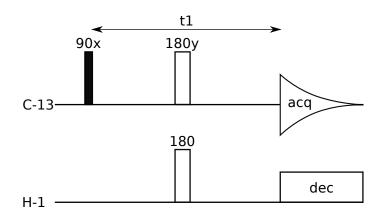
based on heteronuclear spin echo

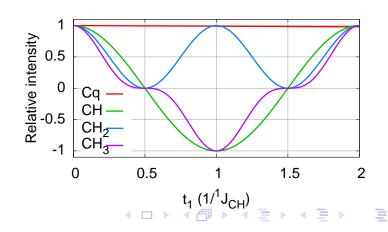
$$t_1 = 1/^1 J_{CH}$$

¹³C signals are differentiated according to the number of directly bound ¹H

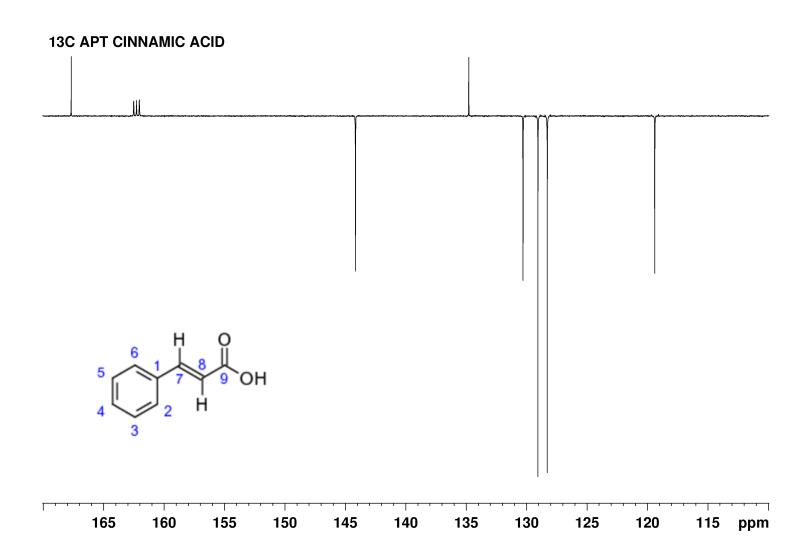
- ▶ Cq, CH₂ positive
- ► CH, CH₃ negative

Evolution of signal governed by the value of $^1J_{CH} \implies$ reflected by the intensity of APT signal

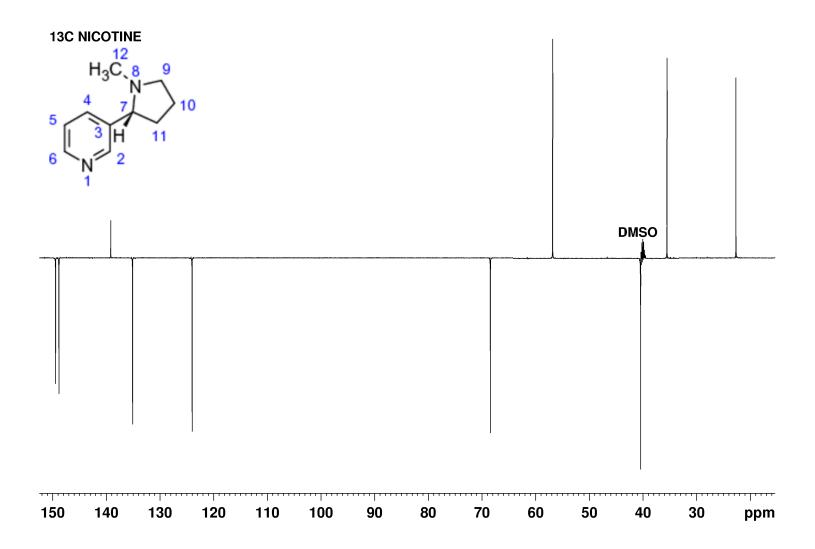




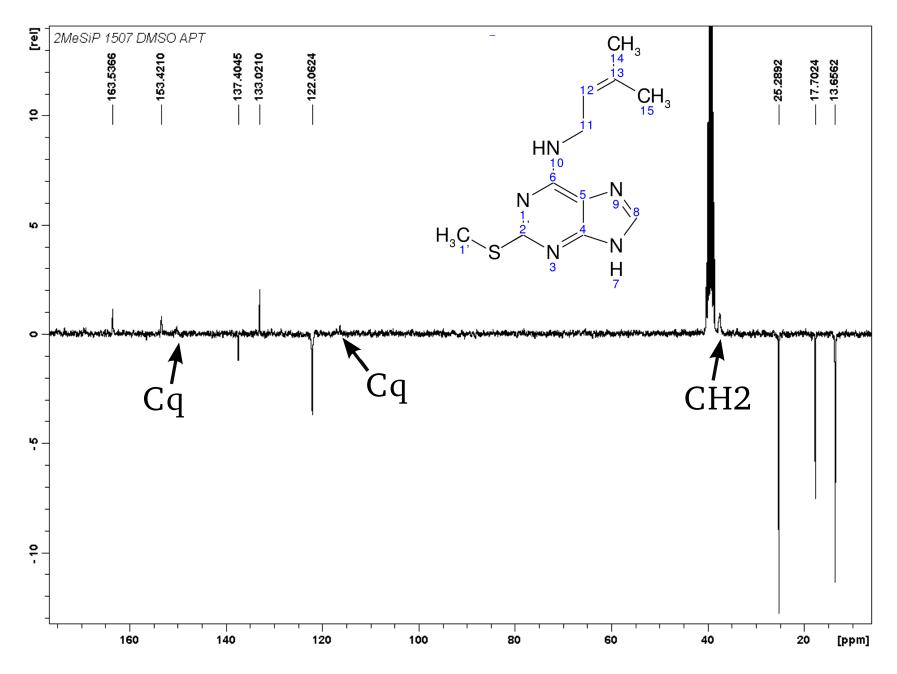
¹³C APT Cinnamic acid



¹³C APT of Nicotine



¹³C APT 4



Next topic

2D spectroscopy