

Work-flow optimalization


Ergonomics and applied anthropology











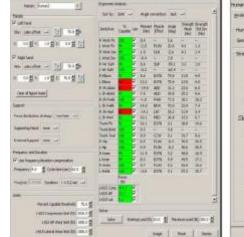


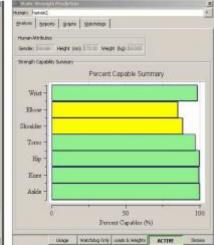











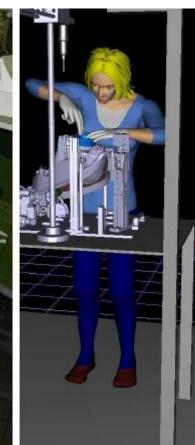




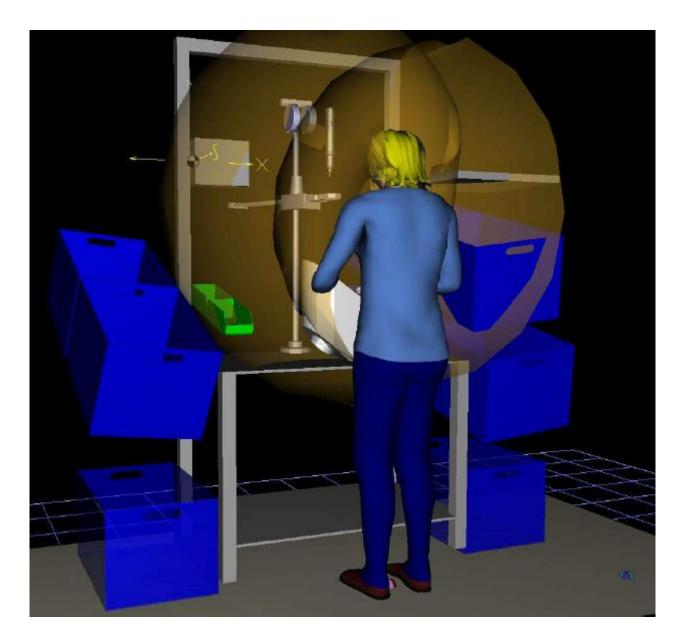
		Ergonomic A	soalyster -							x
Image: Second and the second		Sot by:	Joint -	1	Angle co	nentin	lack	-		-
2 4.2 3.3 FUN 25.5 3.9 3.2 4 4.0 4.0 7 5.3 FUN 74.6 3.5 1.1 4 4.0 4.0 7 6.3 FUN 74.6 3.5 1.1 4 4.0 4.0 7 6.3 FUN 74.6 3.5 1.1 4 4.0 4.0 7 6.3 - 4.8 - - 1 4.00 4.0 7 7.0 5.3 - 8.8 - - 1 4.00 4.0 7 7.0 1.8 7.0 7.0 1.1 7.0 1.1 2 4.00 4.0 7 7.1 7.00 1.5 1.6 1.2 2 4.0 5.0 1.0 7.7 7.0 1.0 1.2 4.3 1.3 1.404/R 7 7.3 7.0 1.0 1.0 1.4 1.4 1.3 1.404/R 7 7.8 1.01 1.2 4.3		Joind/Wals	% Casable	Use	Moment (74n)	Phasele Effect	Angle Colegy	Strength Mean (Net)	Strength Std Dev (Mp)	
A Mod De 00 7 6.3 - 4.4 - - L Mod De 00 7 6.3 - 8.8 - - L Mod De 00 7 6.3 - 8.8 - - L West De 00 7 6.3 - 8.8 - - L West De 00 7 6.3 - 8.8 - - - L West De 00 7 7.1 L.00 100.5 17.8 4.4 L West De 7 2.0 COUN 00.5 17.8 4.5 L West De 7 2.0 COUN 00.5 17.8 4.6 L West De 7 2.0 COUN 0.5 17.8 4.6 L West De 7 2.0 COUN 0.2 1.2 4.7 L West De			1	9				3.9	3.2	
1 1	E a and E			P						
Image: State State Image: State										
L W Suff V 0.3 0.4 1.2 2 1.2 1.2 1.1 1.00 0.5 17.5 4.4 2 1.2 1.2 1.00 0.7 7.1 1.00 0.55 17.5 4.4 2 0.00 0.01 0.7 2.0 0.010 0.59 3.3 3.0 R.S. MOAE 0.7 2.0 0.010 0.59 3.5 3.0 17.7 6.7 L Sh Road 0.7 2.0 0.010 0.51 17.2 6.7 L Sh Road 0.7 2.0 2.00 0.50 19.2 7.6 L Sh Road 0.7 7.5 4.00 0.8 19.3 6.5 L Sh How 0.7 7.0 0.0 0.12.1 4.5 L Sh How 0.7 7.0 0.0 0.12.1 4.5 L Sh How 0.7 7.0 0.0 0.12.1 4.5 L Sh How 10.0 7.2	and the second							3.6		
2 432 1 COV 100 7 3.1 FUW 50.5 17.3 4.4 LObov 10 7 7.1 FUW 60.5 17.3 4.4 LObov 10 7 7.1 FUW 60.5 17.3 4.4 LObov 10 7 7.2 A.7 85.9 9.3 3.4 LObov 10 7 7.2 2.4 ACO 15.6 17.2 8.7 LObov 10 7 5.5 ACO 15.8 17.2 8.7 LObov 10 7 7.7 NCO 0.8 12.2 4.5 LObov 10 7 7.7 NCO 0.8 12.4 4.5 Tawk/Ret 10 7 7.4 8.5 5.4 1.1 1.4 Tawk/Ret 10 7 2.0 10.0 2.8 7.2 7.2 7.3 Lobov 2.0 10.0 2.0 10.0 2.0 7.2 7.2 7.3 7.3				2						
Loom	d 2 - 42 d 24	R Elbow	100	₹.						
L.3h RbAd X Y 5.5 400 15.6 19.2 7.3 K.3h Fredk X Y 5.3 400 15.6 19.2 7.3 K.3h Fredk X Y 5.9 80.4 0.3 19.3 8.3 Best freet X Y 5.9 80.4 8.4 1.5 8.2 L.Sh Herel X Y 7.6 D.5.1 12.4 4.7 L.Sh Herel X Y 7.6 D.511 5.2 4.5 Travel Rife XY Y 7.6 D.511 5.2 4.12 Travel Rife XY Y 7.6 D.511 5.2 5.4 11.1 Travel Rife XY Y 2.0 H.01 0.4 7.2 2.1 Travel Rife XY Y 2.0 H.01 0.4 7.2 2.3 Line Rife XY Y 2.0 H.01 0.4 7.2 1.3			1							
Pointed P C.0 Pe0 0.2 19.5 6.5 Lishived P D <td></td>										
bio feet				ě.						
by Setter			14	P						
Trust //L D P P D D/H E.4 12.4 Trust Brief BDL P 7.8 BDH 5.8 52.4 13.1 Trust Brief BDL P 7.8 BDH 5.8 52.4 13.1 Trust Brief BDL P 7.8 BDH 15.0 22.0 7.3 R Her BDL P 2.8 RUM 0.4 72.2 24.3 LHE DP P 2.8 RUM 0.4 72.2 24.3 LHE DP P 2.8 RUM 0.2 72.2 74.3 LHE DP P RUM 0.4 72.2 74.3 LHE DP P RUM 0.4 72.2 74.3 LHE DP P RUM 0.4 72.2 74.3 LHE RUM RUM RUM RUM 74.4 RUM 74.4 RUM 74.4<	100000000000000000000000000000000000000	R Shifted	1	P						
Truck Berd ST F7.8 Start F3.4 St.4 St.1 Truck Tree ND P S.0 NH ED.0 22.8 7.4 Truck Tree ND P S.0 NH ED.0 22.8 7.4 Truck Tree ND P S.0 NH ED.0 22.8 7.4 Truck Tree ND P S.0 NH ED.0 22.7 74.3 Truck Tree ND P S.0 NH ED.0 22.7 74.3 Stepensor P S.0 NH ED.0 S.0 S.0 NH ED.0 S.0 NH ED.0 S.0 <	svo test			2						
Number Numer Numer Numer <td>1</td> <td></td> <td>N</td> <td>P</td> <td></td> <td></td> <td></td> <td></td> <td></td> <td></td>	1		N	P						
R reg IP I.0 FL80 O.4 T/2 2.4.3 L reg D	-			2						
	21			č.						
		1 min	100	č.	1.0			122.2		
			Y I			TEST.	1	1	and the	Press.
	internet and the		4						111	
			>		1	5				ALL A
	Par			-						

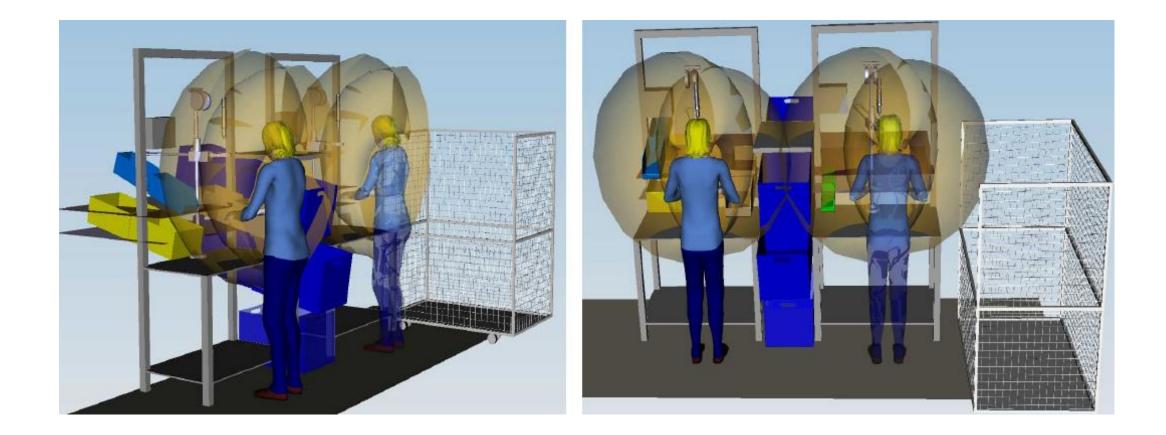
1000 III

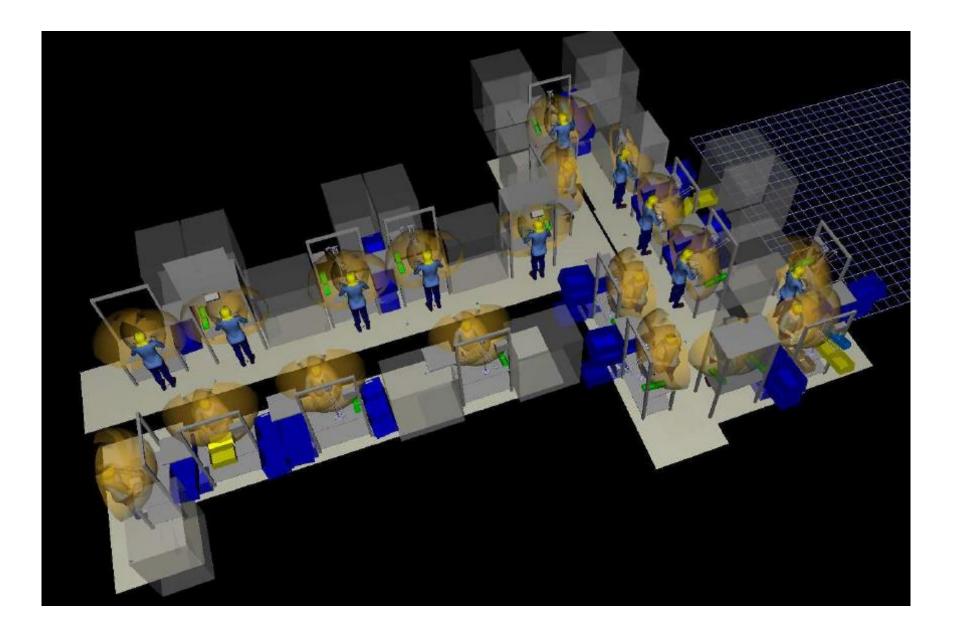
Here Farces-₽ Lefthand Ste: Inget 0.0 F Righthand Ste: ingert 和 0.0章 Clear all figu Support .-Force dstribute Separang Her Extend Suppo Frequency and i 🖓 Use heque Finguescy: 14 Peginn LINKS-



- Human Cantral	×
Human human	1
Behaviors Ma	nipulation
	Â
Adjust Shoulder - right	
Elevate(deg)	100.3
Ant/Post(deg)	42.8
Rotation(deg)	3.0
Start	
Behavior Summary Dis	0.00
	102
	180
- Anthropometric Scaling	100
	100
Astropolic Sulliv	Wright
Harten huren Sakure	Weight
Hanon Naron Sature 155.0 on ad	
A bir construction Haron haron 155.0 cm	Weight 53.0 bg
Automotive Francisco Francisco Harron Turen 1950 (m	Weight 53.0 bg
Actimicanistic Status Hanni haran 1950 (n	Weight 53.0 kg
Seture Seture 155.0 on et Jour Seture Costaneer Seture Post	Weight 53.0 kg
Antimeterset a state Hannen hunnen 1950 (2) and Inout Detabase: Stature (* Ouston (* Ragreenfran Wegit	Weight 53.0 kg
Autoritation for the former Human human 195.0 (chr	Weight 53.0 kg
Autoria haven Haron haven 155.0 (m	Weight 53.0 kg
Address Status Human husan 155.0 (m	Weight 53.0 kg
Address of the form Human human 155.0 (on well 155.0 (on well 155.	Weight 530 kg
Address Status Human husan 155.0 (m	Weight 53.0 kg
Address of the form Human human 155.0 (on well 155.0 (on well 155.	Weight 530 kg









🢯 Rapid Upper Limb Assessment (RULA)	x	😼 Ovako Working Posture Analysis	×
Iask Entry Reports Analysis Summa		Human: human Analysis <u>R</u> eports	4
Job Title:	Job Number:	OWAS Posture Evaluation	
Comments:	Date		
Body Group A Posture Rating Upper arm: 3 Lower arm: 3 Wrist: 2 Wrist Twist: 1	Body Group B Posture Rating Neck: 5 Trunk: 5	0 1 2 (Owas Code: 4211) Warning! This work posture will cause harmful levels of stress on the muscu Corrective measures must be taken as soon as possible. Note that only downward force components are considered in the analysis Vatchdog	20-
Total: 4	Total: 8	Usage Watchdog Only Loads & Weights	Activate Dismiss
Muscle Use: Normal, no extreme use Force/Load; < 2 kg intermittent load	Veight even		
	ite Analysis		
	Usage Dismiss		

