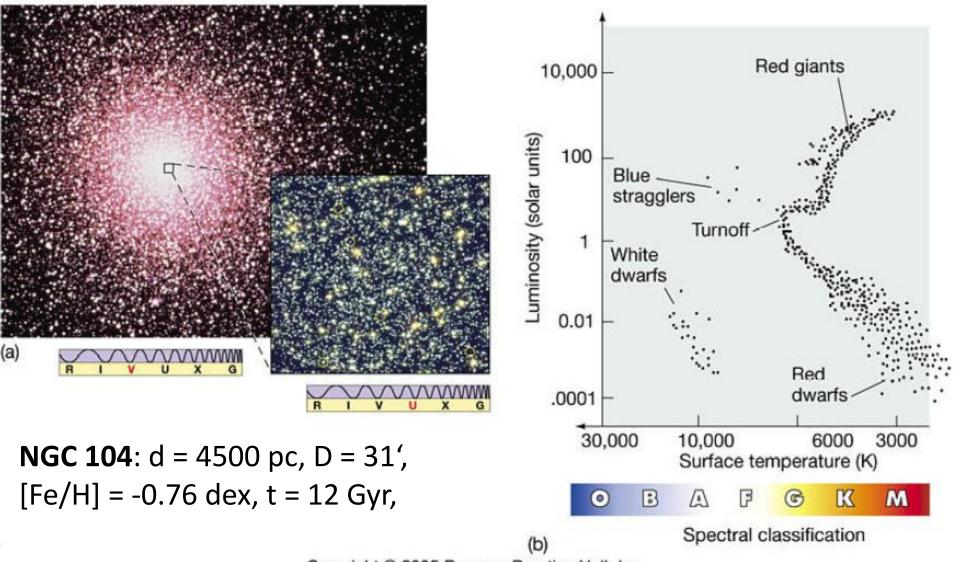
#### A classic Galactic Globular cluster



Copyright © 2005 Pearson Prentice Hall, Inc.

# Introduction

- What we are dealing with?
  - Faint and normally red stars
  - Very crowded fields
  - Especially the cores are very hard to resolve
  - Large telescopes are needed for the core regions
  - Good spatial resolution is needed
- Excellent overview article about GCLs: https://ui.adsabs.harvard.edu/abs/2020arXiv200304093B/abstract
- A Galactic Globular Clusters Database http://gclusters.altervista.org/

# How many GCLs are there?

Harris GCL catalog (1996, AJ, 112, 1487) provides
157 objects:

http://physwww.mcmaster.ca/~harris/mwgc.dat

#### • But still new ones are discovered:

THE ASTROPHYSICAL JOURNAL LETTERS, 860:L27 (5pp), 2018 June 20 © 2018. The American Astronomical Society. All rights reserved.

https://doi.org/10.3847/2041-8213/aacc68



#### Five New Globular Clusters Discovered in the Galactic Bulge

Denilso Camargo Denilso Camargo Colégio Militar de Porto Alegre, Ministério da Defesa—Exército Brasileiro Av. José Bonifácio 363, Porto Alegre, 90040-130, RS, Brazil; denilso.camargo@gmail.com Received 2018 May 14; revised 2018 June 5; accepted 2018 June 12; published 2018 June 25

THE ASTROPHYSICAL JOURNAL LETTERS, 863:L38 (5pp), 2018 August 20

© 2018. The American Astronomical Society. All rights reserved.

https://doi.org/10.3847/2041-8213/aad8b7



#### Discovery of Two New Globular Clusters in the Milky Way

Jinhyuk Ryu and Myung Gyoon Lee

Astronomy Program, Department of Physics and Astronomy, Seoul National University, Republic of Korea; mglee@astro.snu.ac.kr, ryujh@astro.snu.ac.kr Received 2018 August 1; revised 2018 August 7; accepted 2018 August 7; published 2018 August 21

# New GCLs

Camargo, 2018, ApJL, 860, L27

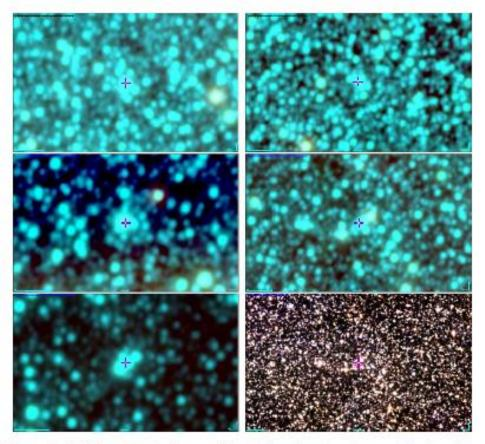
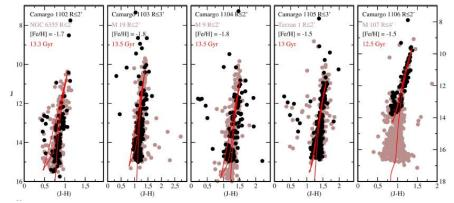



Figure 1. WISE multicolor images  $(7' \times 4')$  centered on the coordinates of the new GCs. Top panels: Camargo 1106 (right) and Camargo 1105 (left). Middle panels: Camargo 1104 (right) and Camargo 1103 (left). Bottom panels: WISE (right) and 2MASS (left) images of Camargo 1102.

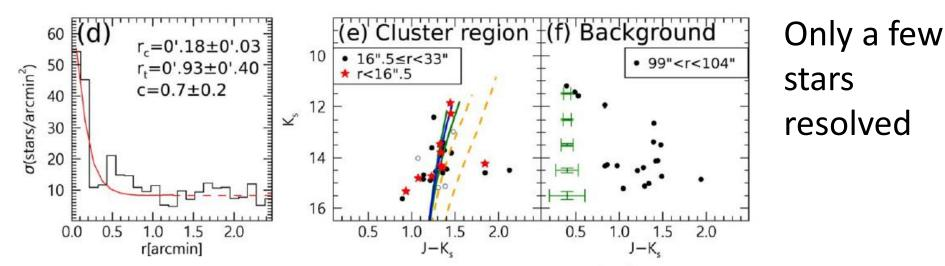


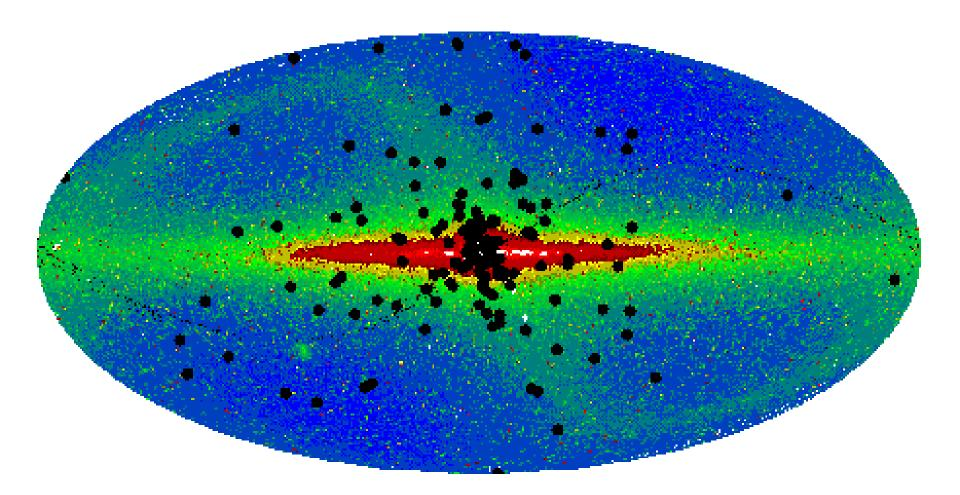
#### Very difficult to detect

# New GCLs

Ryu & Lee, 2018, ApJL, 863, L38

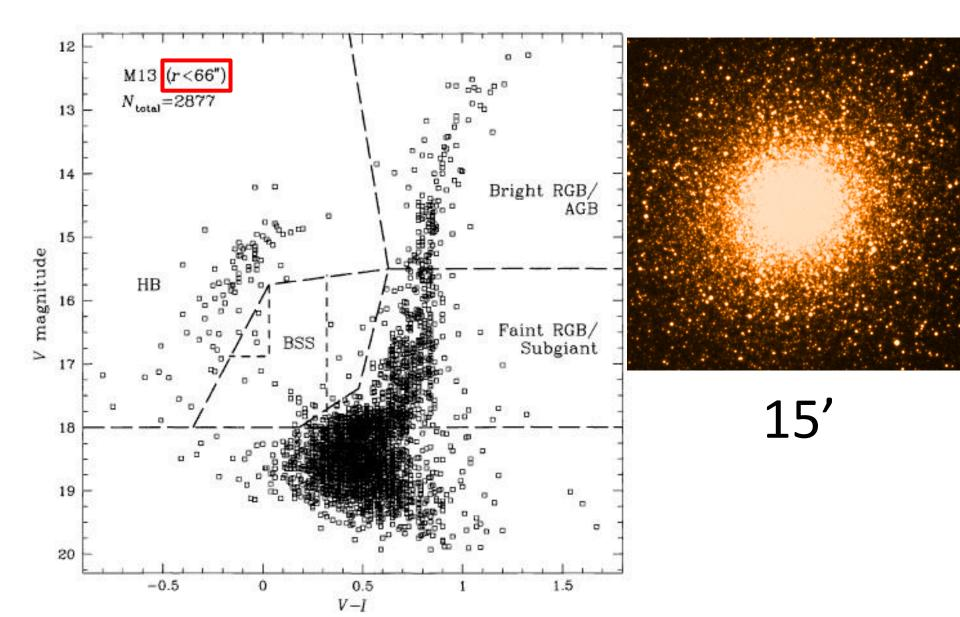






#### Remember: more GCLs in the Galactic Bulge

### Faintness - Crowding



### Definition - Radii

- Core Radius: Distance at which the apparent surface luminosity has dropped by half
- Half-Light Radius: Distance from the core within which half the total luminosity from the cluster is received
- Half-Mass Radius: The radius from the core that contains half the total mass
- **Tidal Radius:** Distance from the center at which the external gravitation of the galaxy has more influence over the stars in the cluster than does the cluster itself

### Density – Profile (King Profile)

• Heuristic description of the density law of star clusters (open and globular) by Ivan King (1962, AJ, 67, 471):

$$f = f_1[(1/r - 1/r_t)^2]$$

f ... Stars per square unit or surface density;  $f_1$  ... Constant;  $r_t$  ... Radius f(r) = 0

• General formula:

$$f = k \left\{ \frac{1}{\left[1 + (r/r_c)^2\right]^{\frac{1}{2}}} - \frac{1}{\left[1 + (r_t/r_c)^2\right]^{\frac{1}{2}}} \right\}^2$$

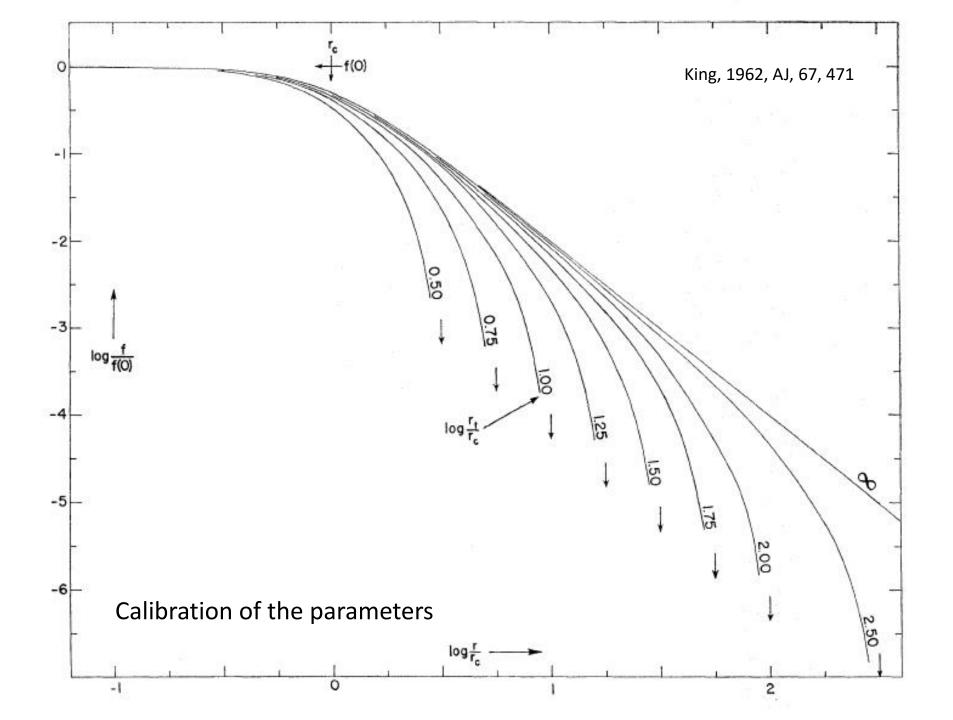
k ... Constant; r<sub>c</sub> ... core radius

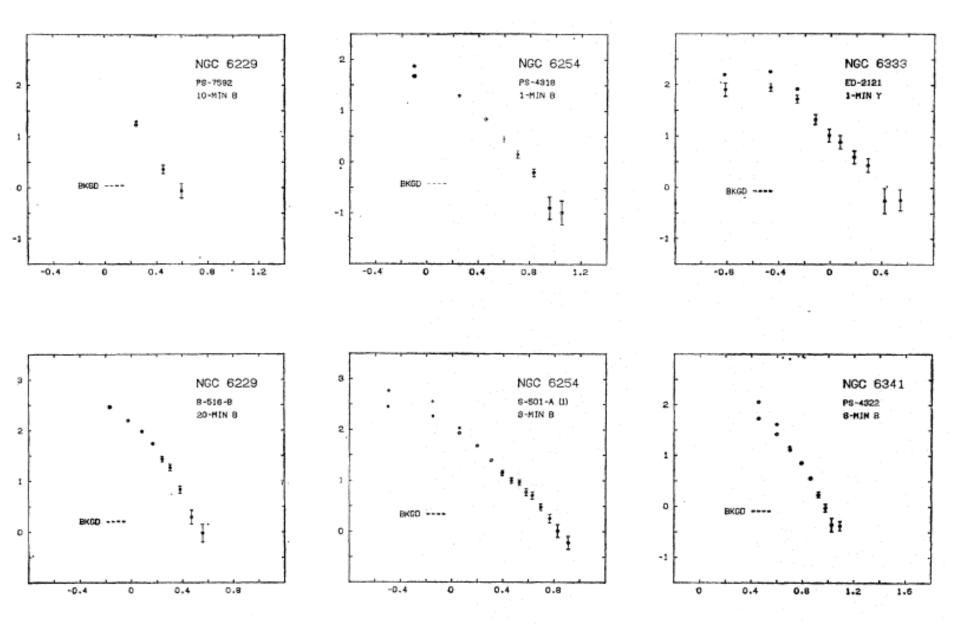
### Density – Profile (King Profile)

- Typical Globular Cluster:
  - 1.  $r_t/r_c \simeq 30$
  - 2. Unit for k is V = 10 mag per square arc minute
- The parameters r<sub>t</sub> and r<sub>c</sub> can be treated within numerical simulations and can be converted into an *"*astrophysical quantity", for example:

$$r_t = R(M/2M_g)^{\frac{1}{3}}$$

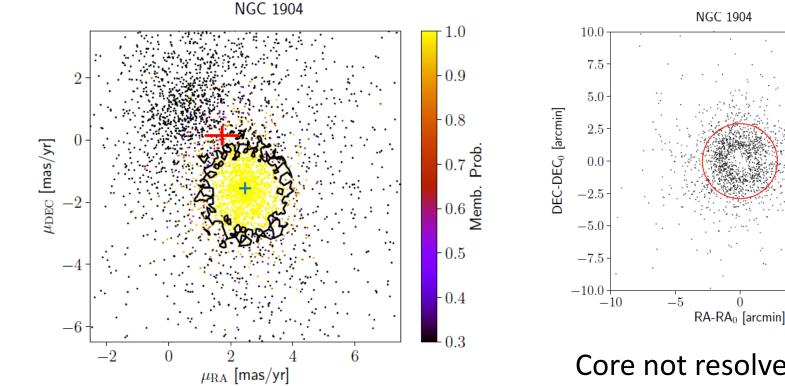
R ... Distance from the Galactic center; M ... Mass of the Globular Cluster;  $\rm M_g$  ... Mass of the Milky Way





#### King profiles – Gaia DR2

de Boer et al., 2019, MNRAS, 485, 4906



**Figure 1.** The proper motion distribution of stars in our NGC1904 sample, coloured with the computed membership probability. The sample shown has already been cleaned using CMD isochrone cuts and parallax selections. The blue marker indicates the peak of the GC PM distribution, while the red marker indicates the peak of the background distribution. A contour is drawn for membership probability of 0.9 for reference.

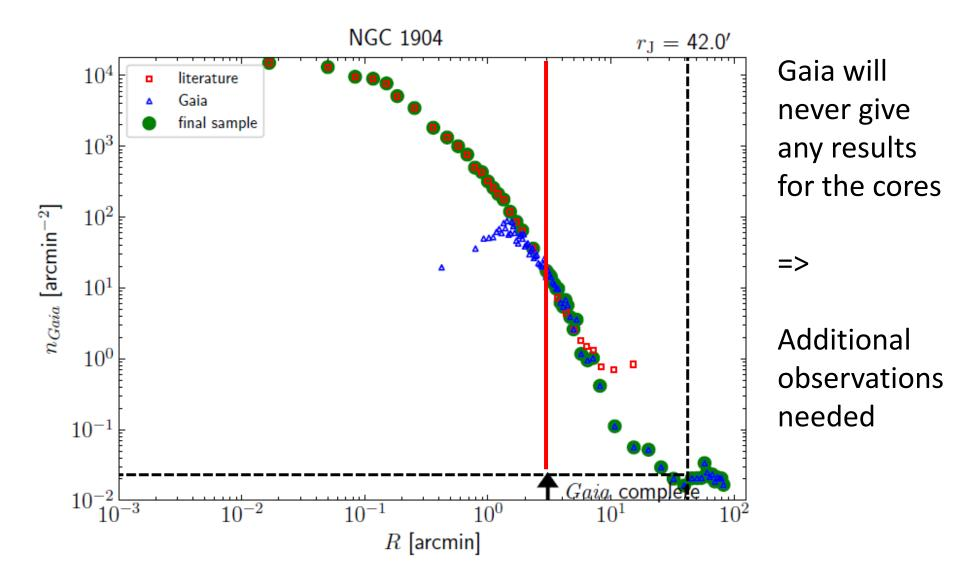
Core not resolved, but still very good coverage

10

5

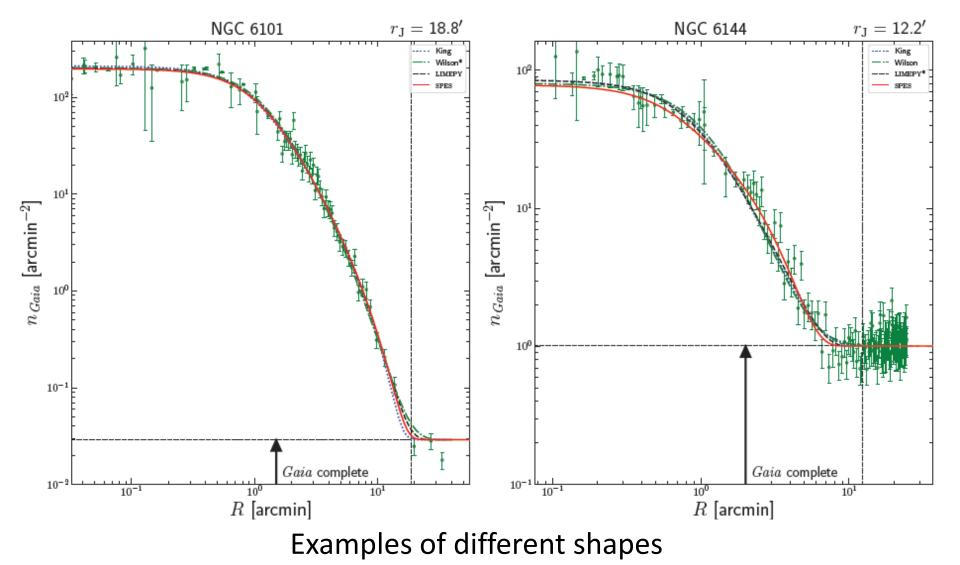
82 GLCs analyzed

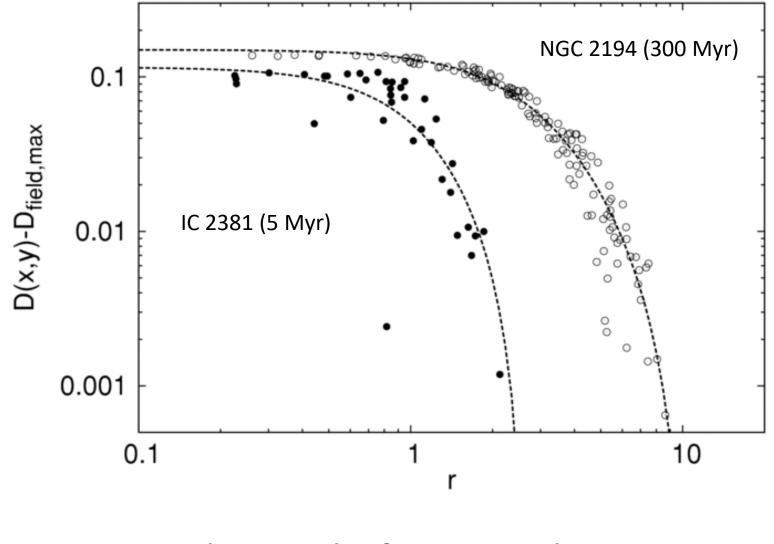
#### King profiles – Gaia DR2



#### King profiles – Gaia DR2

de Boer et al., 2019, MNRAS, 485, 4906





Also works for open clusters

#### Ellipticity

Goodwin, 1997, MNRAS, 286, L39

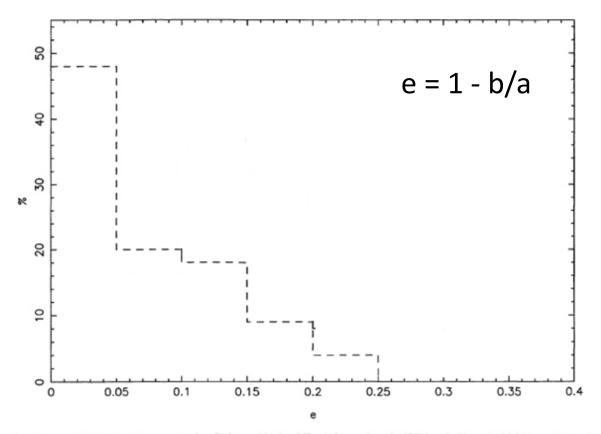
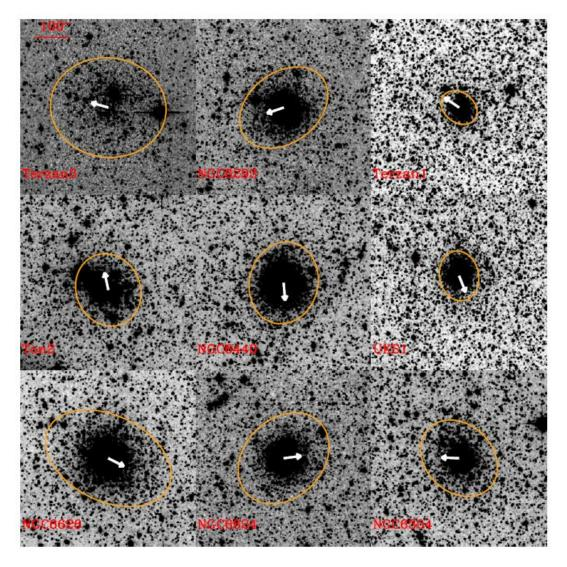


Figure 1. The ellipticity distributions of globular clusters in the Galaxy (dashed line) from data in White & Shawl (1987) and Kontizas et al. (1989).

a, b are the semimajor and semiminor axes of the ellipse

#### Ellipticity

Chen & Chen, 2010, ApJ, 721, 1790



Globulars in the Galactic Bulge are misaligned due to the gravity of the Galactic center (direction of the white arrows)

#### Ellipticity

Chen & Chen, 2010, ApJ, 721, 1790

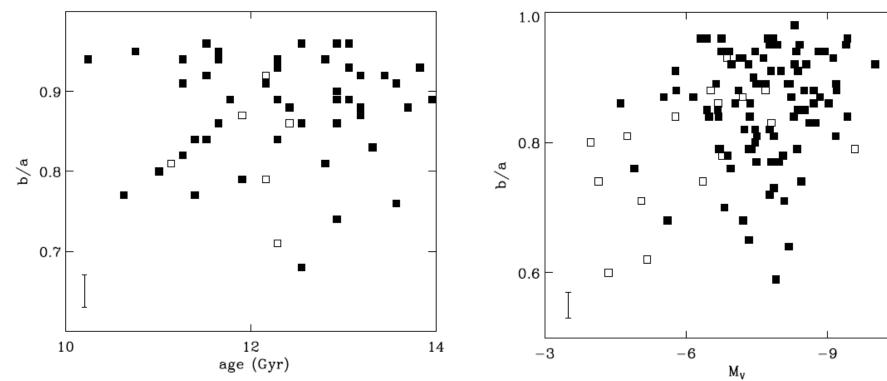



Figure 12. Axial ratios vs. ages. Filled symbols represent reliable cases. The median value of the errors of axial ratios is shown in the lower left corner.

Figure 13. Axial ratio of a GC vs. its absolute magnitude. Filled symbols represent reliable cases. The median value of the errors of axial ratios is shown in the lower left corner.

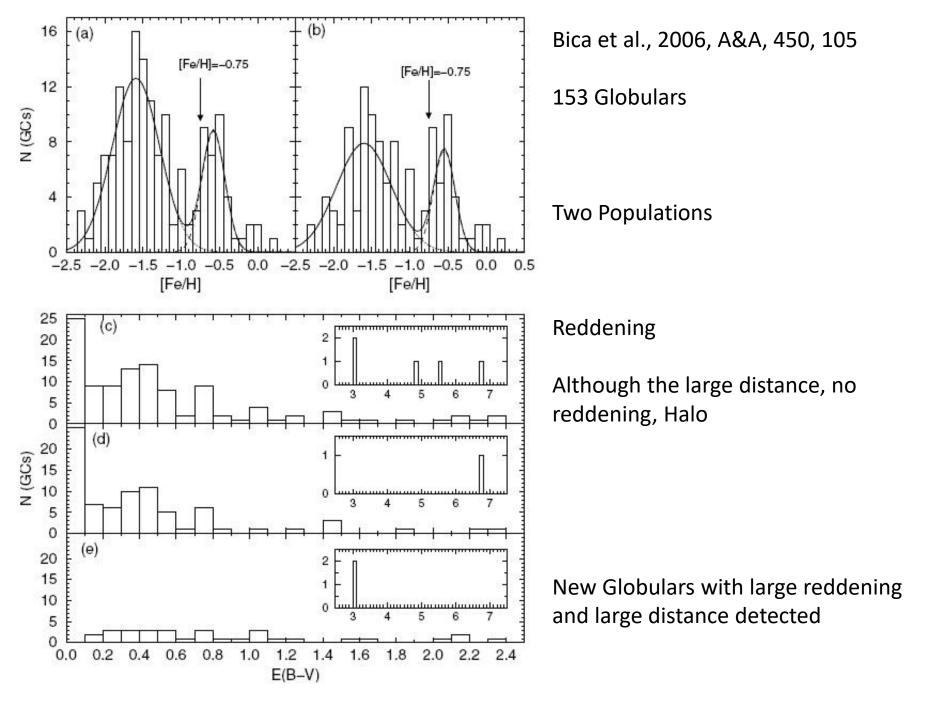
# No obvious correlation of the ellipticity with the age or absolute magnitude



#### Remember: more GCLs in the Galactic Bulge

#### Two "external Populations"

- Halo Population:
  - Spherical around the center of the Milky Way
  - Very extended (Halo)
  - -2.5 < [Fe/H] < -1 dex</p>
  - 10 < Age < 15 Gyr</p>
- Disk Population (Bulge):
  - More concentrated around the center of the Milky Way
  - -0.7 < [Fe/H] < +0.5 dex</p>
  - Age about 10 Gyr
- Continuous transition!

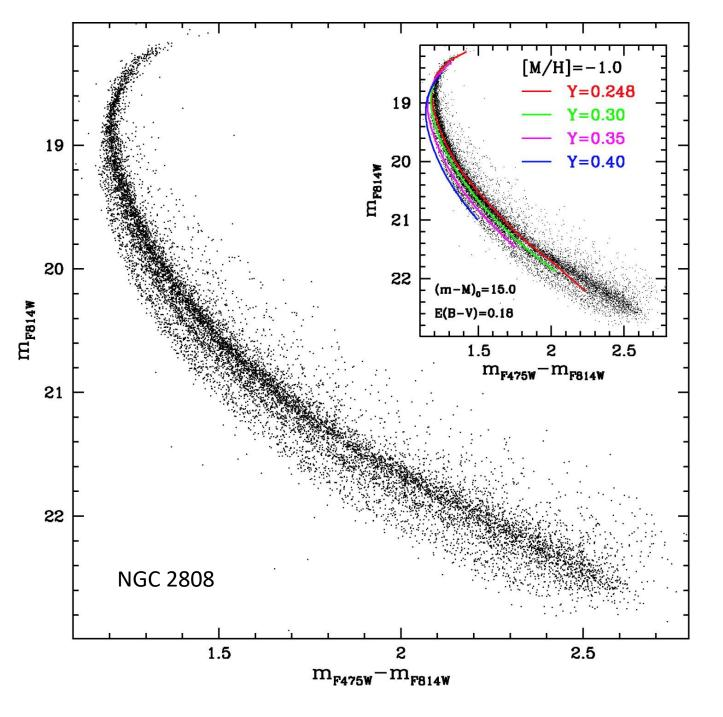


# Multiple "internal Populations"

- Multiple Main, AGB and HB Sequences within one Globular were found
- Not for all Globulars although same observational quality
- No clear morphology detected yet
- Also indications for the oldest OCLs

#### Multiple "internal Populations"

- The ACS Globular Cluster Survey: https://archive.stsci.edu/prepds/acsggct/
- The Gaia-ESO survey https://www.gaia-eso.eu/
- Project SUMO: http://www.iac.es/proyecto/sumo/index.html

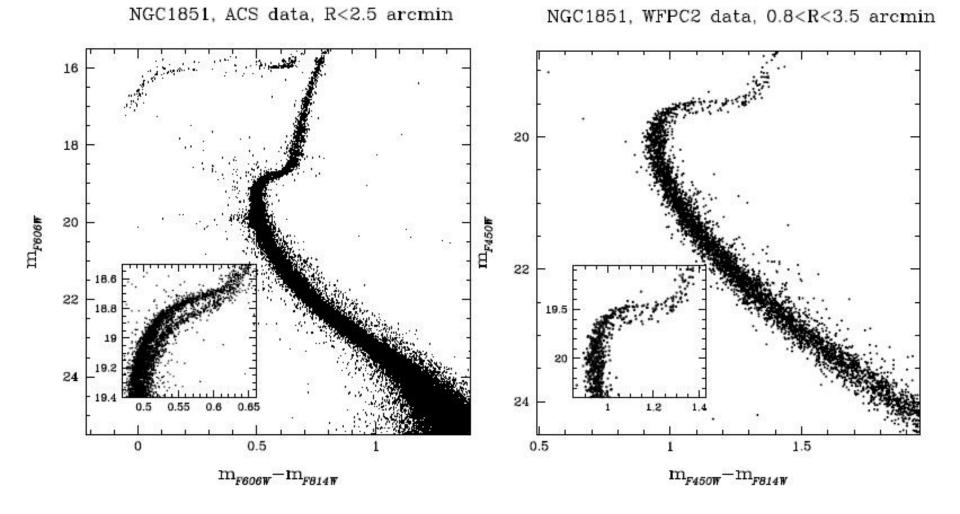


Piotto et al., 2007, ApJ, 661, L53

Different He content (Y) can explain the multiple MS

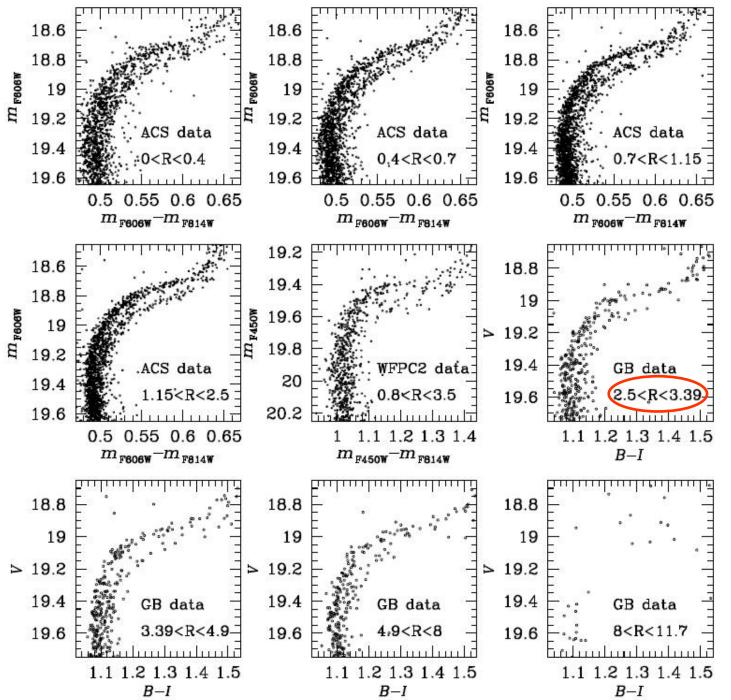
# **Open questions**

- How can you produce such He abundances?
- Different populations (age)?
- Intrinsic of the star cluster which means are they formed within the cluster?
- Merging processes?
- Only in Globular Clusters?
- Depending on metallicity?



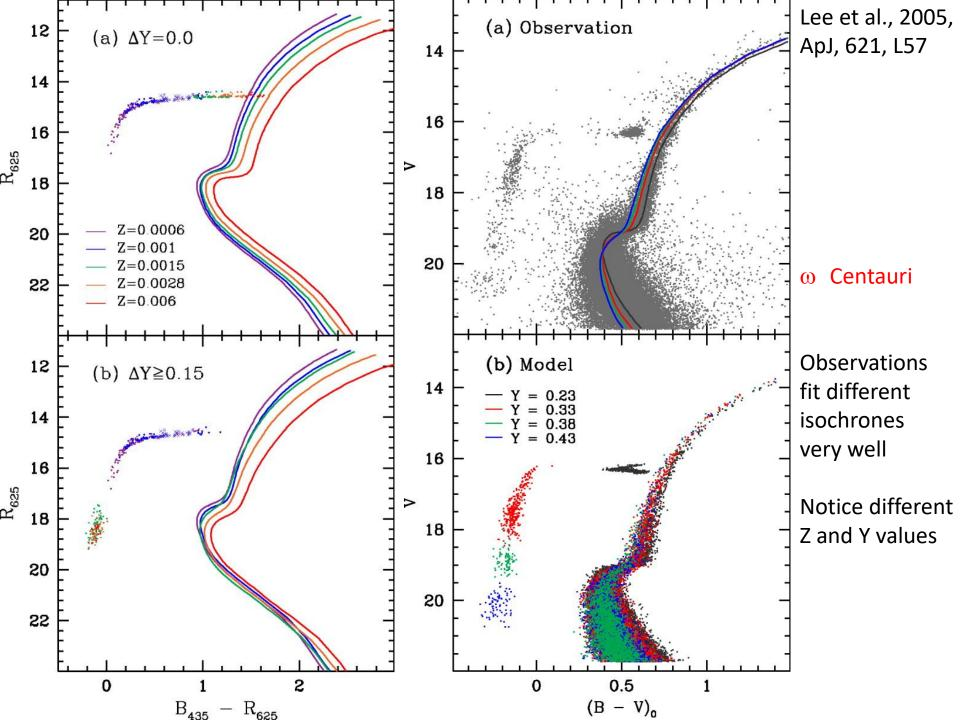
Double sub-giant branch but no double Main Sequence

Milone et al., 2009, A&A, 503, 755

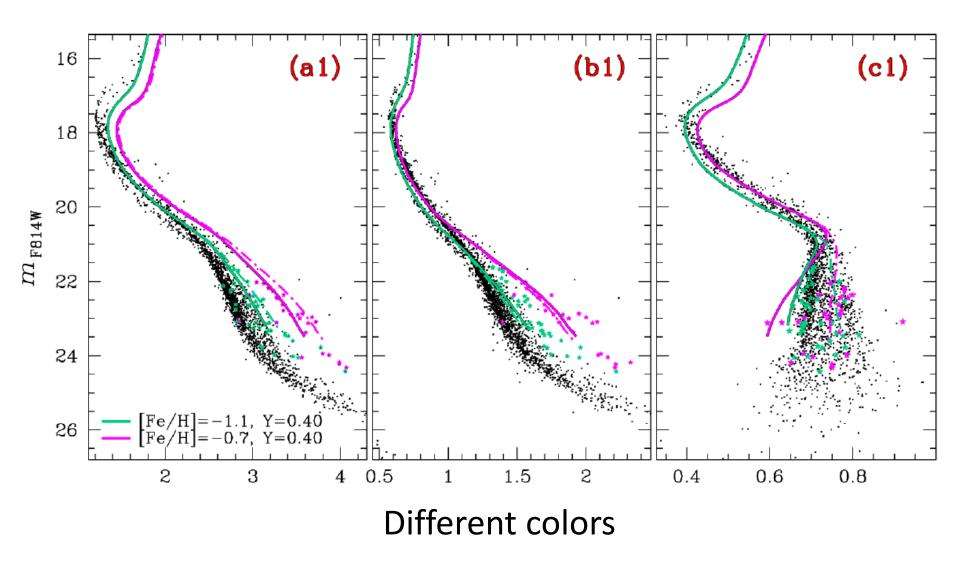


No correlation with the position within the cluster

> R ... radius from the center



#### $\omega$ Centauri



# **Recent isochrones - Globulars**

#### • Chung et al., 2017, ApJ, 842, 91

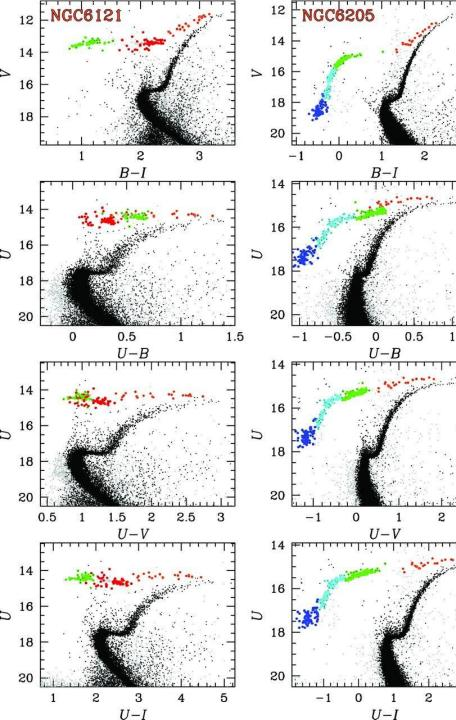
#### YONSEI EVOLUTIONARY POPULATION SYNTHESIS (YEPS). II. SPECTRO-PHOTOMETRIC EVOLUTION OF HELIUM-ENHANCED STELLAR POPULATIONS

CHUL CHUNG<sup>1</sup>, SUK-JIN YOON<sup>1,2</sup>, AND YOUNG-WOOK LEE<sup>1,2</sup>

<sup>1</sup>Center for Galaxy Evolution Research, Yonsei University, Seoul 03722, Korea; chulchung@yonsei.ac.kr <sup>2</sup>Department of Astronomy, Yonsei University, Seoul 03722, Korea; sjyoon0691@yonsei.ac.kr

#### ABSTRACT

The discovery of multiple stellar populations in Milky Way globular clusters (GCs) has stimulated various follow-up studies on helium-enhanced stellar populations. Here we present the evolutionary population synthesis models for the spectro-photometric evolution of simple stellar populations (SSPs) with varying initial helium abundance  $(Y_{ini})$ . We show that  $Y_{ini}$  brings about dramatic changes in spectro-photometric properties of SSPs. Like the normal-helium SSPs, the integrated spectro-photometric evolution of helium-enhanced SSPs is also dependent on metallicity and age for a given  $Y_{ini}$ . We discuss the implications and prospects for the helium-enhanced populations in relation to the second-generation populations found in the Milky Way GCs. All of the models are available at http://web.yonsei.ac.kr/cosmic/data/YEPS.htm.



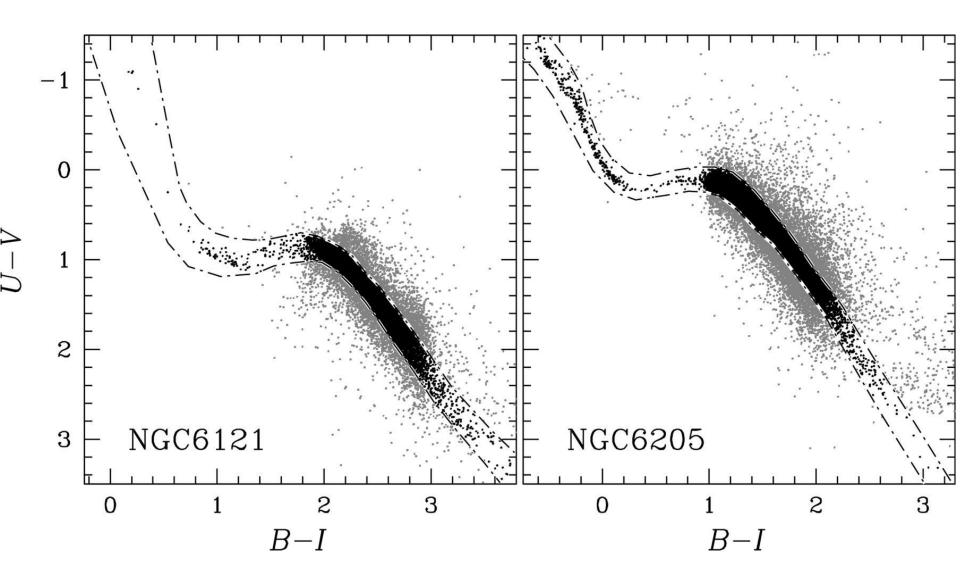
#### SUMO (SUrvey of Multiple pOpulations in Globular Clusters)

3

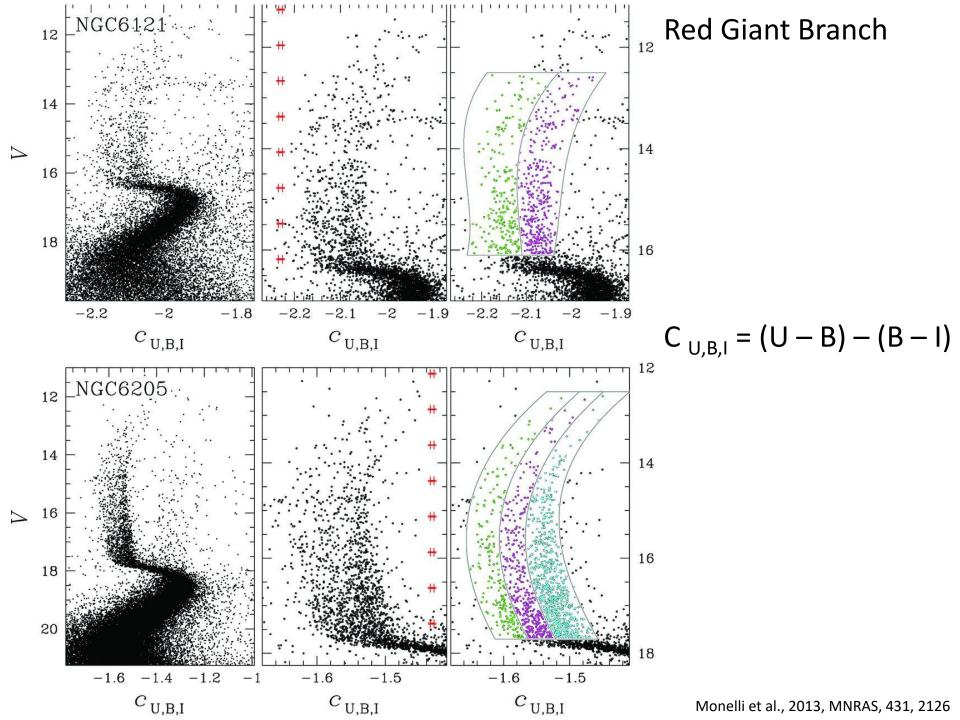
3

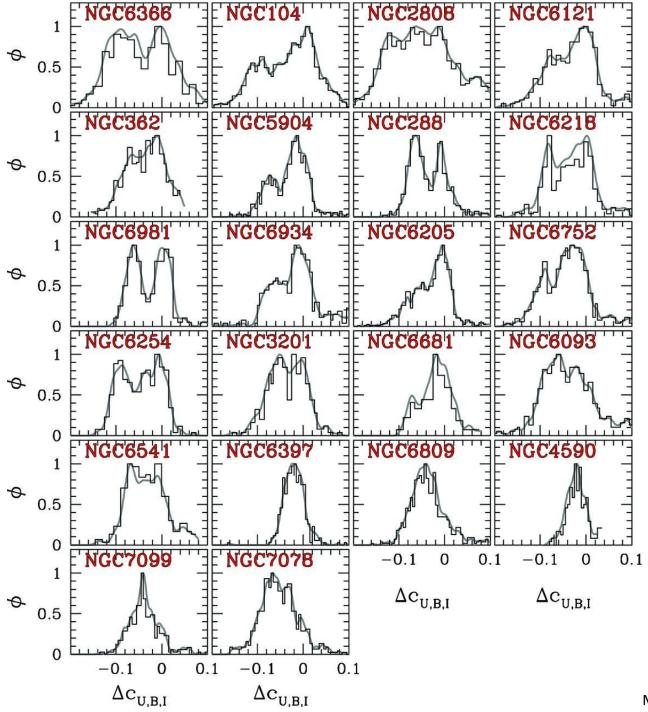
Monelli et al., 2013, MNRAS, 431, 2126 (first paper)

Cluster	RA	Dec.	U	В	V	I	
NGC 104 [47 Tuc]	00 24 05.67	-72 04 52.6	21	106	115	103	
NGC 288	00 52 45.24	-26 34 57.4	9	63	100	68	
NGC 362	01 03 14.26	-70 50 55.6	11	140	162	151	
NGC 2808	09 12 03.10	-64 51 48.6	48	652	545	203	
NGC 3201	10 17 36.82	-46 24 44.9	13	4	4	4	
NGC 4590 [M 68]	12 39 27.98	-26 44 38.6	14	48	48	35	
NGC 5904 [M 5]	15 18 33.22	+020451.7	28	75	132	127	
NGC 6093 [M 80]	16 17 02.41	-22 58 33.9	21	25	45	22	
NGC 6121 [M 4]	16 23 35.22	-26 31 32.7	12	1026	1425	41	
NGC 6205 [M 13]	16 41 41.24	+36 27 35.5	20	58	54	67	
NGC 6218 [M 12]	16 47 14.18	-01 56 54.7	46	196	212	166	
NGC 6254 [M 10]	16 57 09.05	-04 06 01.1	17	18	27	29	
NGC 6366	17 27 44.24	-05 04 47.5	8	9	30	18	
NGC 6397	17 40 42.09	-53 40 27.6	11	42	36	28	
NGC 6541	18 08 02.36	-43 42 53.6	12	33	36	23	
NGC 6681 [M 70]	18 43 12.76	-32 17 31.6	13	28	48	38	
NGC 6712	18 53 04.30	-08 42 22.0	35	38	49	_	
NGC 6752	19 10 52.11	-59 59 04.4	35	84	1176	28	
NGC 6809 [M 55]	19 39 59.71	-30 57 53.1	12	40	40	36	
NGC 6934	20 34 11.37	+07 24 16.1	15	38	42	39	
NGC 6981 [M 72]	20 53 27.70	-12 32 14.3	6	241	277	218	
NGC 7078 [M 15]	21 29 58.33	+12 10 01.2	31	277	271	196	
NGC 7099 [M 30]	21 40 22.12	-23 10 47.5	9	38	48	20	



Reddening determination also works for these indices, not only for (U - B) versus (B - V)



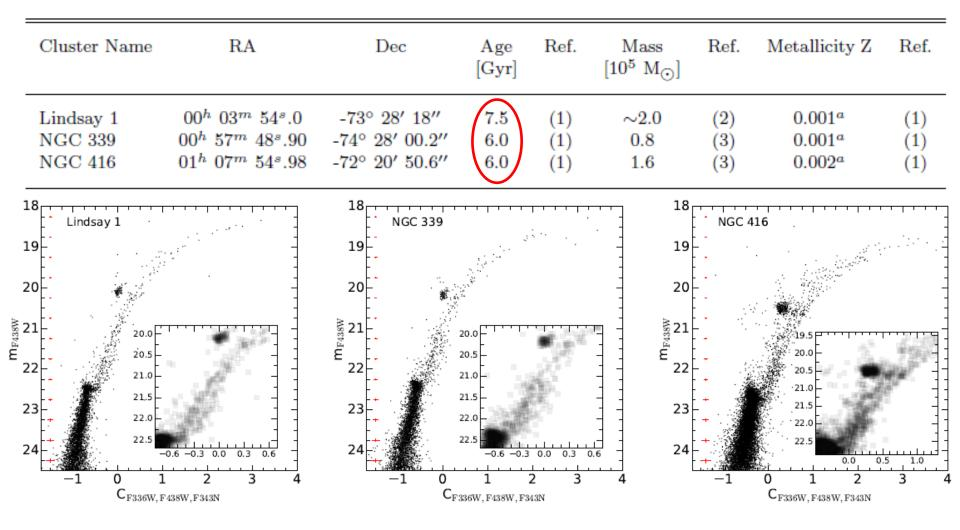


#### Individual populations

Very different characteristics

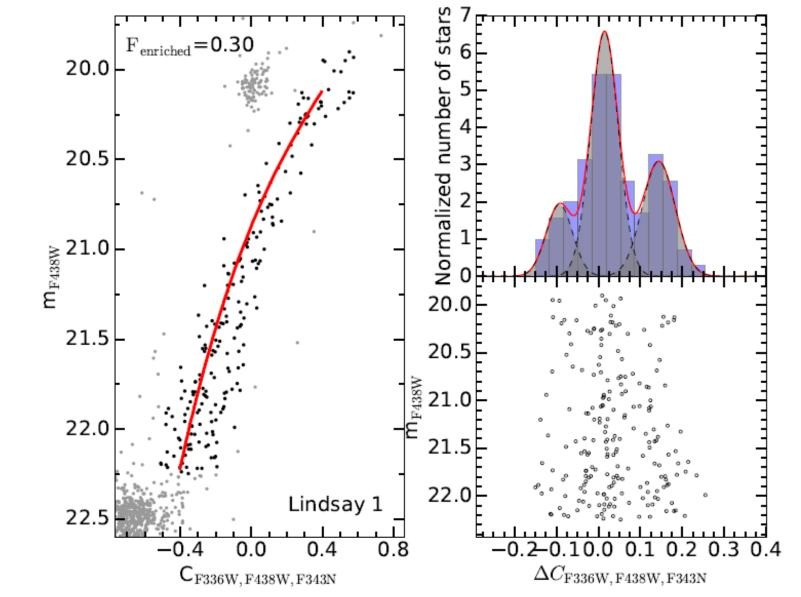
Monelli et al., 2013, MNRAS, 431, 2126

# Results for old star clusters in the Small Magellanic Cloud



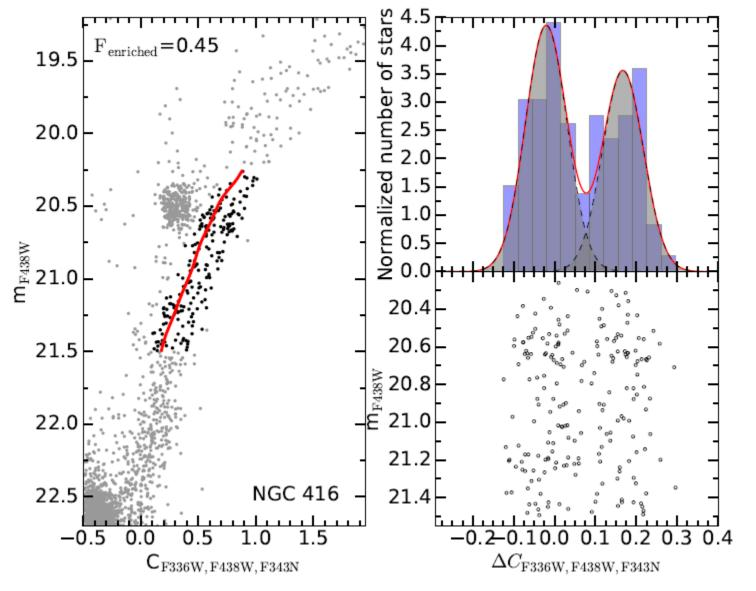
Niederhofer et al., 2017, MNRAS, 465, 4159

#### **Results in the Small Magellanic Cloud**



Niederhofer et al., 2017, MNRAS, 465, 4159

#### **Results in the Small Magellanic Cloud**



Niederhofer et al., 2017, MNRAS, 465, 4159

# IMBH – Globular Clusters

- Intermediate Black Holes (IMBH) as seeds for massive Black Holes
- Important for formation and evolution of Galaxies
- Detection via kinematics of central Globular Clusters stars or X-ray emission from the center due to accretion

# IMBH – Globular Clusters

- What is needed?
- 1. Total mass
- 2. Mass/Luminosity ratio
- 3. Distance
- 4. Model for the kinematics after many Gyrs
- And then look for anisotropy
- Kinematics from HST only
- Gaia will not improve (?) the situation due to limitations of observing the core regions

# IMBH – Globular Clusters

#### • Zocchi et al., 2017, MNRAS, 468, 4429

Notice the differences of the listed cluster parameters from the literature

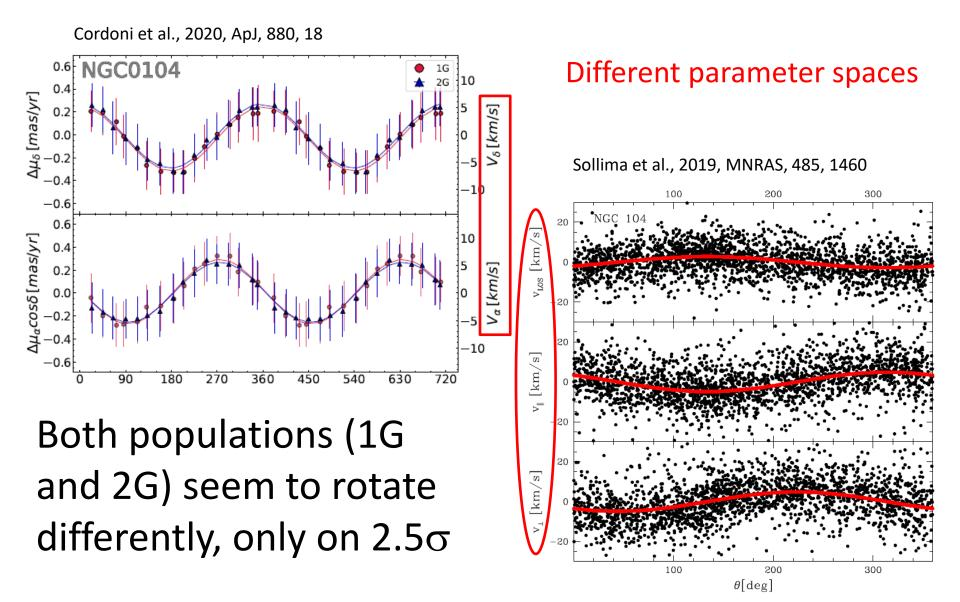
Reference	<i>M</i> [10 <sup>6</sup> M <sub>☉</sub> ]	M/L [M <sub><math>\odot</math></sub> /L <sub><math>\odot</math></sub> ]	d [kpc]	Models
Meylan (1987)	3.9	2.9	[5.2]	multi-mass anisotropic Michie (1963) models
Meylan et al. (1995)	5.1	4.1	[5.2]	multi-mass anisotropic Michie (1963) models
van de Ven et al. (2006)	$2.5\pm0.3$	$2.5\pm0.1$	$4.8\pm0.3$	axisymmetric rotating orbit-based models
van der Marel & Anderson (2010)	2.8	$2.62\pm0.06$	$4.73\pm0.0$	anisotropic models (Jeans)
Watkins et al. (2013)		$2.71\pm0.05$	$4.59\pm0.08$	anisotropic models (Jeans)
Bianchini et al. (2013)	$1.953\pm0.16$	$2.86\pm0.14$	$4.11\pm0.07$	rotating models (Varri & Bertin 2012)
Watkins et al. (2015)	$3.452 \substack{+0.145 \\ -0.143}$	$2.66\pm0.04$	$5.19 \substack{+0.07 \\ -0.08}$	isotropic models (Jeans)
de Vita et al. (2016)	3.116	2.87	[5.2]	anisotropic $f_{\rm T}^{(\nu)}$ models
Baumgardt (2017)	$2.95\pm0.02$	$2.54\pm0.26$	$5.00\pm0.05$	N-body simulations
this work	$3.24  {+0.51 \atop -0.47}$	$2.92  {}^{+0.36}_{-0.32}$	$5.13\pm0.25$	anisotropic LIMEPY models

#### Result: no evidence for an IMBH in $\omega$ Cen

#### The rotation of GCLs

- Rotation as dissolving mechanism for GCLs
- Sollima et al., 2019, MNRAS, 485, 1460
  - 15 of 62 investigated GCLs are rotating
  - Used radial velocities and proper motions
- Cordoni et al., 2020, ApJ, 880, 18
  - 2 of 6 investigated GCLs are rotating
  - Used radial velocities and proper motions
  - Analysis of two different internal populations

#### **Rotating GCLs**



#### **Rotating GCLs**

GCL Code of different references

Name	L10	B12	F14	L15	K15	K18	F18	G18	B18	V18	this work
NGC 104	~	~			~	~		~	~	~	√
NGC 288	Х	Х			Х		~		Х	Х	Х
NGC 362					Х	$\sim$	~		Х	Х	Х
NGC 1261							$\sim$				Х
NGC 1851		$\checkmark$		$\checkmark$		$\checkmark$			$\sim$	Х	Х
NGC 1904		Х					$\checkmark$		Х		(√)
NGC 2808		$\checkmark$		$\checkmark$	Х	$\checkmark$			Х	Х	$\checkmark$
NGC 3201		$\checkmark$				$\checkmark$	~		$\sim$	Х	$\sim$
NGC 4372				Х					~	$\sim$	$\sim$
NGC 4590	Х	$\checkmark$			Х				Х	Х	Х
NGC 5024	Х	Х	$\checkmark$		Х						$\sim$
NGC 5139		$\checkmark$				$\checkmark$		$\checkmark$	$\checkmark$	$\checkmark$	$\checkmark$
NGC 5272			$\checkmark$		Х		$\checkmark$	$\checkmark$	$\checkmark$	$\sim$	(√)
NGC 5286									$\sim$	Х	Х
NGC 5466					$\checkmark$						Х
NGC 5824											(√)
NGC 5904		$\checkmark$	$\checkmark$		$\checkmark$	$\checkmark$		$\checkmark$	$\checkmark$	$\checkmark$	$\checkmark$
NGC 5927				$\checkmark$			$\sim$		Х	Х	Х
NGC 5986									Х	Х	$\sim$
NGC 6093			$\checkmark$			$\checkmark$			$\sim$	Х	(√)
NGC 6121	$\checkmark$	$\checkmark$			$\sim$	$\sim$			$\sim$	Х	Х
NGC 6171		$\sim$					$\checkmark$		Х	Х	Х
NGC 6205			$\checkmark$						$\sim$	Х	✓
NGC 6218	Х	Х	$\checkmark$		Х				Х	Х	(√)
NGC 6254		Х	$\checkmark$			$\checkmark$	$\sim$		$\sim$	Х	Х
NGC 6266						$\checkmark$			$\sim$	$\checkmark$	$\checkmark$

Different references find rotation or not (X) for the same GCL

Sollima et al., 2019, MNRAS, 485, 1460