Physiology and Cultivation of Algae and Cyanobacteria

Overview

- Collection of the samples
- Isolation & purification of algal culture
- Culturing
 - Methods
 - Equipments & material
 - Conditions
 - Culturing media

Collection of the samples

- purpose specific
- sample specifics (nature & environment)
- time
- concentration
- type of vessel/container
- removal of the unwanted organisms (filter)
- transfer conditions & storing

Isolation & purification of algal culture

- Equipments & suplies
 - Microscopes
 - Filters & sieves
 - Glassware, Plasticware, Utensils
- Methods
 - Sterile manipulation
 - Isolation techniques

Equipments & suplies

- Microscopes
 - dissecting (80x,..)
 - inverted
 - lighting
 - · dark-field
 - fiber optic light source
 - fluorescent lamp
 - epifluorescence
- Filters & sieves
 - woven screens
 - nylon netting
 - membrane filters (material)
 - differential filtration
- Flow-box




Glassware, Plasticware, Utensils

- borosicate glassware
- plasticware (ready-to-use, culture-grade)
- sterilization technique & sterility
- dust-proof cabinet / clean containers
- caps & splips
- sterile filtration apparatus
- sterile spatula
- pens, labels
- parafilm
- growth chambers
 - test tubes, flask, culture flask, Erlenmeyer flask, Petri dish, plugs, two-steps screw
 - cultivator, tank, bioreactor



Sterilization & sterile manipulation

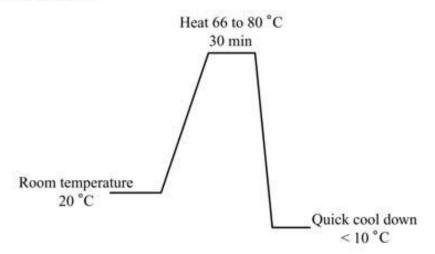


Laminar flow-box

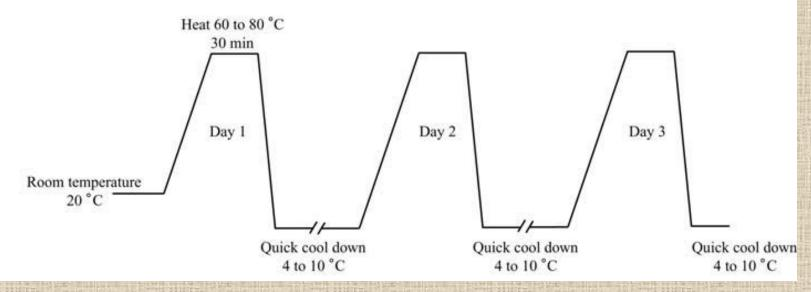
Example of tool arrangement and handling to avoid mistakes and contamination.

	Category	Sterilization method	Effective method	Аррlication	Limitation
	Heat	Flame	Direct heat with fire (Bunsen burner)	Surface sterilization (test tube openings, transfer loops, glass pipettes)	Non-heat-resistant materials (e.g., most plastics)
	Heat	Autoclaving	2 atm (steam pressure), 121°C; time varies (10, 20 min for small liquid vol; 1 h for large vol)	For general use: liquids and agar, glass and metal vessels, equipment	Non-heat-resistant materials; pH change; metal contamination
Sterilization types,	Heat	Dry heat	250°C, 3 to 5 h; current protocol at 150°C for 3 to 4 h	Dry goods: glass and metal vessels and equipment	Non-heat-resistant materials; liquids
applicability and limits	Heat	Pasteurization	66–80°C for at least 30 min, followed by quick cooling (4–10°C)	Liquids with heat- labile components	Not complete sterilization (originally for killing food germs)
	Heat	Tyndallization	60–80°C, 30 min, followed by quick cooling; cycle repeated 3 times in 3 d	Liquid with heat-labile components	Requires time
	Filtration	Filtration	${\leq}0.2~\mu m$ pore size filter	Liquid with heat-labile components	Small volumes, high- viscosity liquids, viruses not eliminated
	Electromagnetic waves	Microwave	10 min at 700 W; 5 min with intervals at 600 W. For dry goods: 20 min at 600 W with water, 45 min without water	Liquids: small volume of media; dry goods: glassware, vessels	Small liquid volumes; dry goods with water require elimination of water
	Electromagnetic waves	Ultraviolet radiation	260 nm, 5–10 min	Surface of materials, working area	Ultraviolet-sensitive plastics
	Chemical	Bleach (sodium hypochlorite)	I–5 mL for I L water, several hours	Large volume of water for aquaculture	Cysts may survive; neutralization required (e.g., sodium thiosulfate, 250 g · L ⁻¹ stock solution; I mL for 4 mL of bleach)
	Chemical	Ethanol	50–70% solution	Popular, general disinfection	Some resistant microorganisms
	Chemical	Ethylene oxide	Airtight room or pressure cabin	Plastic and rubber products, non-heat-resistant products	Explosive; chemical residue is problematic or toxic
	Chemical	Corrosive sublimate, HgCl ₂	0.1%; add same amount of NaCl and dissolve with distilled water	Antiseptic and disinfectant	Poison; not for materials contacting live cells
	Chemical	Phenol (carbolic acid)	3% solution	Antiseptic and disinfectant	Poison; not for materials contacting live cells
	Chemical	Saponated cresol solution	3–5% solution	Antiseptic and disinfectant	Poison; not for materials contacting live cells
	Chemical	Formaldehyde (formalin)	2–5% solution	Antiseptic and disinfectant	Poison; not for materials contacting live cells



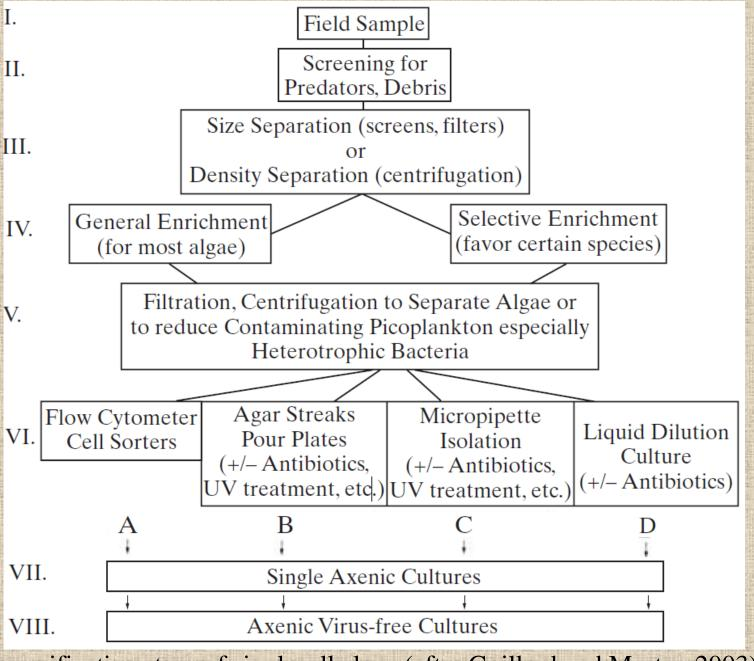


Tyndallization

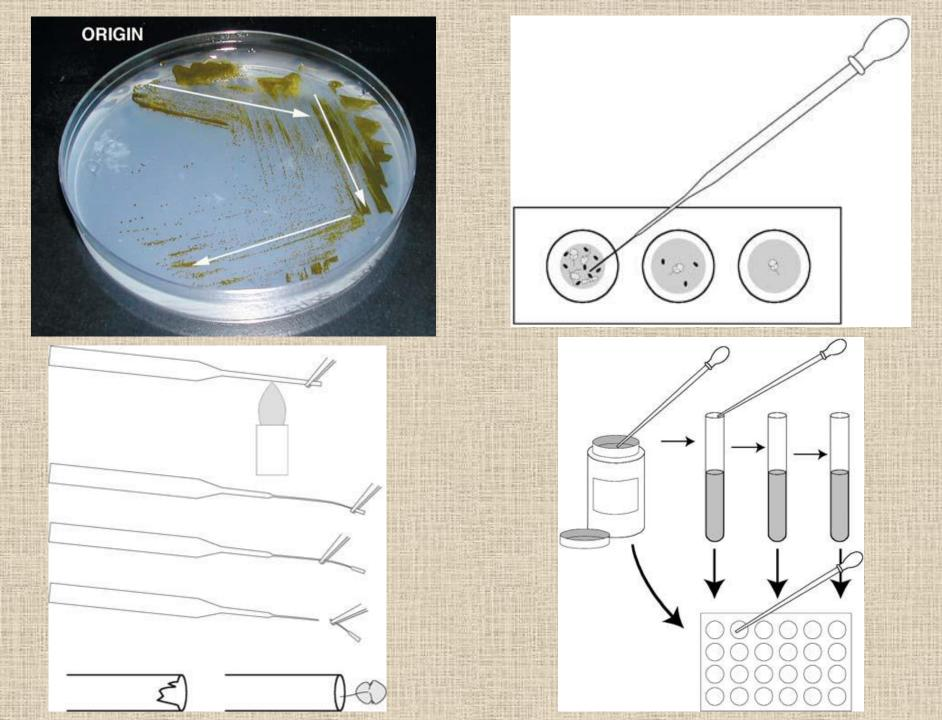


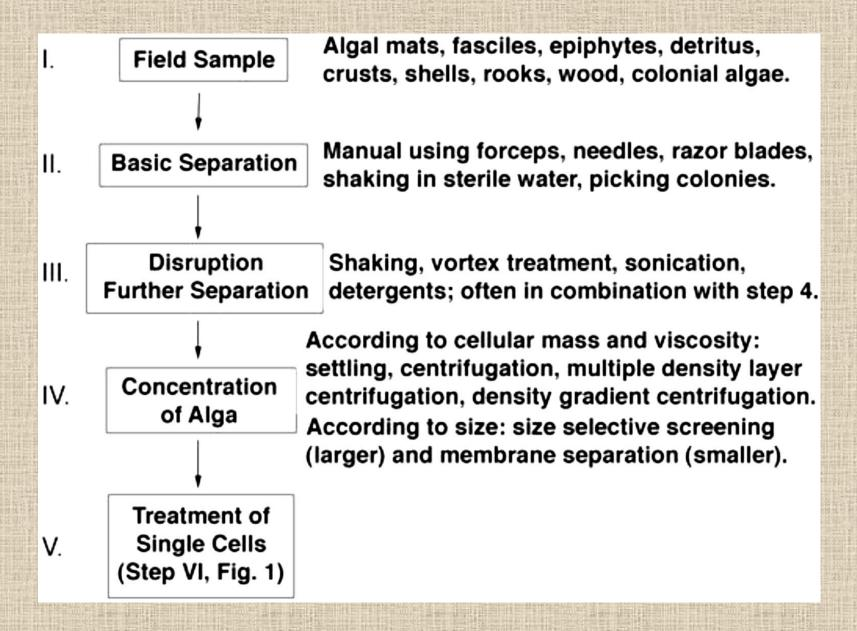
Methods of isolation & purification

- Enrichment culture
- Single-cell isolation
- Size separation >> filtering
- Density separation >> centrifugation
- Dilution
- Isolation with use of agar
 - streaking
 - spray
- Isolation with use of phototaxis
- Automatization (flowcytometer)

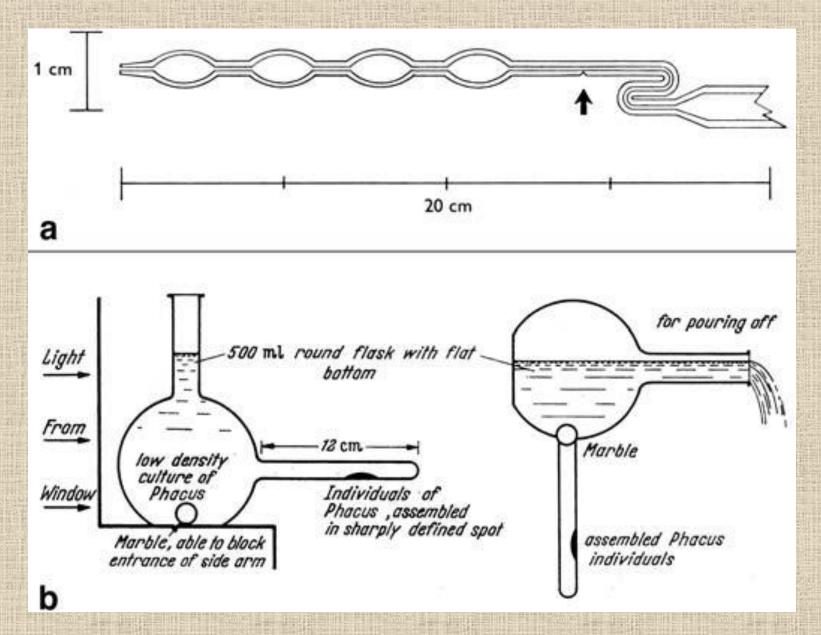


purification steps of singlecell algae (after Guillard and Morton 2003)





purification steps for attached or colonial algae



Phototaxis apparatuses

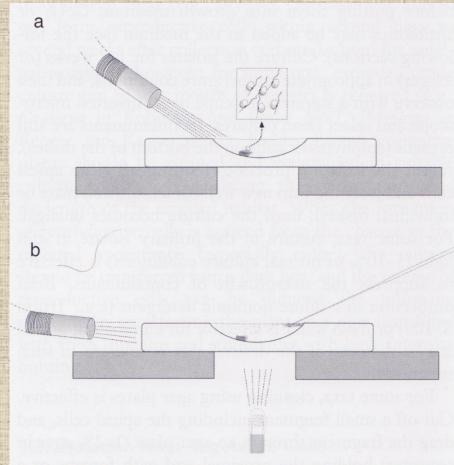


FIGURE 9.10. Isolation of swimming zooids using phototaxis. (a) Unilateral illumination from a fiber-optic light source to stimulate zooid release; (b) simultaneous lateral and bottom illumination to accumulate zooids at one upper edge of the depression slide well.


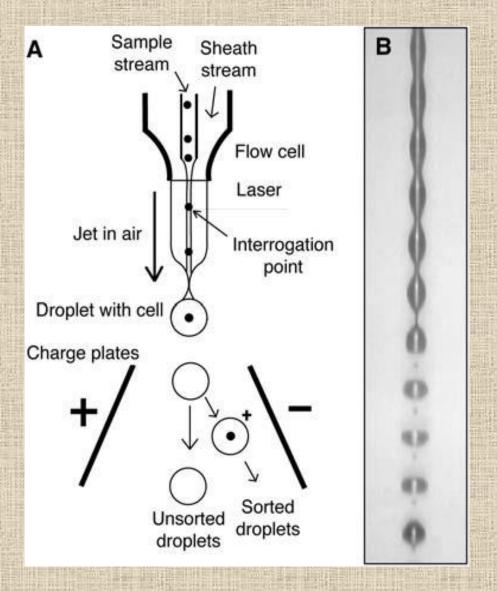


FIGURE 9.8. Isolation of phototactic zooids under observation with a stereomicroscope: Fertile algal tissue is placed at the bottom of a depression slide and the release of zooids is induced by intense illumination from a fiber-optic light source. Released zooids are accumulated at the surface of the medium (lighting from the upper side when they are positively phototactic, and from the lower side when negatively phototactic), and distant from the algal tissue.



- (A) Schematic diagram of droplet cell sorting, showing the joining of the sample stream and sheath fluid stream in the flow cell, forming the jet-in-air flow stream with the cells in single file. The laser intercepts the cells at the interrogation point, where measurements are made. If a cell meets the criteria of the sort logic, then the flow stream is charged just before the break-off point of the droplet containing the target cell. The droplet retains the charge and is deflected by the charge plates toward the collection tube or plate.
- (B) Image of flow stream at the droplet break-off point with use of a 70-mm tip.

Culturing techniques

- · chemicals
- equipment balances, ph-meter, autoclave, filtration, ultrasonic washer, refrigerator, cultivator
- conditions ph, temp, irradiation, photoperiode,...
- glasware E. flask, reagent bottles, pipetes, flask, tubes, P. dishes, spatulas, funels, filter holder, syringe, ..
- water
- agar
- soil

Media

- stock solutions
 - macronutrients
 - trace elements
 - vitamins
 - chelators
 - soil extracts
- preparation of media
- synthetic media
- enriched media
- soil water media
- solidified media agar
- Freshwater media
- Seawater media
 - natural & artificial

