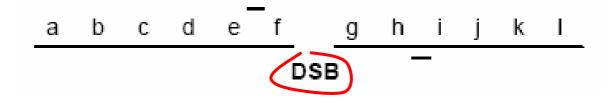
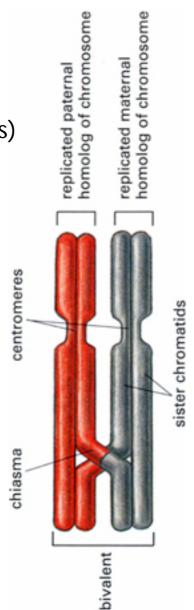
Double-strand breaks (DSBs), their repair and misrepair



DSBs in meiosis

necessary for homologous recombination (cross-overs)

induced by the Spo11 topoisomerase



How are generated double-strand breaks

DSBs are caused by several factors:

 arrest of replication and restart of DNA synthesis (replication forks tend to stall in regions of repeat elements - e.g. tRNA genes, retroposons, and telomeres); major source of DSBs!

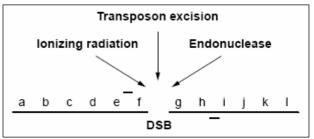
- during meiotic recombination
- mechanical pulling (e.g. in dicentric chromosomes)

• experimentally (radiation by X-rays, DSBs inducing chemicals, rare cutting restriction endonucleases, DNA transposons)

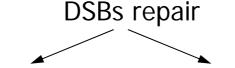
in vegetative (mitosis) and generative cells (meiosis)

DSBs have to be repaired before genomes are replicated (S phase)

 in plants, errors in DSB repair (DSBs misrepair) can have the evolutionary significance because changes in meristematic cells can be transferred to the offspring
>> chromosome rearrangements



DSBs in mitosis and their repair (in somatic plant cells)



non-homologous end joining (NHEJ)

- also known as "illegitimate recombination"
- the broken ends are re-ligated directly
- often an error-prone process
- throughout the cell cycle (mainly G₁ phase)
- main mode of DSB repair in higher eukaryotes (somatic plant cells)

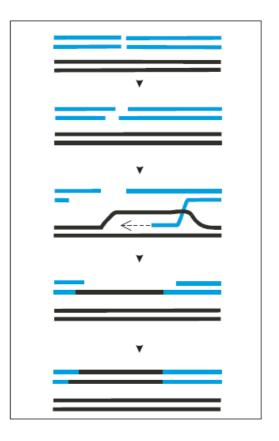
homologous recombination (HR)

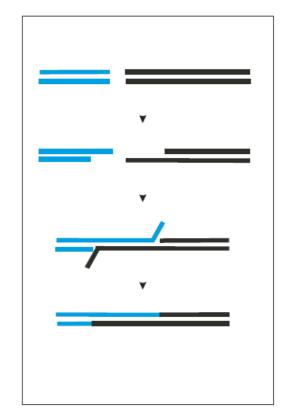
- uses sister chromatids as a template to rejoin DSBs
- error-free repair
- in late S-G₂ phase
- minor pathway

Models describing the pathways of DSB repair in somatic plant cells

synthesis-dependent strand annealing (SDSA) mechanism

single-strand annealing (SSA) mechanism





for details see Puchta (2005) JEB 56: 1-14

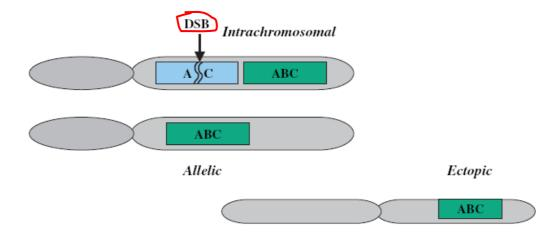
Different pathways of HR

Homologous information for repair can be copied from:

- elsewhere in the genome ('ectopic')
- the homologue as in meiosis ('allelic')
- the same chromatid (chromosome)
- the sister chromatid (after replication)

inter-chromosomal

intra-chromosomal



NHEJ in plant somatic cells

- NHEJ seems to be the main mode of DSB repair in higher eukaryotes
- NHEJ might lead, in some cases, to genomic changes (deletions, insertions or various kinds of genomic rearrangements)
- genomic alterations in meristematic cells can be transferred to the offspring
- different classes of NHEJ repair events were characterized:
 - a) the repair of the break was accompanied by incorporation of filler DNAs,
 - b) the break ends were rejoined with or without deletions

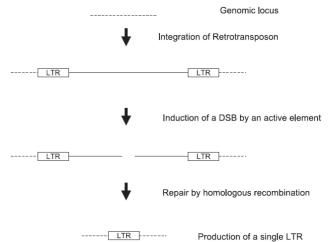
Arabidopsis vs. tobacco (genome size larger in tobacco)

- tobacco: almost every second deletion event is accompanied by the insertion of filler sequence
- Arabidopsis: no insertions
- overall length of the deletions is about one-third shorter in tobacco than in Arabidopsis
- >>> inverse correlation between genome size and the medium length of deletions

>>> ??? species-specific differences in DSB repair pathways can contribute to the evolution of eukaryotic genome size ???

NHEJ vs. HR

- in somatic plant cells, DSBs are mainly repaired by NHEJ
- the NHEJ repair can be associated with deletions, but also insertions due to copying genomic sequences from elsewhere into the break
- inverse correlation of deletion size to genome size (Arabidopsis vs. tobacco) >>> NHEJ might contribute significantly to evolution of genome size
- DSB repair by **HR** might also influence genome organization
- inter-chromosomal HR (allelic and ectopic) is hardly used for repair, intra-chromosomal HR is frequent (sequences in close proximity to the break)
- 'single-strand annealing' mechanism of HR that leads to sequence deletions between direct repeats is particularly efficient >> might explain the accumulation of single LTRs of retroelements in some plant genomes



DSB repair and misrepair can lead to chromosome rearrangements...

(next lecture)

