# **Mechanical Properties**

Mechanical properties = response of a material to an applied load or force (deformation)

**Two important regimes of mechanical behavior:** 

- Elastic (non-permanent) deformation governed by the stretching of atomic bonds
- Plastic (permanent) deformation governed by the motion of dislocations

# **Mechanical Properties**

**Tensile Strength** 

**Yield Strength** 

Stiffness, modulus of elasticity

Toughness

**Ductility/Brittleness** 

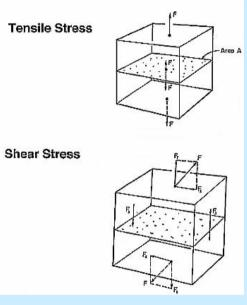
**Fracture Strength** 

Hardness

### **Stress and Strain**

#### "Language" of Mechanical Properties: Stress and Strain

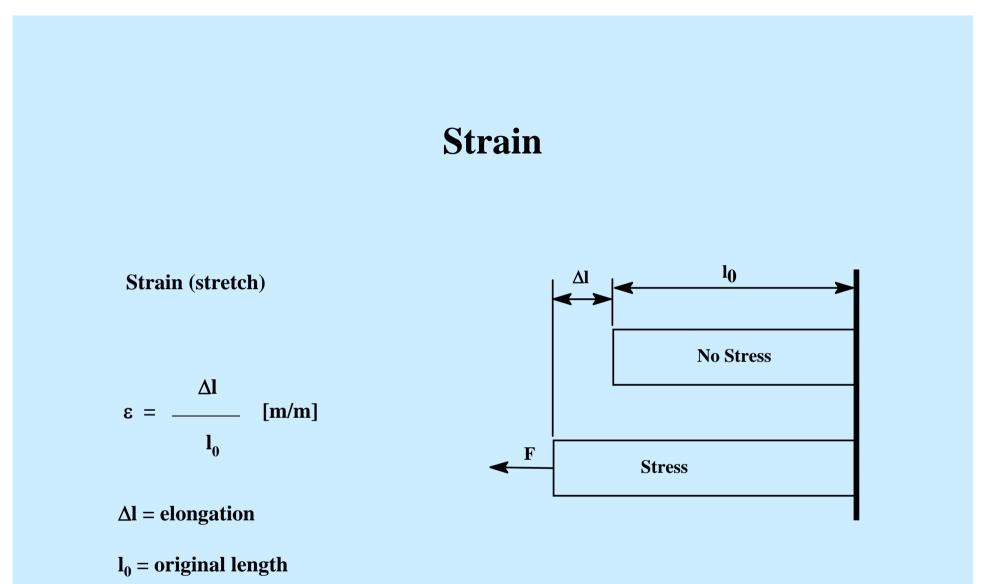
#### Definition of Stress



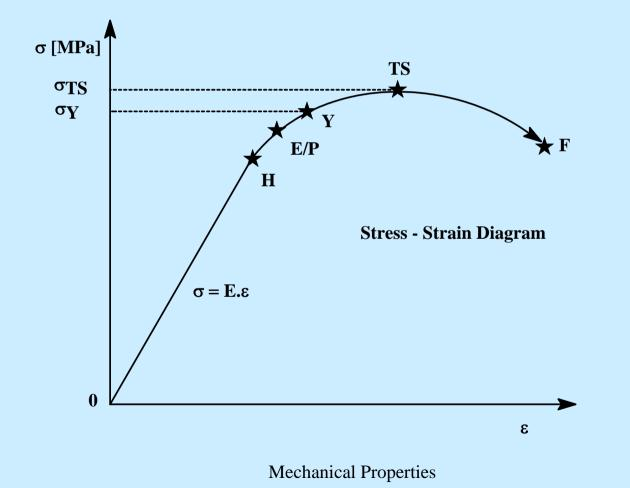
Stress  $\sigma = \frac{F}{A_0}$  [MPa]

$$F = load [N], A_0 = cross sectional area [m2]$$

Stress tensile compressive shear torsional bending



# **Stress-Strain Diagram**

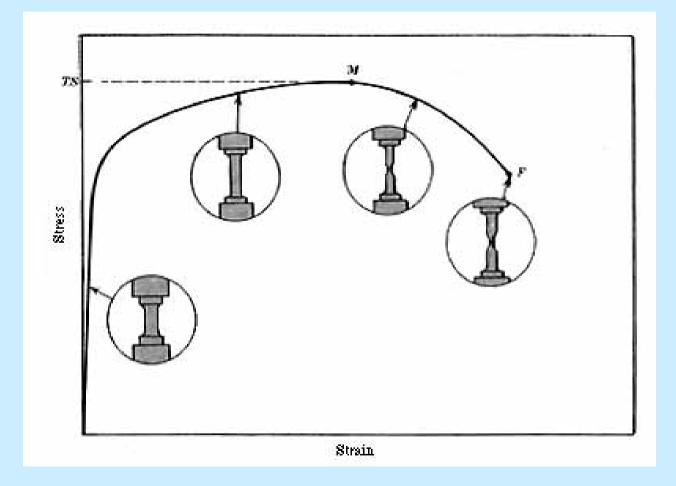


# **Stress-Strain Diagram**

#### **Stress – Strain Behavior**

0 – E/P	Elastic Deformation, recoverable
$\mathbf{E}/\mathbf{P} - \mathbf{F}$	Plastic Deformation, irrecoverable
$0 - \mathbf{H}$	Linear Region, Small Strain, Hooke's Law
н	Proportional Limit
Y	Yield Point, Engineering Yield Strength (at 0.2% strain)
TS	Tensile Strength = a maximum of the $\sigma$ - $\epsilon$ curve
F	Fracture, Break Point

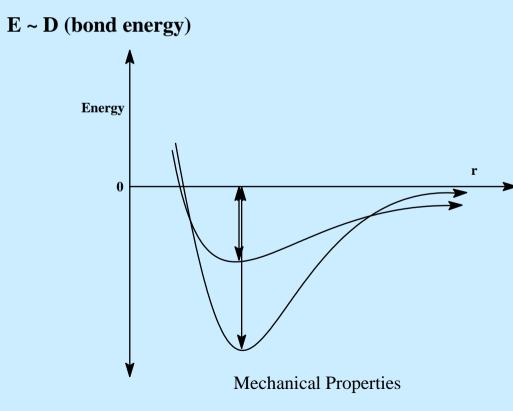
# **Stress – Strain Behavior**



### **Hooke's Law**

Elastic deformation  $\rightarrow$  Hooke's Law  $\sigma = E \cdot \varepsilon$ 

E = Stiffness or Young's modulus or modulus of elasticity [GPa]Slope of the linear elastic portion of the  $\sigma-\epsilon$  curve



### Shear

**Shear Strength = 40% Tensile Strength** 

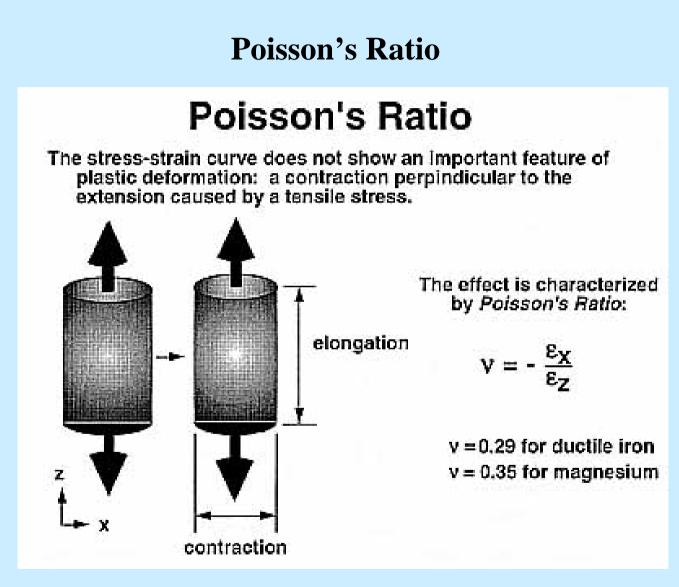
### Ductility

Ductility is given by:

%Elongation (fractured specimen)

%Reduction in Cross Sectional Area

Metals 30-50% Polymers >100% Ceramics 0%



### **Bulk Modulus**

Bulk Modulus, B Compressibility, κ

 $B = 1/\kappa$ 

# $B = (N_c/4)(1971 - 220 I) r^{-3.5}$

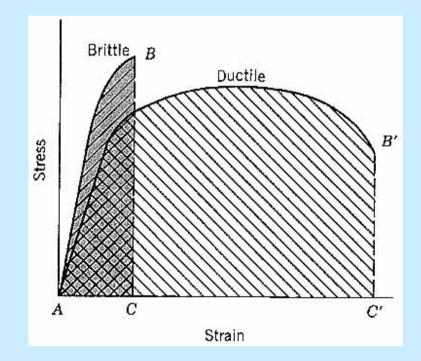
N <sub>c</sub>	average	coordination number
r	bond dis	tance
Ι	ionicity	0 for Group 14 (diamond, Si)
		1 for Group 13/15 (BN)
		2 for Group 12/16 (ZnS)

$$B = \frac{A q^{2} (n-1)}{72 \pi \varepsilon_{0} r_{0}^{4}} \qquad A \qquad Madelung constant n \qquad Born coefficient q \qquad charge r_{0} \qquad bond distance$$

### **Ductility and Brittleness**

Ductility – plastic deformation before fracture Metals – slip, dislocations move easily

Brittleness – no plastic deformation Ceramics – ionic, difficult to slip – covalent – strong bonds



## Toughness

### Toughness

→ energy absorbed by the material up to the point of fracture

 $\rightarrow$  area under the  $\sigma$ - $\epsilon$  curve up to the point of fracture


→ combination of high strength and medium ductility

→ the ability of a material to resist fracture, plus the ability to resist failure after the damage has begun

→a tough metal can withstand considerable stress, slowly or suddenly applied, will deform before failure

→ the ability of a material to resist the start of permanent distortion plus the ability to resist shock or absorb energy

## Toughness



### Hardness

#### Hardness

Resistance to plastic deformation, usually by indentation

Stiffness or temper, or resistance to scratching, abrasion, or cutting

It is the property of a material, which gives it the ability to resist being permanently, deformed (bent, broken, or have its shape changed), when a load is applied.

The greater the hardness of the metal, the greater resistance it has to deformation.

Macro Micro

Nano

### Hardness

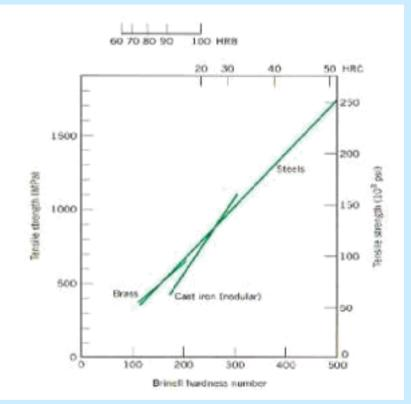
#### Hardness

→ resistance to local plastic deformation

$$\begin{split} \sigma_{TS} &= 3.55.HB \ [MPa] \ (HB < 175) \\ \sigma_{TS} &= 3.38.HB \ [MPa] \ (HB > 175) \end{split}$$

Hardness scale

Mohs scale Rockwell HR Brinell HB Vickers HV Knoop HK Berkovich HV Shore HS (Durometer) 1 – 10, minerals
cone or sphere
10 mm sphere
diamond pyramid
diamond pyramid
diamond pyramid
20° needle



### Mohs scale

### **Friedrich Mohs**

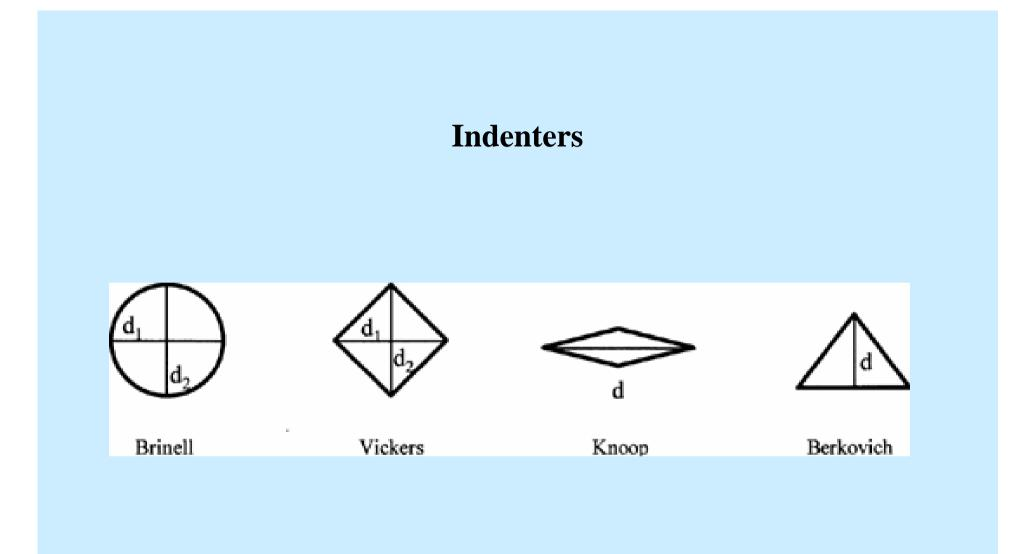
Hardness of minerals, surface scratching nonlinear not suitable for fine-grained, friable, or pulverulent materials

1	Talc
2	Gypsum CaSO <sub>4</sub> .2H <sub>2</sub> O
3	Calcite CaCO <sub>3</sub>
4	Fluorite CaF <sub>2</sub>
5	Apatite Ca <sub>5</sub> (PO <sub>4</sub> ) <sub>3</sub> (OH)
6	Orthoclase KAlSi <sub>3</sub> O <sub>8</sub>
7	Quartz SiO <sub>2</sub>
8	Topaz Al <sub>2</sub> ( $\tilde{SiO}_4$ )(F/OH) <sub>2</sub>
9	Corundum Al <sub>2</sub> O <sub>3</sub>
10	Diamond C

### Rockwell

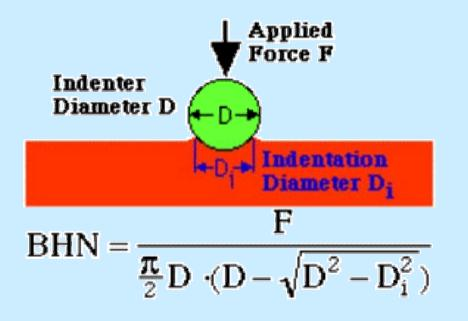
#### Penetration depth of an indenter under a specified load

Rockwell	Indenter	Load, kg	Application
B	<b>B</b> 1.6 mm ball		Soft steel, nonferrous metals
Τ	T <sup>1.6 mm ball</sup>		Thin soft metals
Ν	N 120° diamond (brale)		Hard thin sheet metals
Α	A 120° diamond (brale)		Cemented carbides
R	R 1.6 mm ball		Polymers
С	120° diamond (brale)	150	Hardened metals



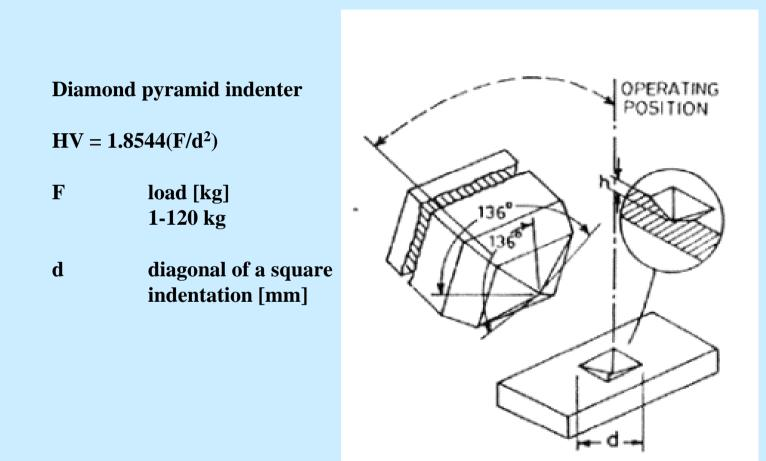
### **Brinell (Germany)**

Diameter of indentation made by a 10 mm ball (hardened steel or WC) under a specified load (500, 1500, 3000 kg) for a specified time (10, 15, 30 s)




HB = the Brinell hardness number F = the imposed load in kg D = the diameter of the sphericalindenter in mm  $D_i = diameter of the resulting indenter$ impression in mm

### Vickers (UK)




A comparison of the deformation around an indentation as a function of the force applied.

For (A), a 100-g load was applied, resulting in a 41-  $\mu$ m-diameter indent, while for (B), a 10-kg load was applied, resulting in a 410-  $\mu$ m-diameter indent.



550X



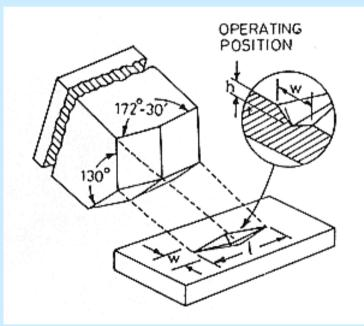
75X

## Knoop (US)

**Diamond pyramid indenter** 

 $HK = 14.2294(F/l^2)$ 

- F load [kg] 1 - 1000 g
- l long diagonal of a rhombohedral impression [mm]



### Berkovich

Triangular diamond pyramid indenter 115°

 $HK = 1.5677(F/d^2)$ 

- F load [kg] 1 - 1000 g
- d long diagonal of a triangular impression [mm]

### Shore (Durometer)

	Figure	1 Hardness			
Polyurethane Elastomers		rdness cales	Conventional Plastics <b>8</b> & Rubbers I		
Papermaking rolls — Metal-forming wiper dies — Solid truck tires — Metal-forming die pads — Idler rolls — Abrasive-handling pads — Silk screen wiper blades — Door seals — Can tester pads — Printing rolls —	95 — 90 — 90 — 60 — 50 — 40 — 30 — 20 —	140	<ul> <li>Acrylics</li> <li>Polycarbonate</li> <li>Nylon</li> <li>Polystyrene</li> <li>Polypropylene</li> </ul>		

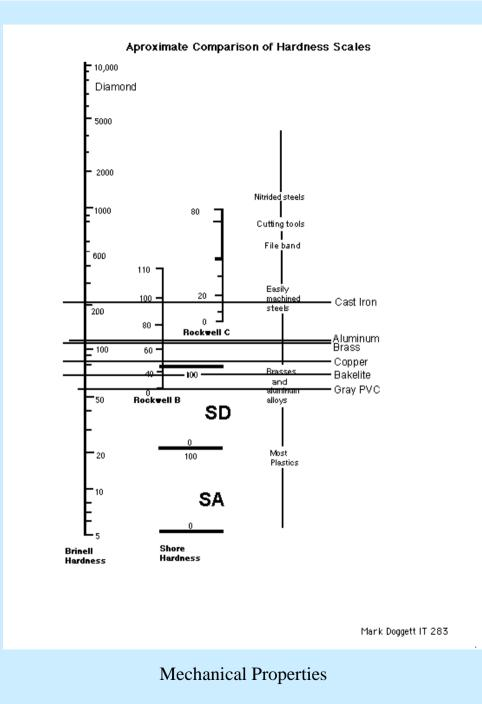
#### Common Applications and Nomenclature for Hardness Tests

Test	Abbreviation	Indenter	Test load (kg)	Application
Brinell	HBW	10-mm ball: tungsten carbide	3000	cast iron and steel
Brinell	HBS	10-mm ball: steel	500	copper, aluminum
Rockwell A	HRA	brale	60	very hard materials, cemented carbides
Rockwell B	HRB	1 16-in. ball	100	low-strength steel, copper alloys, aluminum alloys, malleable iron
Rockwell C	HRC	brale	150	high-strength steel, titanium, pearlitic malleable iron
Rockwell D	HRD	brale	100	high-strength steel, thin steel
Rockwell E	HRE	18-in. ball	100	cast iron, aluminum, and magnesium alloys
Rockwell F	HRF	<mark>1</mark> 16-in. ball	60	annealed copper alloys, thin soft metals
Superficial Rockwell T	30 T	<u>1</u> 16-in. ball	30	materials similar to Rockwell B, F, and G, but of thinner gauge
Superficial Rockwell N	30 N	brale	30	materials similar to Rockwell A, C, and D, but of thinner gauge
Vickers	HV	diamond	10	hard materials, ceramics, cemented carbides
Vickers	HV	diamond	0.5	all materials
Knoop	НК	diamond	0.5	all materials, case-depth determination

Rockwell C Scale	Brinell Hardness	Vickers Hardness	ness Tensile - Strength midic (approx.)		Rockwell C Scale	Brinell Hardness	Vickers Hardness	Tensile Strength (approx.)	
Brale Penetrator	10mm Tungsten Carbide Ball	Pyramidic Diamond			Brale Penetrator	10mm Tungsten Carbide Ball	Pyramidic Diamond		
I SOkgf	3.000kgf	l 0kgf	ksi	kg/mm'	1 S0kgf	3.000kgf	10kgf	ksi	kg/mm
67	1	900	-	-	43	400	423	201	141
66	17 H NZ	865	-	-	42	390	412	196	138
65	739	832	-	-	41	381	402	191	134
64	722	800	-	-	40	371	392	186	131
63	705	772		=	39	362	382	181	127
62	688	746	14	-	38	353	372	176	124
61	670	720	-	-	37	344	363	172	121
60	654	697	-	-	36	336	354	167	118
59	634	674	329	232	35	327	345	163	114
58	615	653	319	224	34	319	336	159	112
57	595	633	307	216	33	311	327	154	109
56	577	613	297	209	32	301	318	149	105
55	560	595	288	202	31	294	310	146	102
54	543	577	279	196	30	286	302	142	99
53	525	560	269	189	29	279	294	138	97
52	512	544	262	184	28	271	286	134	94
51	496	528	253	178	27	264	279	130	92
50	481	513	245	172	26	258	272	127	89
49	469	498	238	167	25	253	266	125	88
48	455	484	231	162	24	247	260	122	85
47	443	471	224	158	23	243	254	120	84
46	432	458	218	153	22	237	248	116	82
45	421	446	212	149	21	231	243	113	80
44	409	434	206	145	20	226	238	111	78

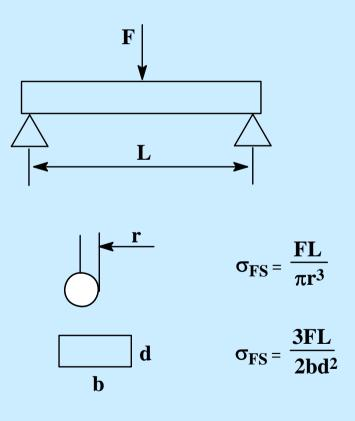
For the source of Rockwell, Brinell and Vickers Hardness data see endnote 4.

28

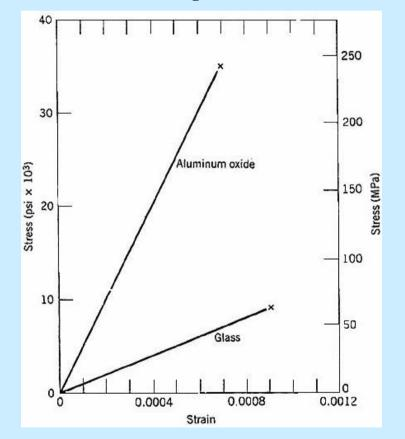


Transverse bend test

 $\sigma_{FS}$  = Flexural strength, Fracture strength, Modulus of rupture



**©** only elastic deformation at room temperature



**\*** voids dominate behavior

 $E = E_0(1 - 1.9P + 0.9P^2)$   $E_0 \qquad \text{elasticity modulus of the nonporous material}$  $P \qquad \text{volume fraction porosity}$ 

 $\sigma_{FS} = \sigma_0 \exp(-nP)$ n,  $\sigma_0$  experimental constants

**&** tension not the same as compression

tensile strength is one-tenth of compressive strength !!!!

**\*** strength determined by the largest flaws, sample size dependent

L. DaVinci: The longer the wire, the smaller the load to fail it.

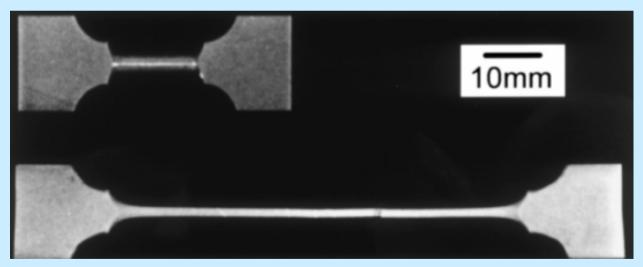
Weibull statistical theory of strength

$$\sigma_{x} = \frac{A}{V^{-n}}$$
A, n materials constants  
V volume of material

### **Superplasticity in Ceramics**

#### ZrO<sub>2</sub>, SiC, Si<sub>3</sub>N<sub>4</sub>, SiYAION

Grain boundary sliding at elevated temperatures, grains wetted with glass phase, viscous fluid acts as a lubricant, equiaxed fine grains solution-precipitation, diffusion



SiAlON 470% elongation

### **Surface Roughness**

 $R_a$  = aritmetic average of the peak-to-valley height of surface asperities [µm]

Profilometer, stylus of finite radius (2, 5, 10 µm) cannot reach the bottom of valleys

True roughness =  $4x R_a$ 

AFM Atomic force microscopy, stylus 100 angstrom

