## Cyanobacteria and their toxins: ecological and health risks

Luděk Bláha, Blahoslav Maršálek and co.

Masaryk University, Faculty of Science, RECETOX & Institute of Botany, Academy of Sciences Brno, Czech Republic


<u>www.recetox.muni.cz</u> <u>www.cyanobacteria.net</u>







Flos Aquae Foundation









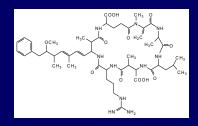
Centrum pro cyanobakterie a jejich toxiny

www.sinice.cz

Centre for Cyanobacteria and Their Toxins

www.cyanobacteria.net



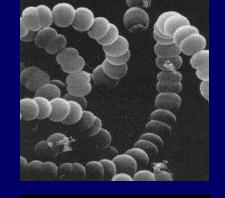






## Blue green algae (CYANOBACTERIA, CYANOPHYTA)

- photosynthetic prokaryota
  - live at various biotops
     (water, soil, ice, rocks, lichens ...)
- cca 3 x 10<sup>9</sup> years old
- formation of the oxygen atmosphere





#### **Cyanobacteria - current problem**

#### **HUMAN ACTIVITIES**

(agriculture, waste waters...)

#### **EU/TROPHICATION**

(=increased concentration of nutrients)

#### **CYANOBACTERIAL MASS DEVELOPMENT**










#### Cyanobacterial water blooms – global problem



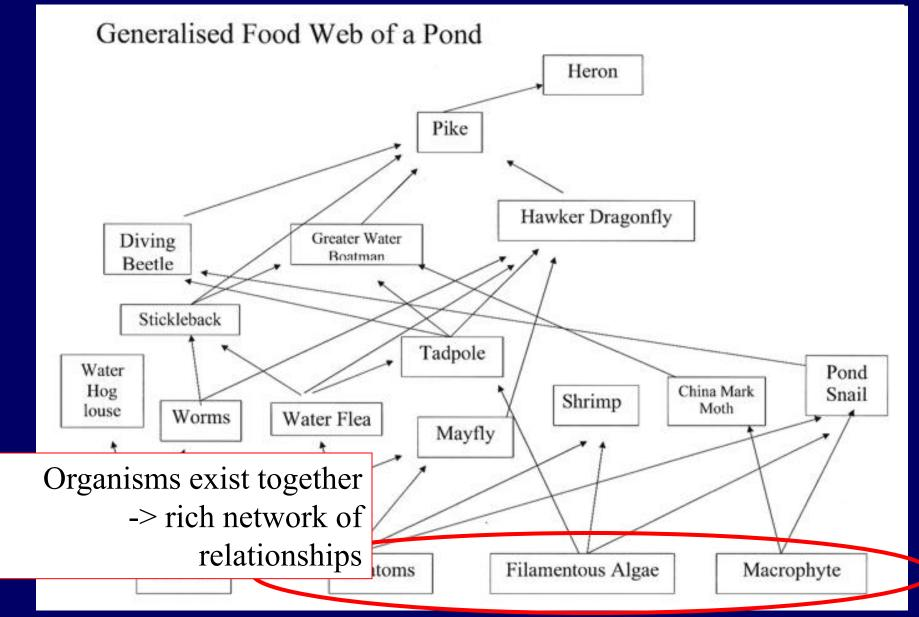
## Talking about "risks" of cyanobacteria

- RISK = probability of the occurrence of HAZARDOUS event
  - "Hazardous events" resulting from eu/trophication of the environment
    - Primary damage to <u>structure</u> and <u>functioning</u> of ecosystems
    - Secondary signs -> ecotoxicity and toxicity

## Ecological "stability"

- Stable and functioning ecosystem
  - Complex and complicated structure (diversity)
  - Many links (food networks) among organisms
    - = ecosystem functioning
      - Including "ecosystem services" to humans: supplies, regulations, cultural / aesthetic, supporting

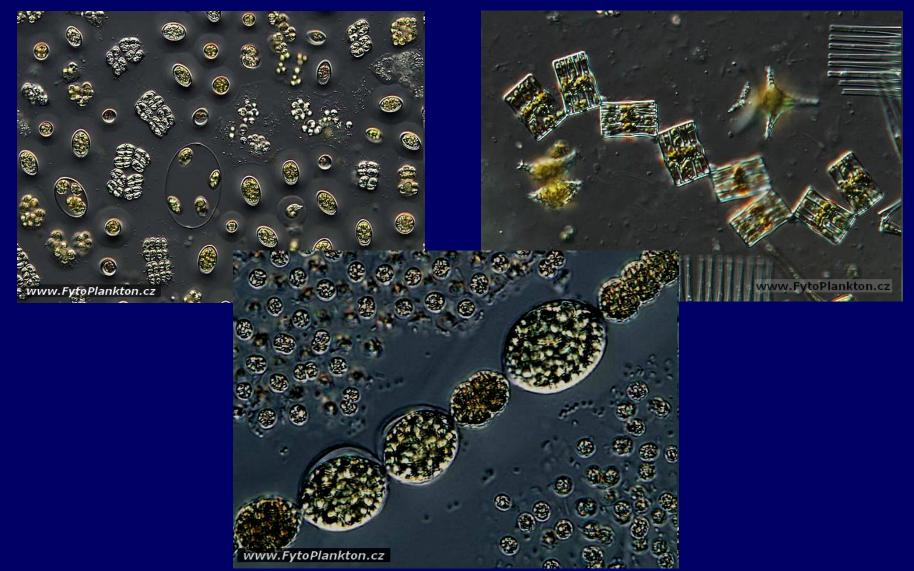
## Complex ecosystem



# Ecological risk 1: Loss of phytoplankton biodiversity

- Anthropogenic changes in the environment (more nutrients - P,N)
  - -> advantage for "some" phytoplankton organisms
- Complex communities replaced with "monoculture" (often Microcystis aeruginosa, Planktothrix sp.)
- "Monocultures" have secondary effects
  - -> changes in hydrochemistry (higher pH, transparency)
    - -> further indirect impacts on other organisms

# Ecological risk 1: Loss of phytoplankton biodiversity



# Ecological risk 1: Loss of phytoplankton biodiversity



## Ecological risk 2: Further ecosystem changes

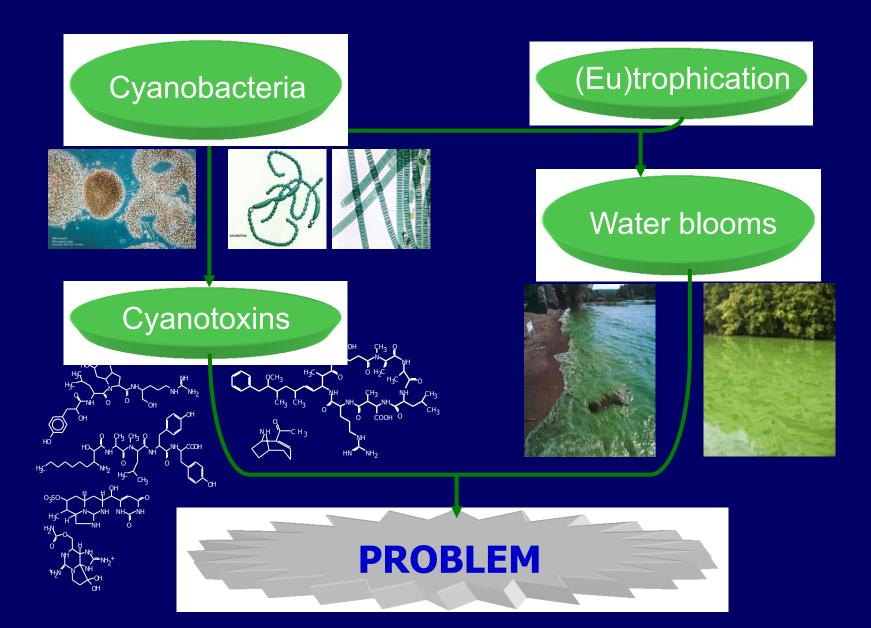
- Phytoplankton -> changes in the whole network
  - Reported examples ...
    - Changes in the consumers communites zooplankton -> fish -> ...
    - Makrophyte disappearance (reed) (shading -> no germination ...)
      - -> macrophytes
      - = substrate for other organisms ...
- New "expansive" species
  - cyanobacterium Cylindrospermopsis raciborskii (?)
- Water blooms = substrate for "associated bacteria"

## Ecological risk 3: Ecysystem catastrophes

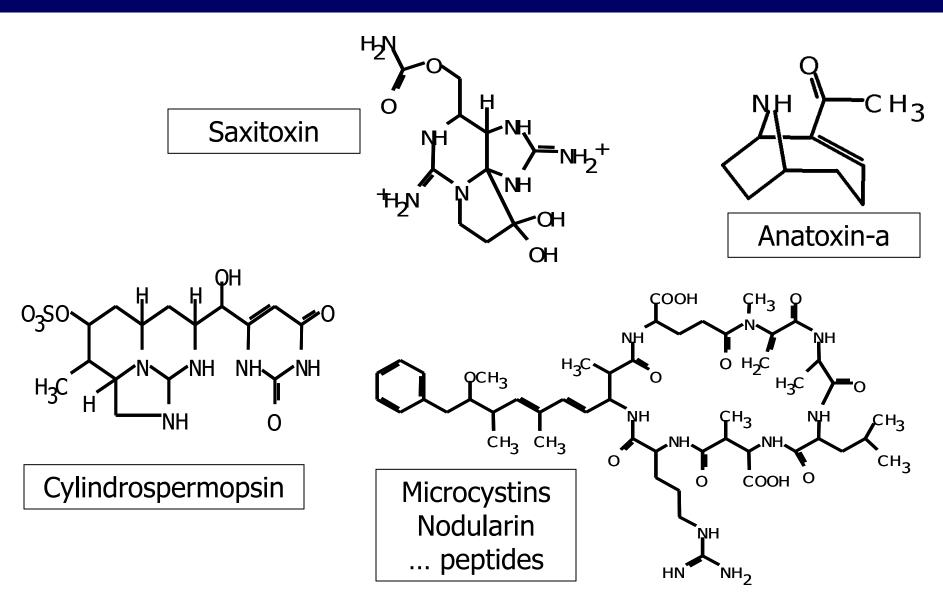
- Sudden disappearance of the producers "monoculture"
   (rapid environmental changes, "infections" by
   viruses/phages) -> Ecosystem collapse
- Seasonal changes
  - Cyanobacterial biomass lysis
    - -> bacterial decay -> loss of O<sub>2</sub>
      - -> anaerobic conditions collapse
  - Deaths of aquatic organisms (fish ...)
  - Pathogens (anaerobic Clostridium botulinum)

## Ecological risk 4: Cyanobacterial **toxins**

- Cyanobacteria evolutionary old and important organisms (atmospheric oxygen)
- G- bacteria (10 mil. Cells / mL)
  - G-: cell walls contain lipopolysaccharides (LPS, similar to E. coli, Salmonella sp...)
- Water blooms
  - several complex problems (see previous slides...)
  - just one of the problems = toxin production



## Selected "known" cyanotoxins



## Categorization of cyanotoxins

#### 1. According to the chemical structure

- cyclic and linear peptids
- alkaloids
- lipopolysaccharides

#### 2. According to biological activity

mechanisms of toxicity

- hepatotoxicity, neurotoxicity, cytotoxicity, irritating, immunotoxicity, genotoxicity ...

TOXIN	STRUCTURE	STRUCTURE VARIATION	LD50* (µg.kg <sup>-1</sup> )	TOXICITY
Microcystin	cyclic heptapeptide	>60	50-1200	hepatotoxicity, tumor promotion, induction of oxidative stress
Nodularin	cyclic pentapeptide	7	50-2000	hepatotoxicity, tumor promotion
Anatoxin	alkaloide	2	200-250	neurotoxicity
Anatoxin-a(S)	methylphospho- ester N-hydroxy- guanine	1	20	neurotoxicity
Saxitoxin	carbamat alkaloid	19	10	neurotoxicity
Cylindrospermopsin	guanidin alkaloid	2	200**	cytotoxicity, target organs: liver and kidney
Aplysiatoxin		2		dermatotoxicity, tumor promotion
Lyngbyatoxin	modified cyclic dipeptide	1		dermatotoxicity, tumor promotion
Lipopolysaccharide				irritate effect

#### **Cyanobacteria** Toxins produced

<u>Anabaena</u> <u>Anatoxins</u>, <u>Microcystins</u>, <u>Saxitoxins</u>, LPS's

Anabaenopsis Microcystins, LPS's

Anacystis LPS's

Aphanizomenon Saxitoxins, Cylindrospermopsins, LPS's

Cylindrospermopsis Cylindrospermopsins, Saxitoxins, LPS's

Hapalosiphon Microcystins, LPS's

*Lyngbia*Aplysiatoxins, Lyngbiatoxin-a, LPS's

*Microcystis* Microcystins, LPS's

*Nodularia* Nodularin, LPS's

*Nostoc* <u>Microcystins</u>, LPS's

Phormidium (Oscillatoria) Anatoxin, LPS's

Planktothrix (Oscillatoria) Anatoxins, Aplysiatoxins, Microcystins, Saxitoxins, LPS's

Schizothrix Aplysiatoxins, LPS's

Trichodesmium yet to be identified

*Umezakia* <u>Cylindrospermopsin</u>, LPS's

#### THE COMPARIOSON OF TOXICITY OF THE NATURAL TOXINS

(i.p. injection, acute rat test, LD50 in μg/kg)

Bacteria-cyanobacteria- animals- fungi- plants

Amanita phalloides
Amanita muscaria
Aphanizomenon flos-aquae
Anabaena flos-aquae
Microcystis aeruginosa
Nodularia spumigena
Clostridium botulinum
Clostridium tetani
Naja naja
Chondrodendron tomentosum
Strychnos nux-vomica

fungus 5	500
fungus 11	00
cyano	10
cyano 2	20
cyano 4	43
cyano !	50
bacteria	0,00003
bacteria	0,0001
snake 2	20
plant !	500
plant 20	00



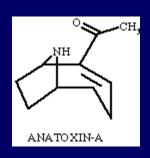


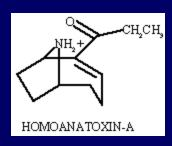


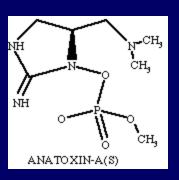


## Anatoxin-A, Anatoxin-A(S)

- neurotoxic alkaloids
- produced by a number of cyanobacterial genera including Anabaena, Oscillatoria and Aphanizomenon.
- LD50s from 20 μg kg-1 (by weight, I.P. mouse) making them more toxic than microcystins.





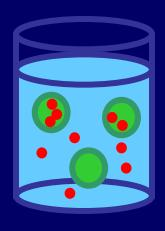


#### SAXITOXINS

- neurotoxic alkaloids
- also known as PSP's paralytic shelfish poisons due to their accumulation in seafood
- Produced by marine dinoflagellates and cyanobacteria (but also in others such as Aphanizomenon sp.)
- Number of STX variants exist

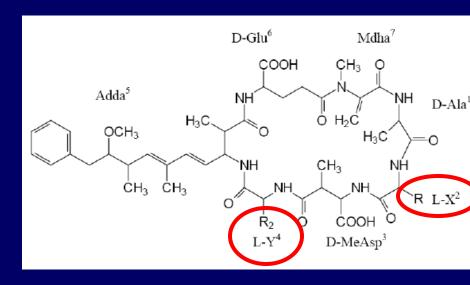
#### **MICROCYSTINS**

- The most studied and most important
- Produced and present inside cells:
  - Intracellular:
    - up to 10 mg/g d.w. of biomass
       1% dw -> tons / reservoir
  - Extracellular (dissolved): up to 10 ug/L
- Stable in water column, bioaccumulative (?)



#### **MICROCYSTINS**

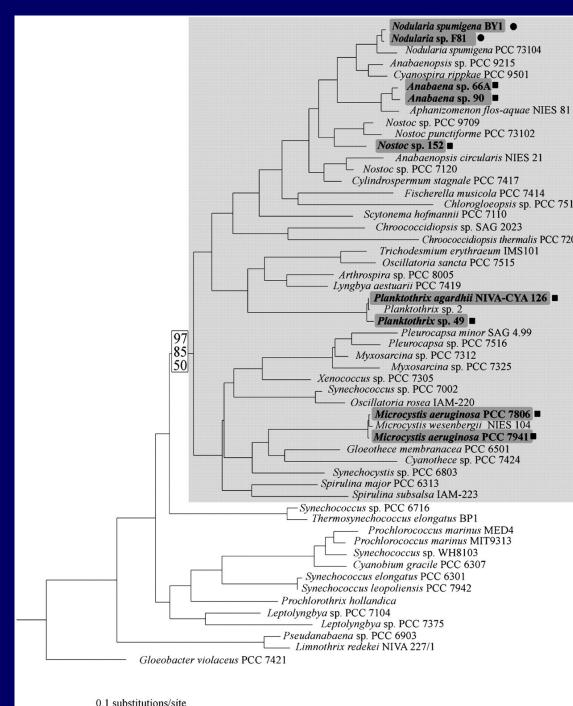
- Inhibit regulatory protein phosphatases
  - -> tumor promoter
  - -> hepatotoxic



- 70 variants: MC-LR only considered by WHO
  - chronic TDI: 0.04 ug/kg b.w.
  - drinking water guidline recommendation: 1 ug/L
- Highly toxic to mammals and humans
- Ecotoxicology? Natural function?

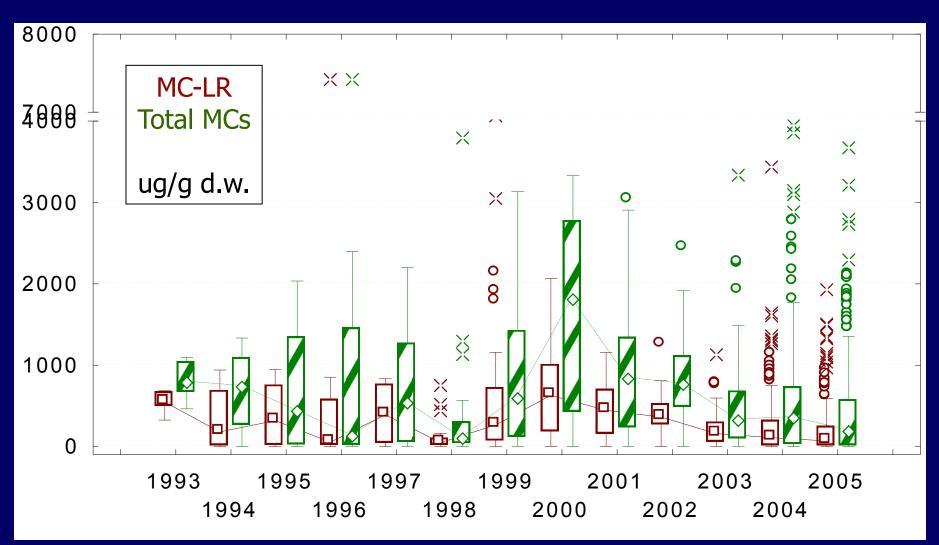
## Microcystin synthesis

- Non-ribozomal polyketide synthetases
- Evolutionary old genes
  - Why remained?
- Horizontal gene transfer



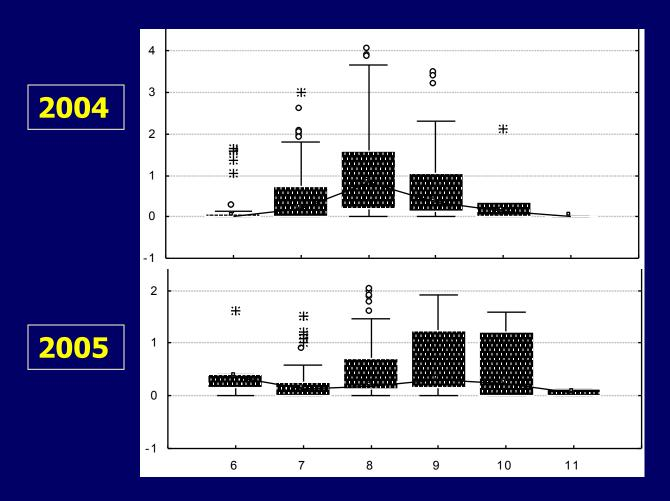
## Microcystins in the Czech Rep.

(Water bloom biomass concentrations ... up to several mg/g dry weight)

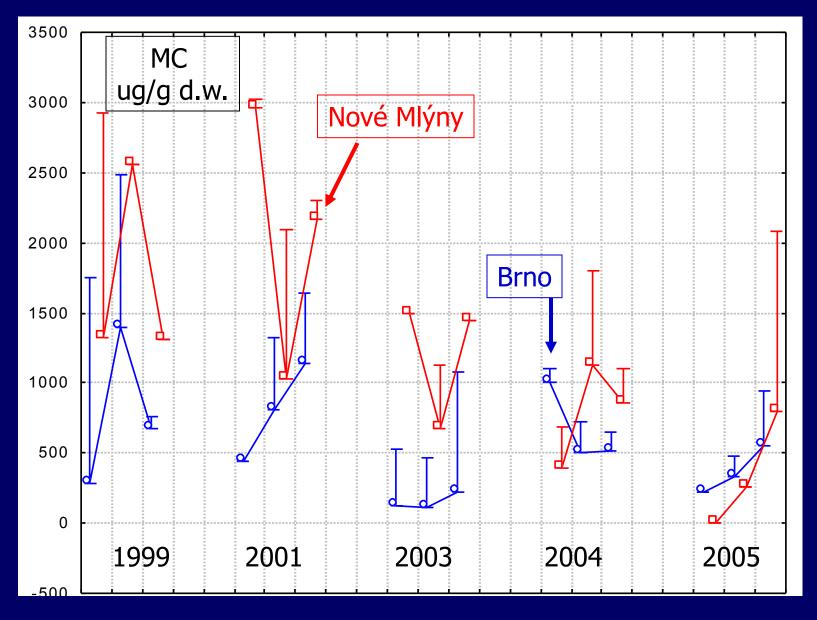


## Seasonal variability

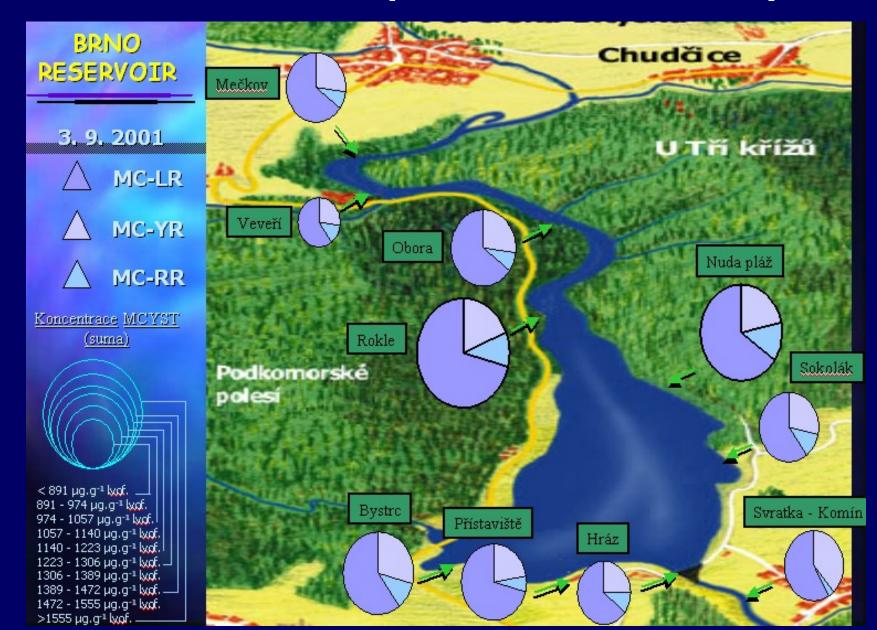
 dissolved microcystins in the C.R. (water concentrations)



### Reservoir seasonal data




## Reservoir spatial variability




## Microcystins

### HUMAN HEALTH RISKS

## **EXPOSURE ROUTES**

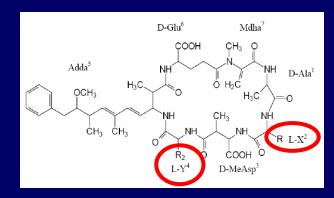


## **EXPOSURE ROUTES**



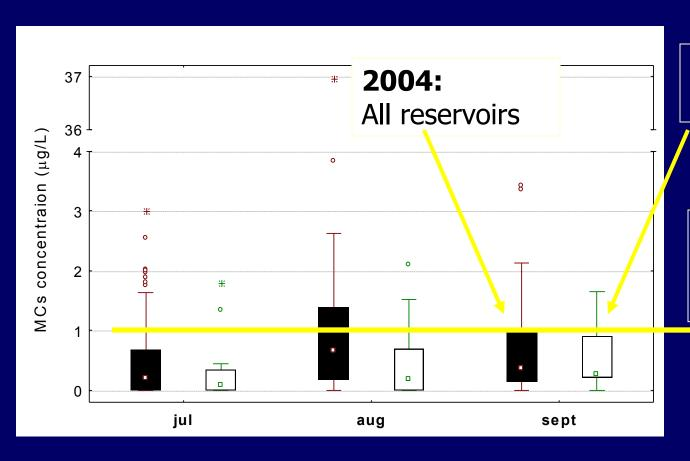
### MICROCYSTINS

... brief reminder ...



- 70 structural variants:
  - MC-LR only (about 30-50% of MCs) considered by WHO
- Human chronic TDI: 0.04 ug/kg b.w. daily
  - drinking water guidline recommendation: 1 ug/L (usually accepted in national laws worldwide, incl. Czech Rep.)
- High toxicity safety risks: manipulation regulated
   United Nations Bacteriological and Toxin Weapons Convention
   Czech Rep. Law no. 281/2002 Sb. and 474/2002 Sb.

## MCs in drinking water reservoirs



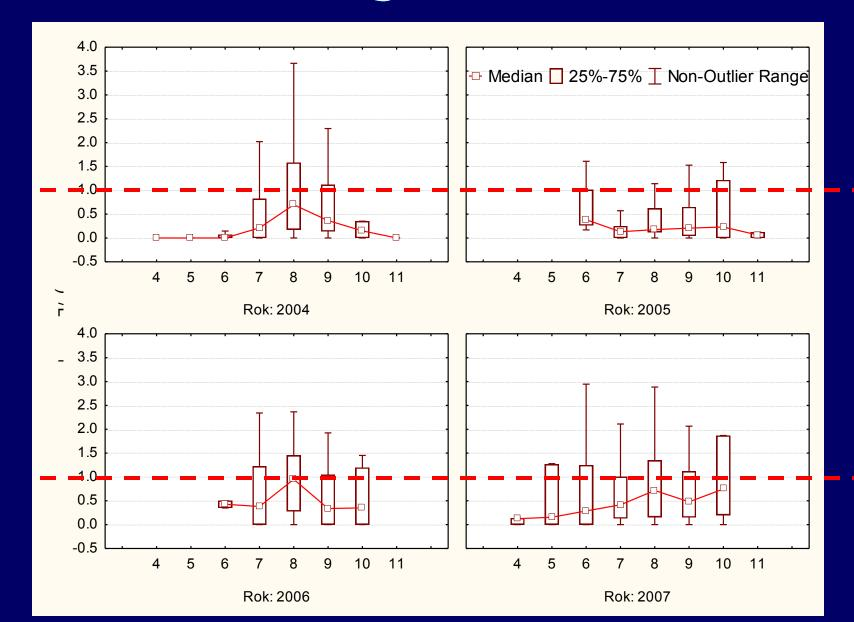
2004: 27 DW reservoirs

WHO recom. for tap waters 1 ug/L

Tap waters up to 8 ug/L (1999)

Bláha & Maršálek (2003) Arch Hydrobiol

## MCs in drinking water reservoirs



# "TOP" MCs in waters (Czech Rep. 2004-7)

Lokalita	Datum odběru	MC [ug/L]
Velké Žernoseky (pískovna)	1.8.2004	37.0
Nechranice	31.7.2004	19.0
Dubice, Česká Lípa	8.9.2004	15.1
Prostřední, Lednice	6.9.2005	18.7
Lučina	19.7.2005	17.3
České údolí VN	8.8.2005	9.3
Plumlov	15.8.2006	24.8
Dalešice	14.7.2006	16.3
Hracholusky	21.8.2006	16.3
Nechranice	26.7.2007	29.8
Skalka	22.8.2007	19.9
Novoveský	2.10.2007	16.3

### Risks of MCs in drinking water supplies

2 8					
concentration o dissolved MC	20% daily intak of dri		100% daily intake from sources of drink.w.		
ratio ed l	child (25kg)	adult (70kg)	child (25kg)	adult (70kg)	
MC MC	dose MC(µg.kg = 1 live wt. day = 1) <b>HI</b>	dose MC(µg.kg = 1 live wt. day = 1) <b>HI</b>	dose MC(µg.kg = 1 live wt. day = 1) <b>HI</b>	dose MC(µg.kg = *live wt. day =*) <b>HI</b>	
median	0.0015	0.0005	0.0075	0.0027	
<b>0.205</b> μg/L	0.038	0.014	0.189	0.067	
extreme	0.1272	0.0454	0.6359	0.2271	
<b>17.27</b> ug/l	3.180	1.136	15.898	5.678	

- SIGNIFICANT HEALTH RISKS EXIST!
- To minimize risk
  - Addopt appropriate technologies and treatments
  - Establish routine monitoring of MCs during the season

### Accumulation of MCs in fish



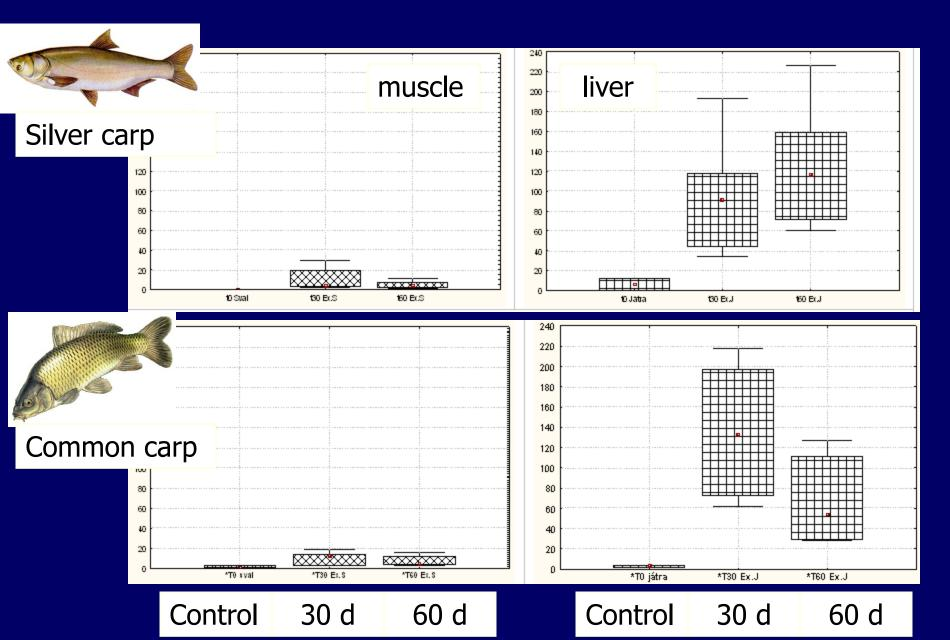
Silver carp



Common carp

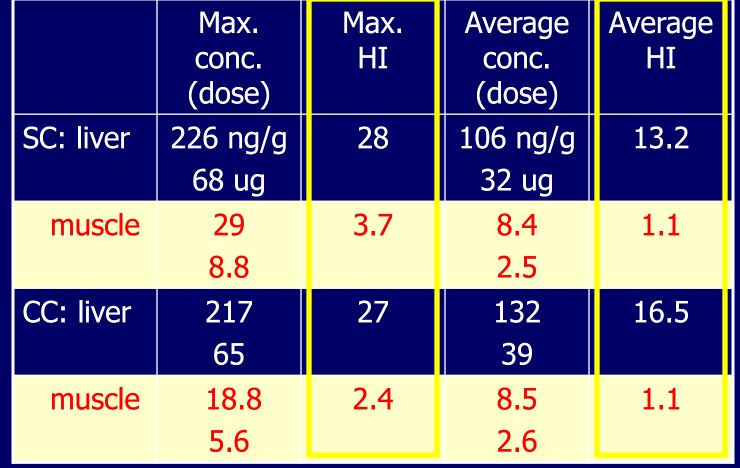


### Accumulation of MCs in fish



### Risk of MCs in edible fish







100% of food from the contaminated source avg. person: 60kg, food - 300g

TDI: 0.04 ug/kg/day

### MCs in fish [ng/g f.w.] (Czech Republic reservoirs, 2008)

	Li	Muscle	
	Average	Maximum	
Pike perch	15.6	22.7	0
Amur	2.02	6.1	0
Carp	0.57	1.8	0
Catfish	0	0	0
Silver salmon	4.14	9.5	0

Exposure to MCs from fish
 Less (if any) significant health risks

#### RECREATIONAL EXPOSURE

#### Contact dermatitis

non-specific (!!!!)
responsible agents
(? MCs, LPS?)



### Lipopolysaccharides?

Pyrogenicity of LPS

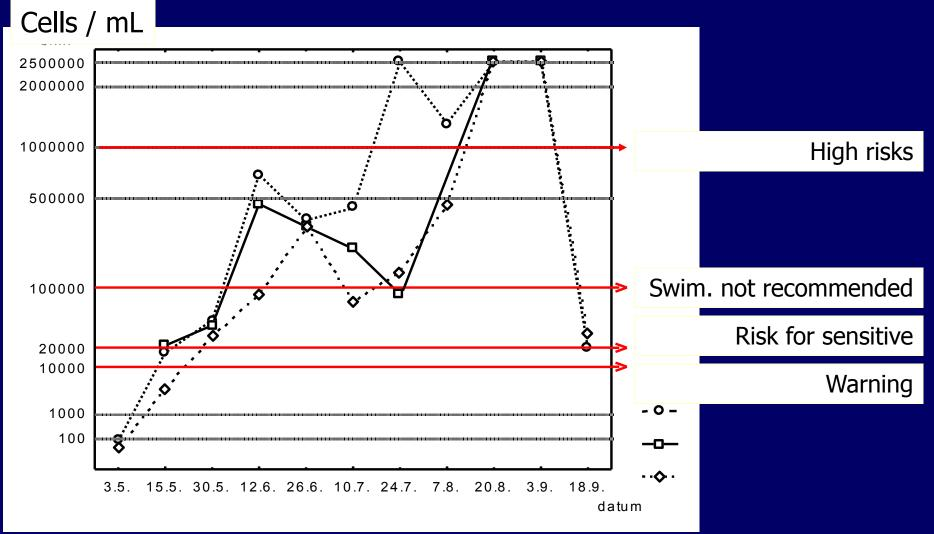
significant in water blooms

(less in lab cultures)

Endotoxin activity (EU mg<sup>-1</sup> d.w.) (EU mg<sup>-1</sup> LPS) Sample Green alga P. subcapitata 0 0 Cvanobacterial culture 301 P. agardhii 35 456 A. flos-aquae 426 38 399 M. aeruginosa 257 36 809 T. variabilis 2 5 1 8 270 848 Water bloom Planktothrix sp. 61 46 959 918 118 7 895 Aphanizomenon sp. M. aeruginosa 799 199 895 989 449 576 Microcystis sp. 48 699 277 Anabaena sp. Heterotrophic bacteria E. coli 14 692 1 347 959 1 702 K. intermedia 239 770 P. putida 11 392 1 294 592 P. fluorescens 55 6 669

Bernardová et al. 2008 J Appl Toxicol

# Toxic cyanobacteria in recreational reservoirs (WHO approach - "preliminary caution")



#### RECREATIONAL EXPOSURE


Contact dermatitis

non-specific (!!!!)
responsible agents
(? MCs, LPS?)



Toxins enter the body

(MCs risk assessment possible)



### Risks of MCs: recreational exposure (US EPA R.A.methodology)

	7 days per year (ch			chronic exposure)		1 day acute exposure			
	Guidance level 2		Guidance level 3		Guidance level 2		Guidance level 3		
	100 000 cells/mL		2 000 000 cells/ml		100 000 cells/mL		2 000 000 cells/ml		
	child	adult	child	adult	child	adult	child	adult	
	(25kg/80ml.h <sup>-1</sup> )	(70kg/50ml.h <sup>-1</sup> )	(25kg/80ml.h <sup>-1</sup> )	(70kg/50ml.h <sup>-1</sup> )	(25kg/80ml.h <sup>-1</sup> )	(70kg/50ml.h <sup>-1</sup> )	(25kg/80ml.h <sup>-1</sup> )	(70kg/50ml.h <sup>-1</sup> )	
	MC dose (µg.kg ="bw.day=")	MC dose (µg.kg ="bw.day=")	MC dose (µg.kg = 1bw.day = 1)	MC dose (µg.kg = 1bw.day = 1)	MC dose (µg.kg =1bw.day=1)	MC dose (µg.kg ="bw.day=")	MC dose (µg.kg =1 bwv.day =1)	MC dose (µg.kg =1bw.day=1)	
biomass-bound MC	н	н	н	н	HI	н	н	HI	
median	0.00019	0.00004	0.00389	0.00087	0.01013	0.00226	0.20268	0.04524	
concentration	0.005	0.001	0.097	0.022	0.253	0.057	5.067	1.1310	
<b>348</b> μg/g dw									
extreme	0.00220	0.00049	0.04406	0.00984	0.11488	0.02564	2.29757	0.51285	
concentration	0.055	0.012	1.102	0.246	2.872	0.641	57.439	12.823	
<b>3945</b> μg/g dw									

- Recreation exposure
  - -> significant risks of MCs

### Summary I - MCs and the health risks

- MCs present in 80-90% of reservoirs
- High MCs concentrations
- All exposure routes pose significant health risks under certain scenarios
  - ! Recreation, Drinking water

(MCs accumulated in fish - less important)

### **Cyanobacterial** EKOtoxicity?


- Isolated microcystins many toxicological studies
- HOWEVER: Water blooms are more than microcystins
  - complex mixtures of many compounds (toxins, lipopolysaccharides, non-toxic components...)
  - ? accumulated toxicants (metals, POPs ???)

Many studies:

tested complex water blooms BUT interpreted as "MCs"

## Ecotoxicity of <u>WATER BLOOMS</u> to bacterioplankton

- highly relevant question (MCs are evolutionary old ... as well as bacteria)
- only few studies in general low toxicity observed



## Ecotoxicity of WATER BLOOMS to algae (phytoplankton)

- Algae = competitors to cyanobacteria
  - limited data
  - weak direct toxicity only at high (nonrelevant) concentrations
  - some studies indicate allelopathy between cyanobacteria & algae (*inhibition of growth, specific effects on dormant stages*)

### Ecotoxicity of WATER BLOOMS to zooplankton

- invertebrates **lower sensitivity** than vertebrates
- variable sensitivity of different (even closely related) invertebrate species
- one of the first hypotheses: "MCs are against predators" (not confirmed - several contras…)

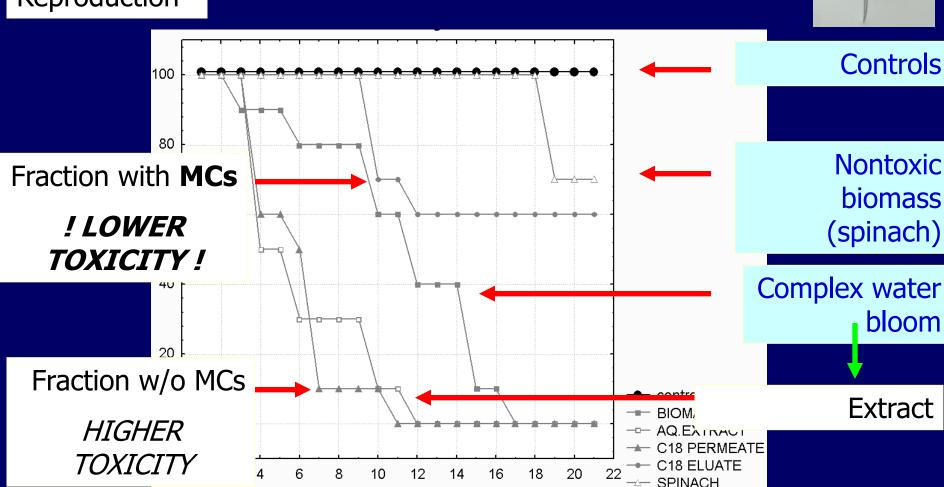
BUT: zooplankton prefers nontoxic strains during feeding (? -> indirect effects on development of toxic blooms ?)



### Ecotoxicity of cyanobacteria







time (day)

## Ecotoxicity of <u>WATER BLOOMS</u> to fish and amphibians

- Many studies ... toxin accumulations
  - + several effects observed (histhology, biochemistry...)
- ! Indirect effects (pH changes, oxygen content) more important in toxicology!




### Ecotoxicity of WATER BLOOMS to birds

- deaths documented (with toxins in bird tissues)
- limited number of controlled experiments
  - low direct toxicity to model birds

! Water blooms stimulate effects of other agents (lead toxicity, immunosupressions)






### Summary II - Ecotoxicological risks

- Only MCs studied (... results disputable ...)
- In general: Lower importance of "known" isolated toxins (such as MCs)

! Complex bloom effects are more important!



### ... emerging toxins

#### Cylindrospermopsin (CYN)

	MC	CYN
LD50 (acute oral toxicity)	<b>6000</b> μ <b>g/kg</b>	<b>5000</b> μ <b>g/kg</b>
NOAEL	<b>40</b> μ <b>g/kg/den</b>	30 μg/kg/den
TDI	<b>0.04</b> μ <b>g/kg</b>	<b>0.03</b> μ <b>g/kg</b>
Limit pro pitnou vodu	<b>1</b> μ <b>g/L</b> *	1 μg/L * * 15 μg/L * * *

- discovered in tropics (Australia, Florida, New Zealand ...)
- now reported from Europe ... including C.R.

Risks of both MCs and CYN are comparable (CYN not regulated, concentrations unknown...)

#### Cylindrospermopsin in the C.R.

+			
	nádrž / odběr	tax. složení vodního květu	CYN (µg/L)
	**********	*****	ELISA
_	Dubice		
	Daoice		
	2007-08-27	Apahnizomenon flos-aquae var. klebahnii 5%,	
	2007-00-27	Limnothrix redekei 70%, Planktothrix sp. 5%,	
		Microcystis sp. 15%, Anabaena lemmermannii	3.135±0.003
		Microcysus sp. 1570, Anabaena lemmermanim	
_	3.67.4		
	Máchovo jezero		
	2222 22 22		
	2007-07-30	Aphanizomenon gracile 10%, Aphanizomenon sp. (10%),	
		Microcystis sp. 30%, Aphanocapsa sp. 10%,	0.470±0.032
		Oscillatoriales 20%, Aphanothece sp., Anabaena sp.	0.170=0.038
_			
	Svět		
	DAC!		
	2007-07-25	Aphanizomenon flos-aquae var. klebahnii 5%, Anabaena	
	2007 07 25	flos-aquae 40%, Anabaena planctonica 50%,	
		nos-aquae 4070, Anabaena pranctonica 5070,	0.061±0.010

Cylindrospermopsis raciborskii

Bláhová et al. 2008 Toxicon

### How to manage toxic blooms?

```
Limit nutrient sources (upstream)
                           in the reservoir
```

- Cyanocides (chemical, natural e.g. Humic acids)
- Flocculants Al(OH)<sub>3</sub>
- Biological control (... planktophagous fish)
- Others (mechanical removal, ultrasonic ...)

### How to manage toxic blooms?

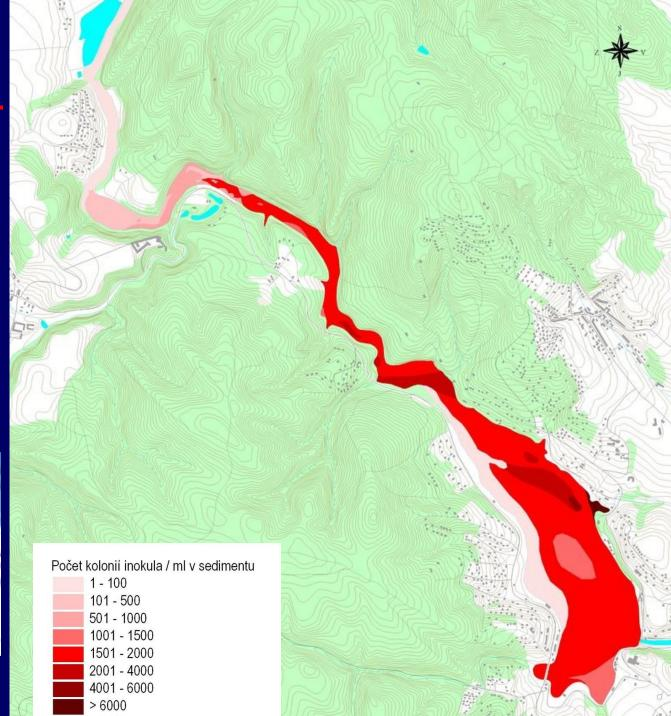
## No ideal and universal approach exists

- combinations of methos
- locality-specific approach

**Example**Brno reservoir

sources of
cyanobacteria
(colonies
in sediment)

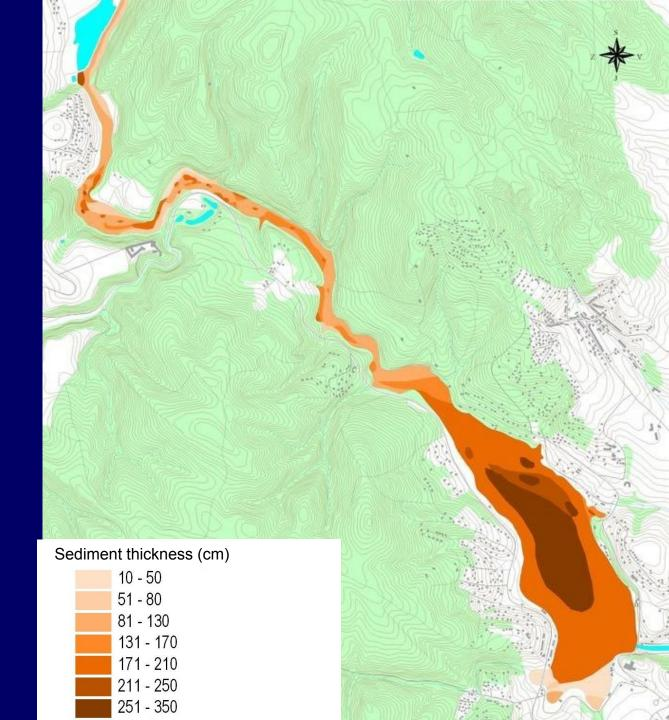




### **Sources of nutrients**

... in the reservoir

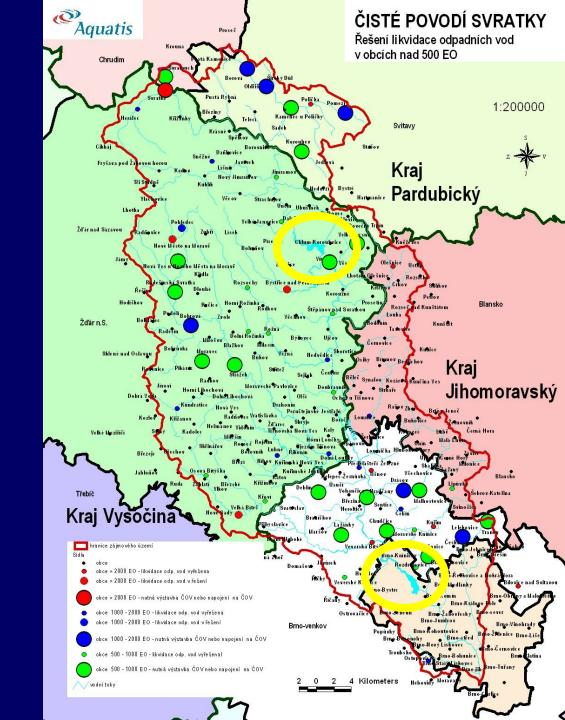
(sediments up to 3 m thickness)



### **Sources** of nutrients

... upstream

- several small towns & villages (no WWTPs)



#### **CONCLUSIONS**

 Eutrophication causes complex risks with complicated management

#### 1) Ecological risks

- Loss of diversity ... followed by losses of functioning
- Secondary changes in the environment
  - hydrochemistry (pH, O<sub>2</sub>)
  - loss on natural habitats (makrophytes...)
  - new conditions (associated bacteria patogenic ?)
- Susceptibility to catastrophes
- Direct ecotoxicity of individual (known) cyanotoxins seems to be less important

#### **CONCLUSIONS**

#### 2) HEALTH RISKS OF CYANOTOXINS

- **Lower importance** known toxins (MC) in food chains (fish)
- MC in drikning water higher costs needed for management and control
- Important risk recreation!

- New and less explored risks
  - new toxins (and their mixtures) LPS, CYN ...
  - water blooms as "sorbents" of other toxins (metals, POPs)