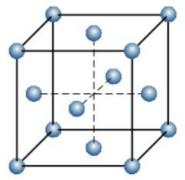
HW 3	Inorganic Materials	Name:	
	Chemistry		
Points:	C7780	Date due:	December 17
Max. 100 points	Fall 2019		

1. (15 pts) In the manganese(II) oxide, the Mn^{2+} ions occupy the octahedral holes in the cubic close packed structure of oxides.

a. Describe the splitting of the d-orbitals and assign symmetry labels (draw energy level diagram).

b. Assuming the oxide ligand to be a weak field ligand, populate the d-orbitals with electrons.
c. The total spin of the Mn²⁺ is ______ and its multiplicity is ______.

2. (15 pts) The unit cell for a cubic close-packed (ccp) metal is shown below. Label atoms A, B or C to identify the close-packed layers they belong to.

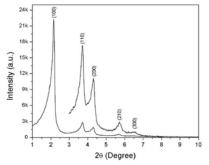


3. (**15 pts**) Zeolite A (LTA) displays a single peak in the ²⁹Si MAS NMR spectrum at 89 ppm and has a Si/Al ratio of 1. Explain these observations.

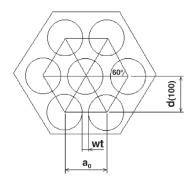
4. (**15 pts**) Zeolite A (Ca form), when loaded with platinum, has been found to be a good catalyst for the oxidation of hydrocarbon mixture. If the mixture contains branched chain hydrocarbons, these do not react. Describe a possible reason to explain these observations.

5. (**40 pts**) Calculate the wall thickness of a hexagonal MCM-41 mesoporous material, assume that it possesses cylindrical pores.

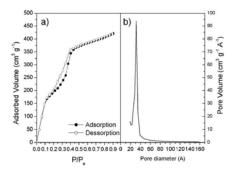
a) First, calculate the d(100) = interplanar distance in the (100) plane from the XRD diffractogram. CuK α radiation was used with $\lambda = 1.542$ Å. Diffraction maximum was found at 2.14 °2 θ .



b) Now, derive the formula relating the interplanar distance d(100) to the hexagonal mesoporous parameter a_0 and calculate its value.



c) Derive the formula relating the diameter D_p of a pore to specific surface area SA (870 m²/g) and total pore volume V_p (0.683 cm³/g). Assume cylindrical pores.



d) Finally, calculate the wall thickness (*wt*) of MCM41 material.