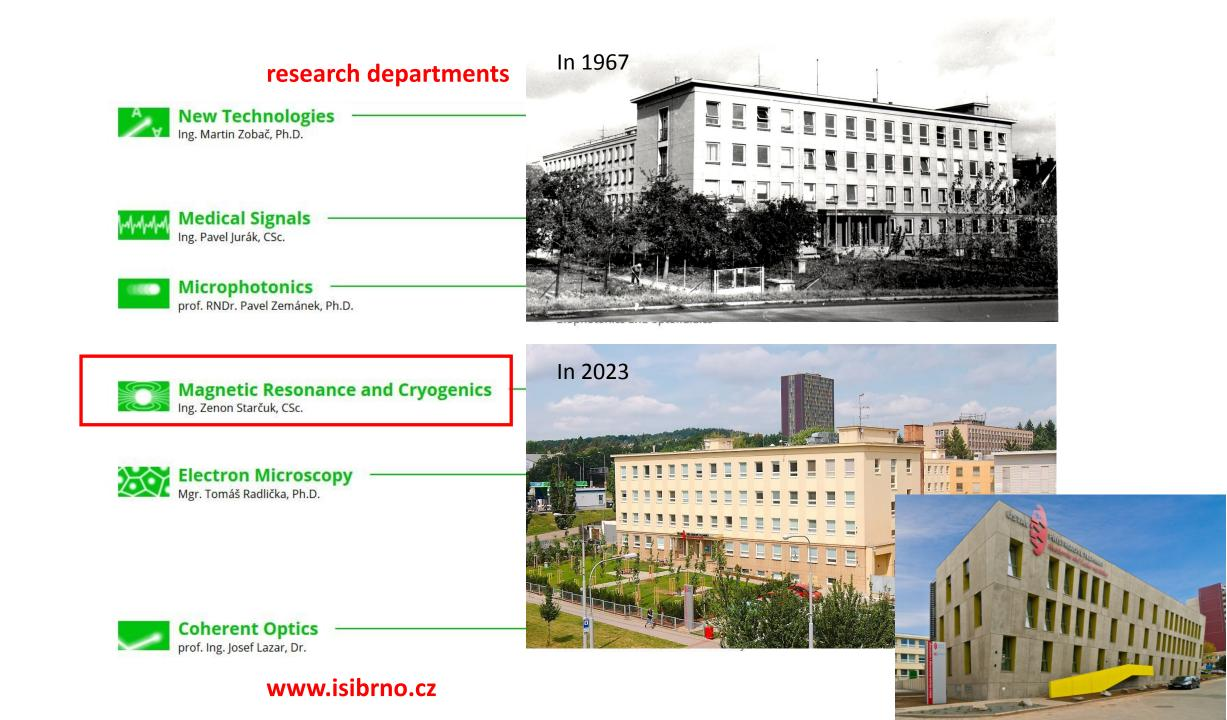


Turbulent convection

Michal Macek michal.macek@isibrno.cz

Group of Cryogenics and Superconductivity The Czech Academy of Sciences Institute of Scientific Instruments Pr MUNI: F3250 - Moderní témata fyziky kondenzované fáze :: 30.11.2023





Ústav přístrojové techniky Akademie věd České republiky nabízí studentům placené stáže v průběhu letních prázdnin. Více informací <u>zde</u>:


https://www.isibrno.cz/cs/letni-staze-na-upt-v-roce-2022

Získané zkušenosti a kontakty lze využít i pro formulaci a zpracování tématu závěrečné bakalářské či

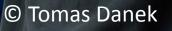
Cryogenics at ISI CAS Brno

UPI

Dny otevřených dveří



© Tomas Danek




 \mathbb{C}


Heat Transport at Low Temperatures (~5K)

Heat transport by Radiation

Emister apparatus (far-field regime)



EWA apparatus (near-field regime)



Heat transport by Convection

ConEV apparatus (Rayleigh-Bénard convection)



PRL 109, 224302 (2012), PRB 99, 024511 (2019)

... discussed in detail today

Outline of Lecture

1. Basic aspects

- [1 a] Heat Transport
- [1 b] Turbulent Flows
- [1 c] Helium ⁴He
- 2. Experiments in Brno: Classical turbulent Rayleigh-Benard convection
 - [2 a] Nu(Ra) Heat transport efficiency
 - [2 b] Re(Ra) Dynamics of coherent structures (wind)
- 3. New research directions
 - [3 a] Attractors in RBC
 - [3 b] Modulated Convection and Rotation
 - [3 c] Visualization of ⁴He flows metastable molecular excimers
 - [3 d] Classical and Quantum heat transfers analogies

Basic Heat transport mechanisms: Recall...

• <u>1.</u> ?

• <u>2.</u> ??

• <u>3.</u> ???

Basic Heat transport mechanisms: Recall...

• <u>**1. Radiation (everywhere, including vacuum)</u>: Stefan-Boltzmann's law: \vec{q} = \sigma \epsilon T^{4} \vec{n}</u>**

 σ black-body constant ε surface emissivity

• <u>2. Conduction (all matter: solid bodies or motioniess manage</u> Fourier's law: $\vec{q} = -\lambda \vec{\nabla} T$ λ microscopic conductivity

<u>3. Convection (in flowing matter):</u>

- <u>depends on structure of the material</u> (molecular/crystal lattice,...)

"Fourier-like law": $\vec{q} = -\lambda^* \vec{\nabla} T$


 λ^* effective conductivity

- depends on the nature of the flow field

(laminar/turbulent)



Turbulence



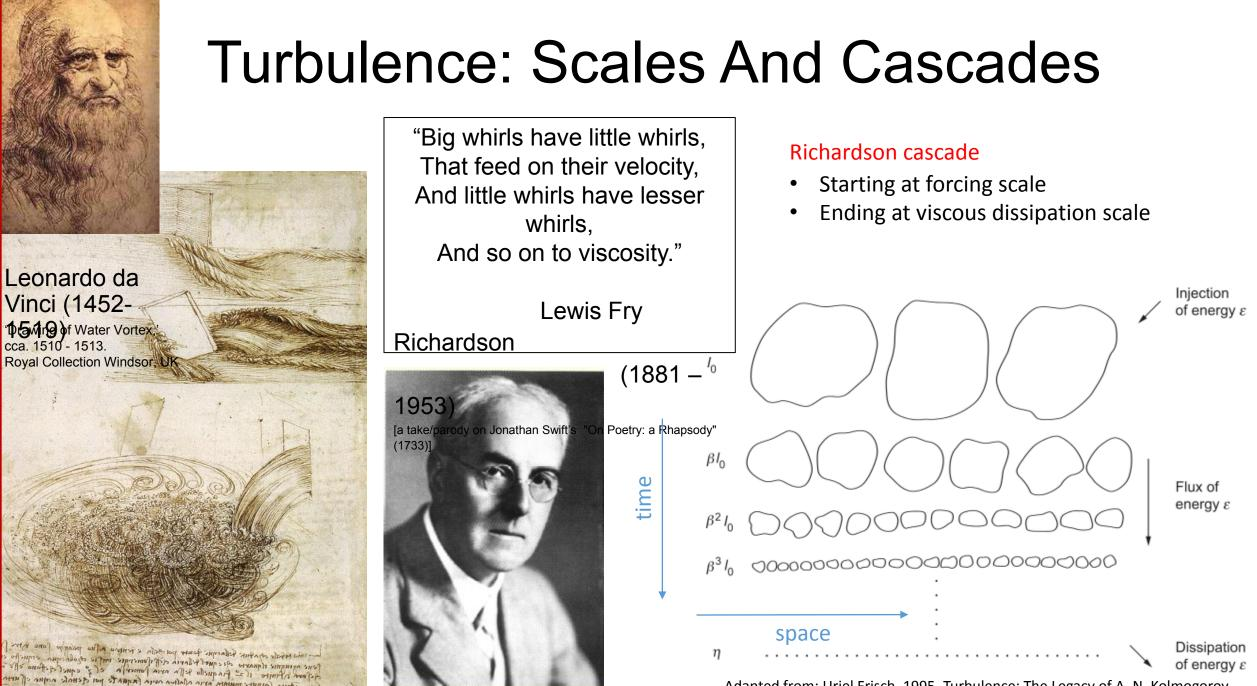
'Mount Fuji viewed from the sea,' from One Hundred Views of Mount Fuji, ca. 1834. British Museum

Katsushika Hokusai (1760-1849)



Vincent van Gogh (1853-1890) 'Starry Night' 1889. MoMA, New York

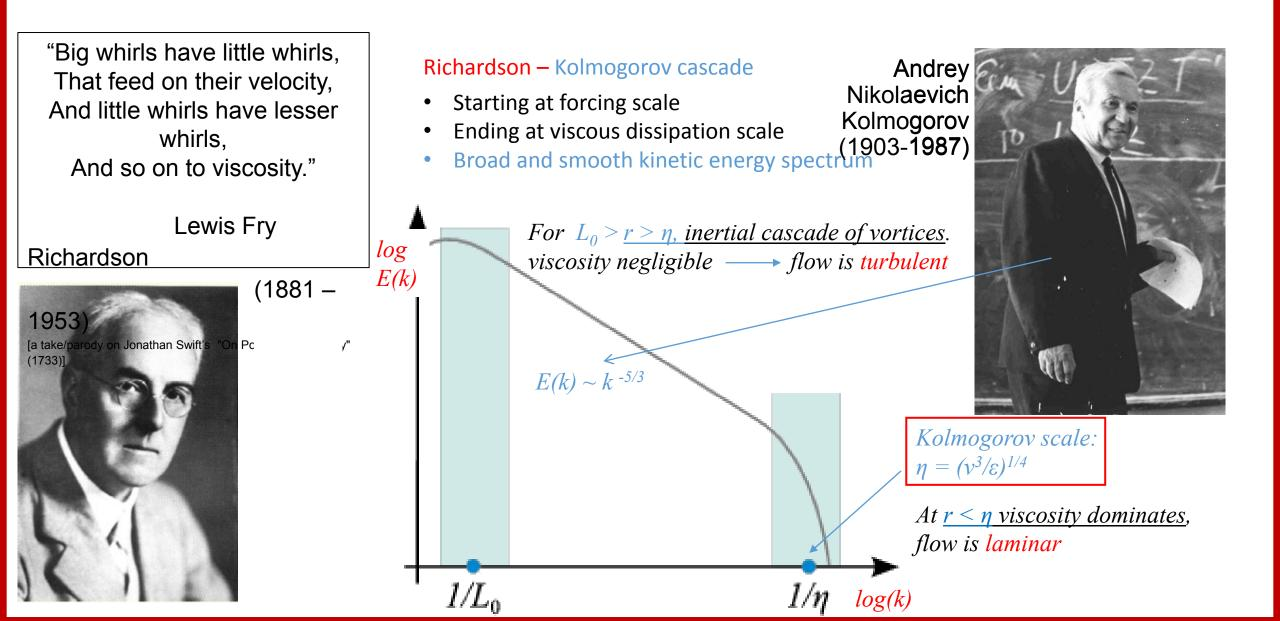
Mar Mar W



defant istingto 112 fraguello sella aria fumería 212 cyust estano (any program (anyor mutation area allation anda (aday to bas dettale value acquilly not auto unter chander & note hypine to and unter

Adapted from: Uriel Frisch. 1995. Turbulence: The Legacy of A. N. Kolmogorov.

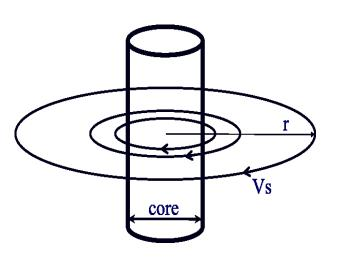
Turbulence: Scales And Cascades



Characteristic scales of turbulence in Nature



Maelstrom, Saltstraumen, Norway



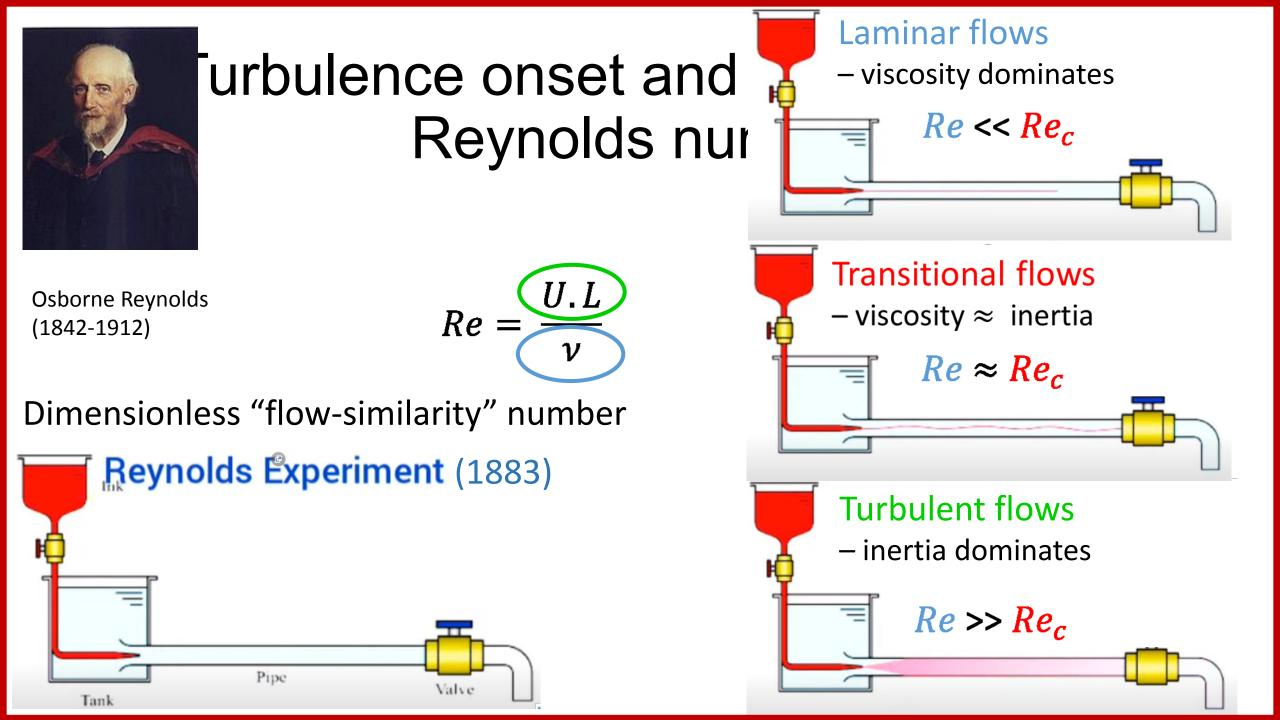
Quantum vortex in superfluid He II

M100 galaxy as seen through Hubble telescope

Turbulence: Major open scientific problem

CMI	ABOUT	PROGRAMS	MILLENNIUM PROBLEMS	PEOPLE	PUBLICATIONS	EVENTS	EUCLID
Millenniu	ım Pro	blems					
Clay Mathematics Institute \$1 000 000 prize: <u>Navier–Stokes existence and smoothness</u> problem: Even basic properties of the solutions to Navier–Stokes have never been proven. For the three-dimensional system of equations, and given some initial conditions, mathematicians have not yet proved that <u>smooth solutions</u> always exist, or that if they do exist, they have <u>bounded energy</u> per unit mass.							
			Carry Britisher				


<u>Clear Ideas</u> by Rene Magritte, 1958



Turbulent mixing: very efficient heat

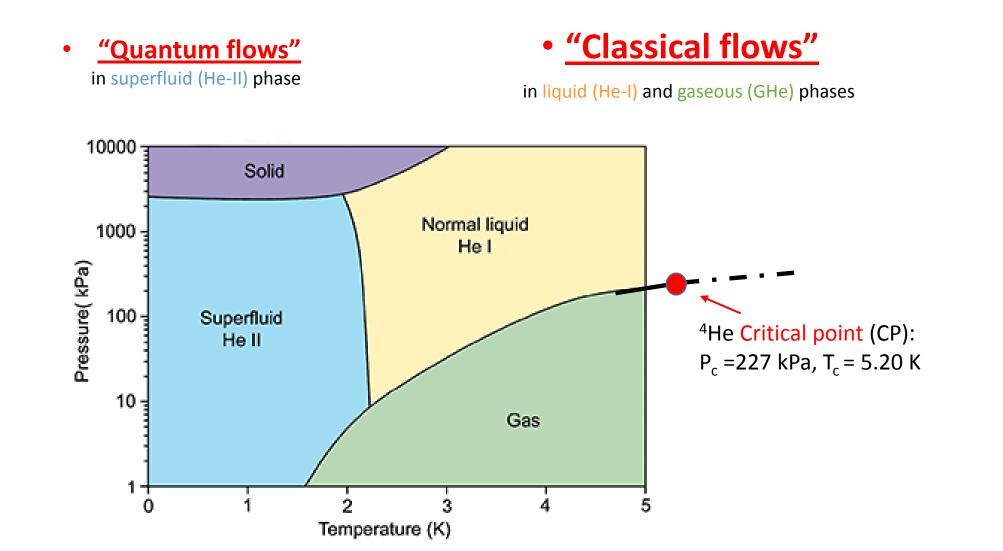
- Surface of the drop deforms and grows in area rapidly, due to turbulent flow fluctuations.
- Compared to transport by molecular diffusion, mixing by turbulent flows is thus able to <u>enhance scalar transport by many orders of magnitude.</u>
- Example: In a 1km thick atmospheric boundary layer, turbulent convection transfers heat at least
 <u>10⁵ more efficiently(!)</u>



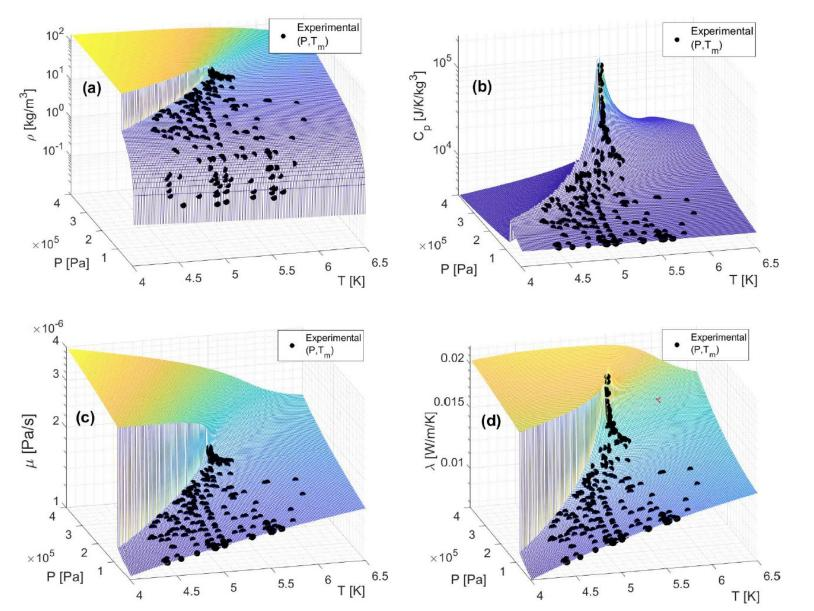




Helium 4He: Three fluid phases



State and transport in ⁴He



Material properties obtained from <u>HEPAK</u> database

Material property databases

DOSBox 0.74, Cpu speed: 3000 cycles, Frameskip 0, Program: XHEPAK 					REFPROP Reference Fluid Thermodynamic and Transport Properties NIST Standard Reference Database 23 DLL version number 10.0 E.W. Lemmon, I.H. Bell, M.L. Huber, and M.O. McLinden Applied Chemicals and Materials Division Copyright 2018 by the U.S. Secretary of Commerce on behalf of the United States of America. All Rights Reserved.			
equations which are Valid only in that region. Other fluid properties, and all properties outside of that region, are calculated using the regular Hepak equations. Program written by V. ARP, R.D. MCCARTY, and B.A. HANDS. (C) Copyright (1997) by CRYODATA, P.O. Box 173, Louisville, CO 80027			os.	NIST uses its best efforts to deliver a high quality copy of the Database and to verify that the data contained therein have been selected on the basis of sound scientific judgment. However, NIST makes no warranties to that effect, and NIST shall not be liable for any damage that may result from errors or omissions in the Database.				
P.U. Box 173, Loui Phones: (v) (303) All rights reserve For information on otherwise, carriag	494-6637 and d. n how to use t)	(v/fax) (303 his program,	input			Excel Podmíněné Formátovat formátování * jako tabulku * HePak X		
PRESSURE TEMP [Pa] [K] To select new outpu and/or review pa To select new Units To review Fixed po To review/select Pi Proceed: input Keyl Proceed: Read data For help on data in To Quit your choice	arameters s, ints, range recision board data from a file nput	ENTROPY [J/Kg-K] input C input U input F input P carriage re input R input ? input Q	CP [J∕Kg-K]	CONDUCT [₩∕m-K]	UISC [Pa-s]	HePak Version 3.40 Horizon Technologies 7555 S. Webster St. Littleton, CO 80128 email support@htess.com Licensed to: Institute of Scientific Instruments, Czech Academy of Sciences Small Group License - S/N 4878 Copyright (C) Cryodata Inc.		

Fluid properties

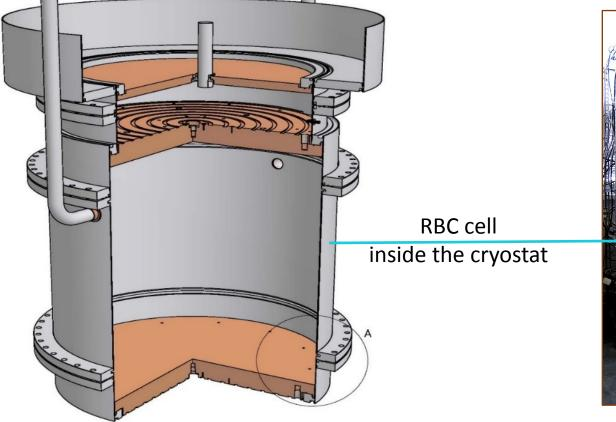


Plaster model of internal energy U(S,V) of a "water-like substance" handmade by J. C. Maxwell (!) for J. W. Gibbs (found at Yale Sloane Physics Lab.)

Cryogenics and Superconductivity group at ISI Brno

Long-time tradition in development and construction of cryogenic instruments for Basic Research:

<u>Rayleigh Bénard convection (RBC) cell</u> Size L = H = 30 cm



Heat transport by Convection

ConEV apparatus (Convection Experimental Vessel)

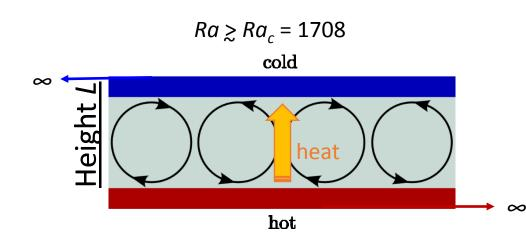
...



PRL **107** 014302 (2011), PRL 109 154301 (2012), PRL **110** 199402 (2013), RSI **81** 085103 (2010), PNAS **110** 8036 (2013), JFM **785** 270 (2015), JFM **832** 721 (2017), PRE **99 (R)** 011101 (2019),

Rayleigh-Bénard model of convection

Finite Cell: Diameter D



Oberbeck-Boussinesq (OB) fluid:

constant **fluid properties** within ΔT :

α - thermal expansion coefficient	v - kinematic viscosity
λ - fluid thermal conductivity	κ - thermal diffusivity

density ρ is assumed to linearly depend on temperature T

Control parameters for RBC (adjustable):

Rayleigh number

Prandtl number Aspect ratio

Order parameters for RBC (response of the system):

$$Nu = \frac{Q_{\text{turb}}}{Q_{\text{cond}}}$$

$$Re = \frac{UL}{\nu}$$

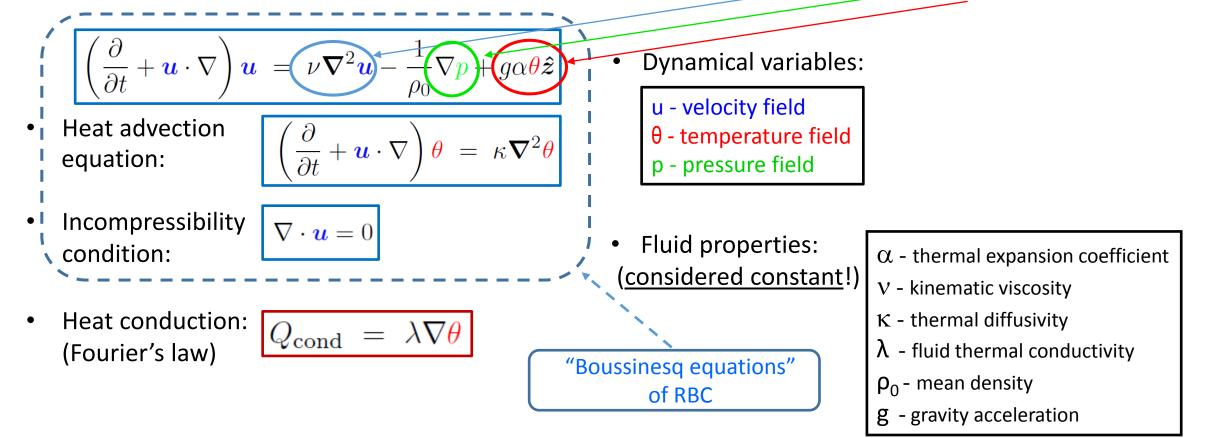
Ra, Pr, Nu, Re: **Dimensionless numbers** related to intensity of turbulence **Reynolds** number

Nusselt number

 $T_{h} = T_{t} + \Delta T$

Equations a

• Navier-Stokes equation = Newton equation for continuum - a viscous fluid with pressure and upward buoyancy forcing:



Equations and Scale-Similarity of solutions

"<u>Non-dimensionalize</u>" using spatial, temporal, velocity, temperature and pressure scales:

$$\left(\frac{\partial}{\partial t} + \boldsymbol{u} \cdot \nabla\right) \boldsymbol{u} = \sqrt{\frac{Pr}{Ra}} \nabla^2 \boldsymbol{u} - \nabla p + \theta \hat{\boldsymbol{z}}$$

$$\left(\frac{\partial}{\partial t} + \boldsymbol{u} \cdot \boldsymbol{\nabla}\right)\boldsymbol{\theta} = \frac{1}{\sqrt{RaPr}}\boldsymbol{\nabla}^2\boldsymbol{\theta}$$

$$t \rightarrow \frac{t}{T}, \boldsymbol{x} \rightarrow \frac{\boldsymbol{x}}{L},$$
$$\boldsymbol{v} \rightarrow \frac{\boldsymbol{v}}{U}, \boldsymbol{\theta} \rightarrow \frac{\boldsymbol{\theta}}{\Theta}, \boldsymbol{p} \rightarrow \frac{p}{P}$$

$$U = \sqrt{\alpha g \Delta \theta L}$$

$$T = \sqrt{L/\alpha g \Delta \theta}$$

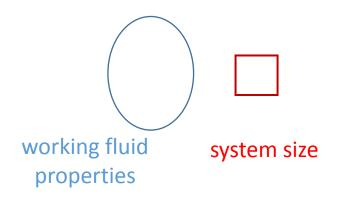
$$\Theta = \Delta \theta \equiv T_b - T_t$$

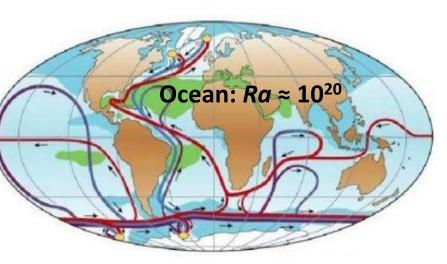
Character of RBC solutions depends only on 2 essential parameters – Ra & Pr - instead of 5!

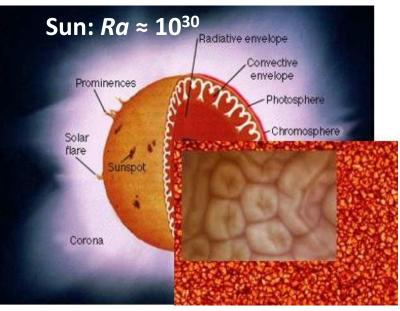
$$\alpha$$
, ν , κ , ρ_0 (and g) \longrightarrow Ra, Pr

Large-scale Convection in Nature

Natural convection often occurs on large scale distances *L* and thus is characterized by very high values of *Ra* number.







ATMOSPHERIC "CONVECTION" COOLER AIR Atmosphere: $Ra \approx 10^{17}$ WARM AIR

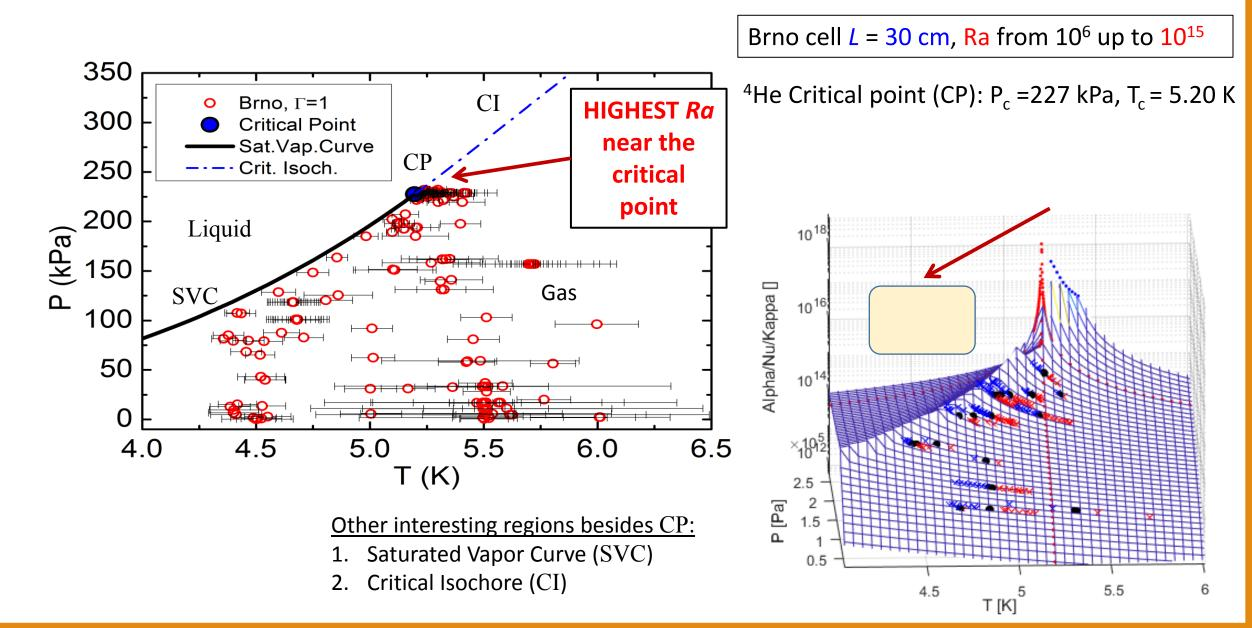
Ra values attainable with different fluids

Examples	Ra		
Atmosphere	≈ 10 ¹⁷		
Ocean	≈ 10 ²⁰		
Laboratory	≈ 10 ¹⁷		
Computer	≈ 10 ¹¹		

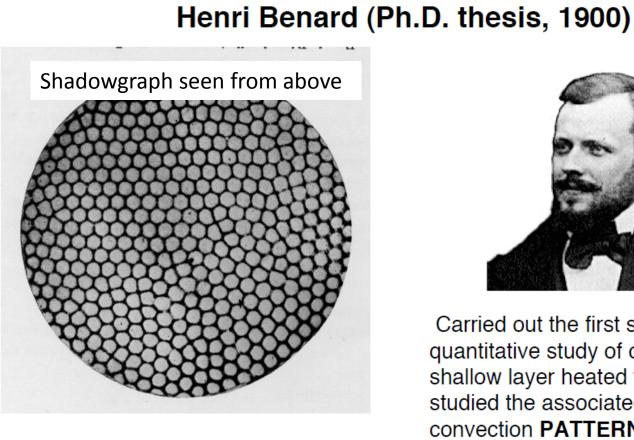
Laboratory experiments: high *Ra* at low *L*.

Fluid	Temperature	α/νκ	
Air	20 C	0.122	
Water	20 C	14.4	
Helium ⁴ He (gas)	5.5 K	1.41 10 ⁸	
Helium I (liquid)	2.25 K	3.25 10-5	

Rayleigh-Bénard Convection in ⁴He









Carried out the first systematic and quantitative study of convection in a shallow layer heated from below, and studied the associated formation of convection **PATTERNS** systematically and quantitatively



Coherent structures / patterns observed in a fluid-filled pot heated from below

E. Bouty : "Bénard did not make any effort to provide general theoretical explanations ...".

The report of the thesis committee stated ".... though Bénard's main thesis was very peculiar, it did not bring significant elements to our knowledge.... the thesis should not to be considered as the best of what Bénard could produce."

...it is not as simple ... History detour #2:

PHILOSOPHICAL MAGAZINE

AND

JOURNAL OF SCIENCE.

[SIXTH SERIES]

D E C E M B E R 1916.

LIX. On Convection Currents in a Horizontal Layer of Fluid, when the Higher Temperature is on the Under Side By Lord RAYLEIGH, O.M., F.R.S.*

HE present is an attempt to examine how far the interesting results obtained by Bénard † in his careful and skilful experiments can be explained theoretically. Bénard worked with very thin layers, only about 1 mm. deep, standing on a levelled metallic plate which was maintained at a uniform temperature. The upper surface was usually f



Lord Rayleigh

- Formulated eqations for system with ∞ plates
- <u>Predicted critical value</u> of the control parameter (now "Rayleigh number") for <u>conduction - convection transition</u>

Ra_c = 1708 Experimentally confirmed with high accuracy copyright G. Ahlers, 2007

History detour #3:

Edward Lorer

<u>ction</u>


$$egin{aligned} rac{\mathrm{d}x}{\mathrm{d}t} &= \sigma(y-x), \ rac{\mathrm{d}y}{\mathrm{d}t} &= x(
ho-z)-y, \ rac{\mathrm{d}z}{\mathrm{d}t} &= xy-eta z. \end{aligned}$$

Simple 3D dynamical system derived from Boussinesq equations of RBC

 "butterfly wing effect"

 - sensitivity to initial conditions:

 deterministic chaos



a method of applying the hydrodynamic and thermodynamic equations to atmospheric models

11 en es c

by

Edward Norton Lorenz

A.B., Dartmouth College (1938)

A.M., Harvard University (1940)

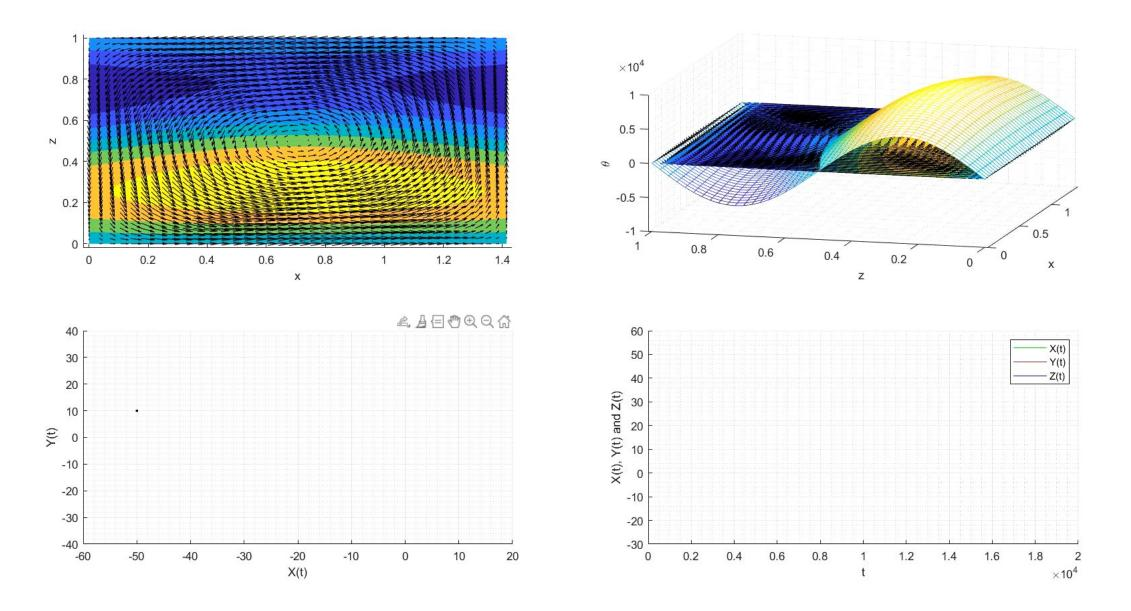
S.M., Massachusetts Institute of Technology (1943)

SUBMITTED IN PARTIAL FULFILLMENT OF THE REQUIREMENTS FOR THE DEGREE OF DOCTOR OF SCIENCE at the

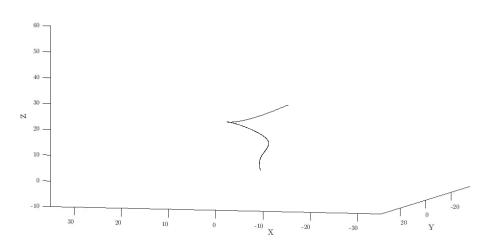
MASSACHUSETTS INSTITUTE OF TECHNOLOGY (1948)

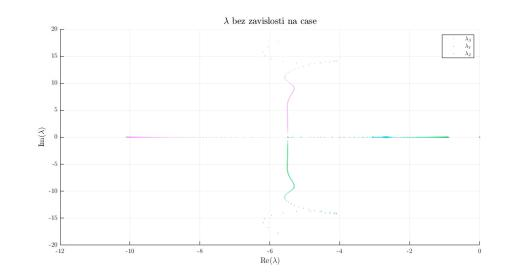
Signature of Author... Department of Meteorology, Jan. 9, 1948 Certified by...., Thesis Supervisor Chairman, Department roommittee on Graduate Students

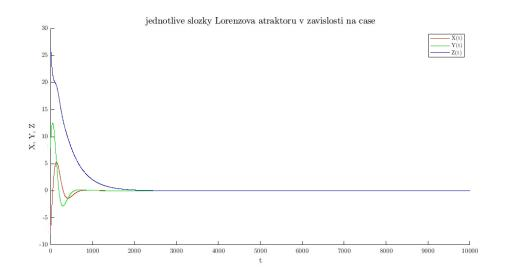
Lorenz system as simplified Rayleigh–Bénard convection

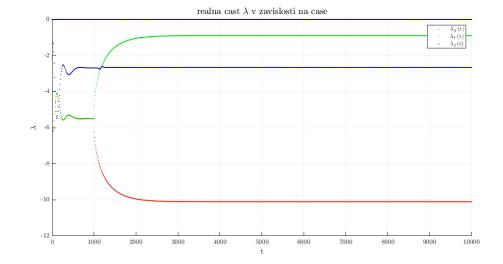


fazovy portret Lorenzova atraktoru



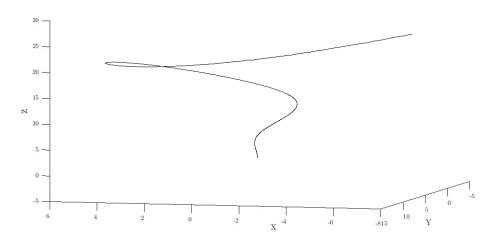


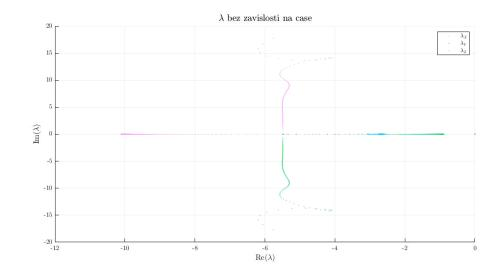


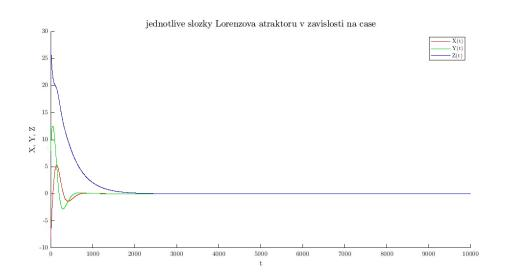


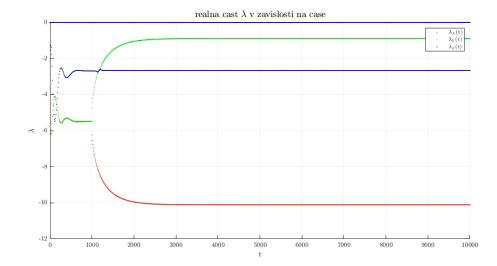
ho=0.1

fazovy portret Lorenzova atraktoru

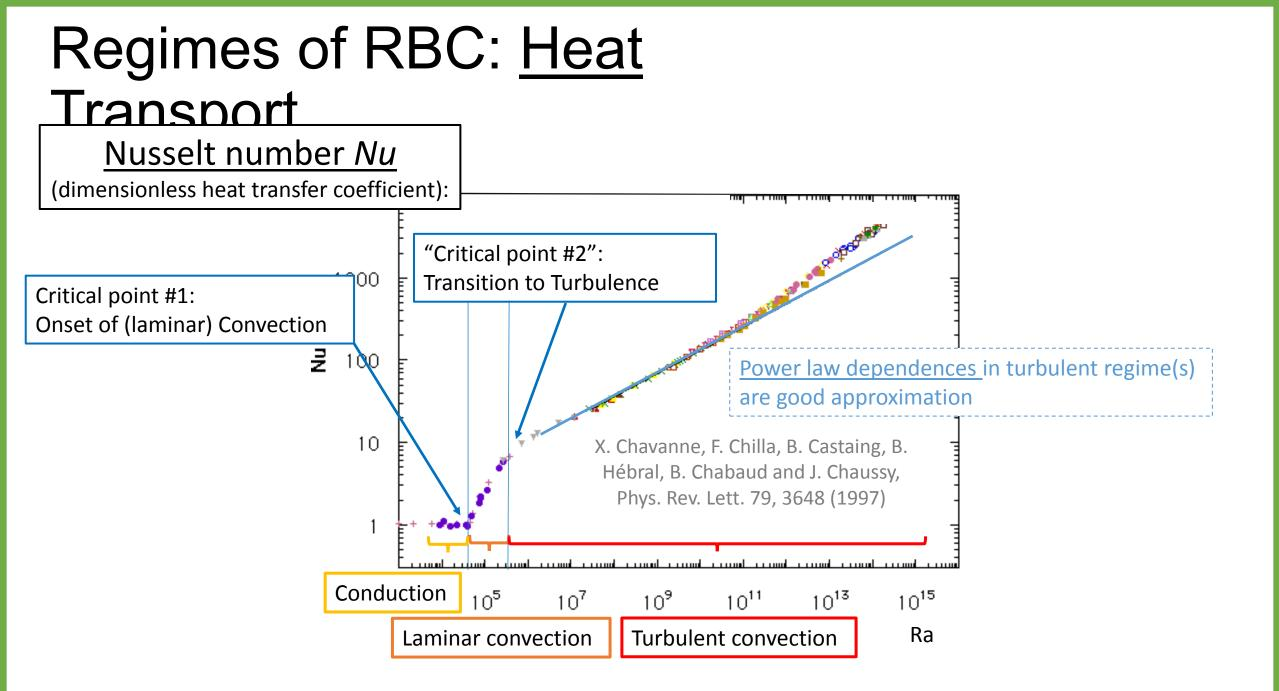


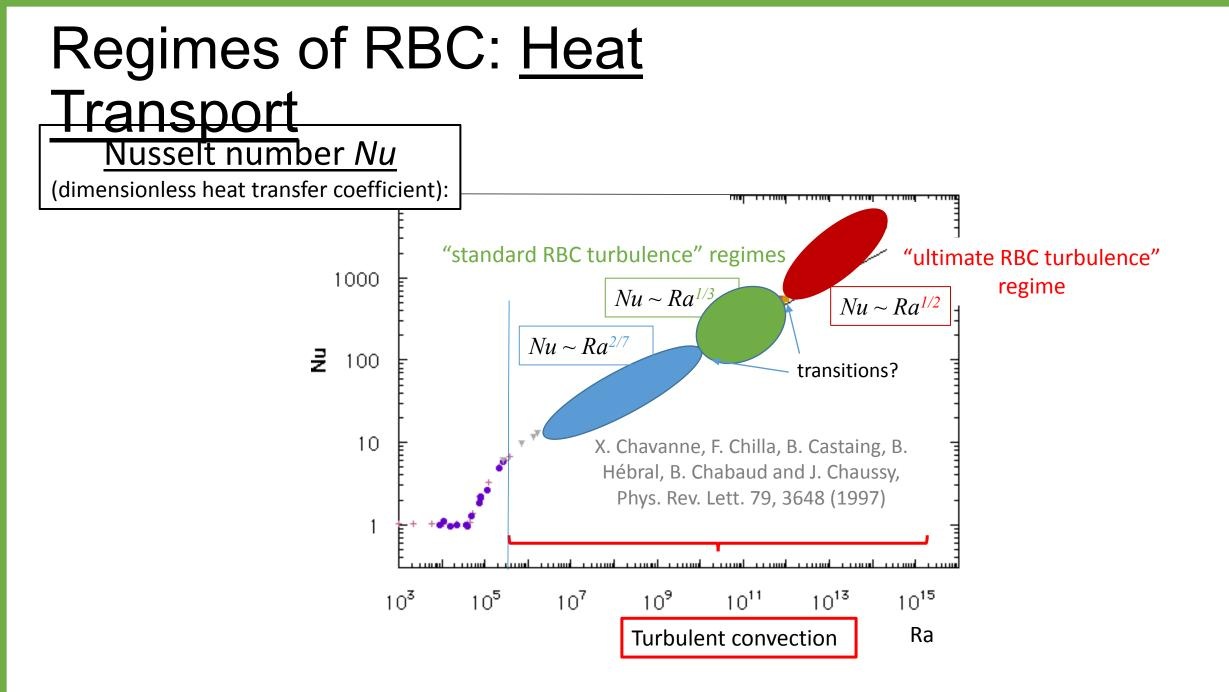






ho=0.1





Ultimate regime of heat transport in RBC

"Standard turbulent" RBC

Malkus, Priestley, Spiegel (1954) Shraiman and Siggia (1990)

laminar boundary layers (BL) + weak or no dependence on Pr

Ultimate / asymptotic turbulent RBC



THE PHYSICS OF FLUIDS VOLUME 5, NUMBER 11 NOVEMBER 1962

Turbulent Thermal Convection at Arbitrary Prandtl Number

ROBERT H. KRAICHNAN Courant Institute of Mathematical Sciences, New York University, New York (Received May 24, 1962)

 $Nu \sim Ra^{1/2}$

weak dependence on Pr

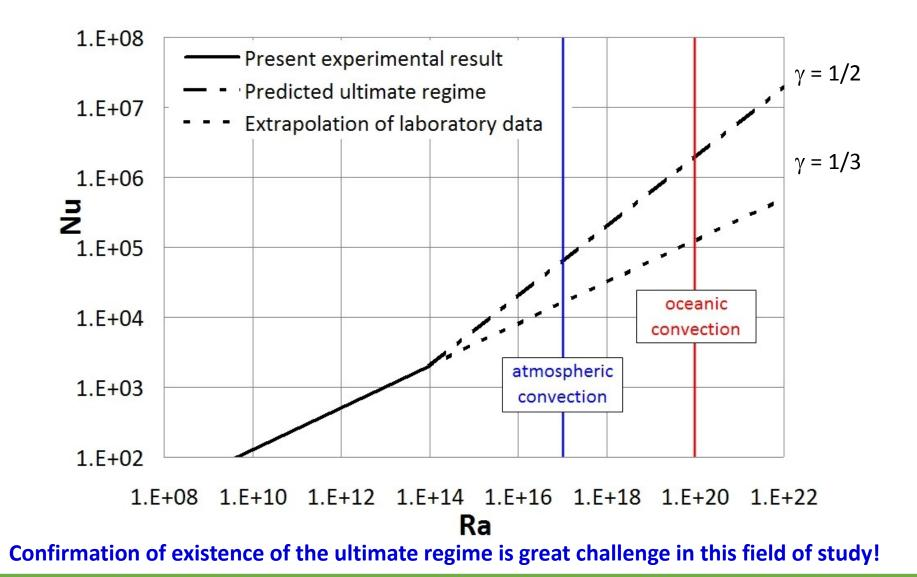
 $Ra^* \approx 10^{21} - 10^{24}$

• fully turbulent boundary layers

• ballistic heat transfer independent of κ an ν

Extrapolations to large-scale flows?

exponents $\gamma = 1/3$ and $\gamma = 1/2$



OBSERVED...?

VOLUME 79, NUMBER 19

PHYSICAL REVIEW LETTERS

10 NOVEMBER 1997

Observation of the Ultimate Regime in Rayleigh-Bénard Convection

X. Chavanne,¹ F. Chillà,² B. Castaing,¹ B. Hébral,¹ B. Chabaud,¹ and J. Chaussy¹ ¹Centre de Recherches sur les Très Basses Températures, Laboratoire Associé à l'Université Joseph Fourier, C.N.R.S., B.P. 166. 38042 Grenoble-Cedex 9. France ²Laboratoire de Physique de l'Ecole Normale Supérieure de Lyon, 46 Allée d'Italie, 69 364 Lyon-Cedex 07, France (Received 8 July 1997)

In a low temperature He gas Rayleigh-Bénard experiment, Rayleigh numbers from 10³ to more than 10¹⁴ are explored. Local velocity is estimated through the time lag between two closeby temperature probes. This allows characterizing of the high Rayleigh regime ($Ra > 10^{11}$) as a fully turbulent one, possibly corresponding to the asymptotic regime predicted by R. Kraichnan [Phys. Fluids 5, 1374 (1962)]. [\$0031-9007(97)04440-2]

Cryogenic ⁴He experiment

(Grenoble) PRL 108, 024502 (2012)

Selected for a Viewpoint in *Physics* PHYSICAL REVIEW LETTERS

week ending 13 JANUARY 2012

Transition to the Ultimate State of Turbulent Rayleigh-Bénard Convection

Xiaozhou He,¹ Denis Funfschilling,² Holger Nobach,¹ Eberhard Bodenschatz,^{1,3,4} and Guenter Ahlers⁵ ¹Max Planck Institute for Dynamics and Self Organization, D-37073 Göttingen, Germany ²LRGP CNRS - GROUPE ENSIC, BP 451, 54001 Nancy Cedex, France ³Institute for Nonlinear Dynamics, University of Göttingen, D-37073 Göttingen, Germany ⁴Laboratory of Atomic and Solid-State Physics and Sibley School of Mechanical and Aerospace Engineering, Cornell University, Ithaca, New York 14853 ⁵Department of Physics, University of California, Santa Barbara, California 93106, USA (Received 7 September 2011; published 9 January 2012)

Room-temperature high-pressure SF₆ experiment

(Goettingen) PHYSICAL REVIEW LETTERS 120, 144502 (2018)

Transition to the Ultimate Regime in Two-Dimensional Rayleigh-Bénard Convection

Xiaojue Zhu,^{1,*} Varghese Mathai,¹ Richard J. A. M. Stevens,¹ Roberto Verzicco,^{2,1} and Detlef Lohse^{1,3,†} ¹Physics of Fluids Group and Max Planck Center Twente for Complex Fluid Dynamics, MESA+Institute and J. M. Burgers Centre for Fluid Dynamics, University of Twente, P.O. Box 217, 7500AE Enschede, The Netherlands ²Dipartimento di Ingegneria Industriale, University of Rome "Tor Vergata", Via del Politecnico 1, Roma 00133, Italy ³Max Planck Institute for Dynamics and Self-Organization, 37077 Göttingen, Germany

Numerical simulation in 2D (Twente, Rome, Goettingen)

NATURE VOL 404 20 APRIL 2000 www.nature.com

articles

Turbulent convection at very high Cryogenic ⁴He experiment **Rayleigh numbers** (Oregon)

NO...?

J. J. Niemela*, L. Skrbek*, K. R. Sreenivasan*† & R. J. Donnelly*

* Cryogenic Helium Turbulence Laboratory, Department of Physics, University of Oregon, Eugene, Oregon 97403, USA [†] Mason Laboratory, Yale University, New Haven, Connecticut 06520-8286, USA

J. Fluid Mech. (2015), vol. 785, pp. 270-282. © Cambridge University Press 2015 270 Turbuld doi:10.1017/ifm.2015.638 triving to dissipa of turbulent nce of an conved Has the ultimate state of turbulent thermal er (Nu), asymp repres over eleven convection been observed? orders ata. over the entire n particular, Cryogenic ⁴He experiment (Brno) we find ons with Ra, and pr L. Skrbek^{1,†} and P. Urban² ¹Faculty of Mathematics and Physics, Charles University, Ke Karlovu 3, 121 16 Prague, Czech Republic ²Institute of Scientific Instruments ASCR, v.v.i., Královopolská 147, 612 00 Brno, Czech Republic

(Received 3 July 2015; revised 10 September 2015; accepted 25 October 2015)

PHYSICAL REVIEW E 99, 011101(R) (2019)

Rapid Communications

Cryogenic ⁴He experiment (Brno)

Elusive transition to the ultimate regime of turbulent Rayleigh-Bénard convection

P. Urban,* P. Hanzelka, T. Králík, M. Macek, and V. Musilová Institute of Scientific Instruments, The Czech Academy of Sciences, Královopolská 147, Brno, Czech Republic

L. Skrbek

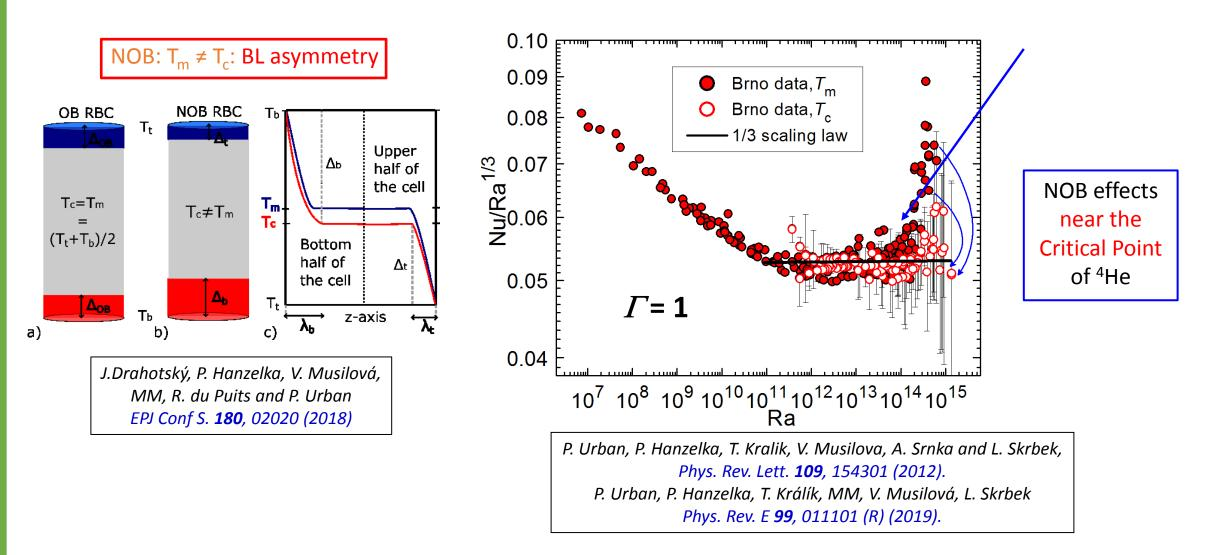
Faculty of Mathematics and Physics, Charles University, Ke Karlovu 3, Prague, Czech Republic

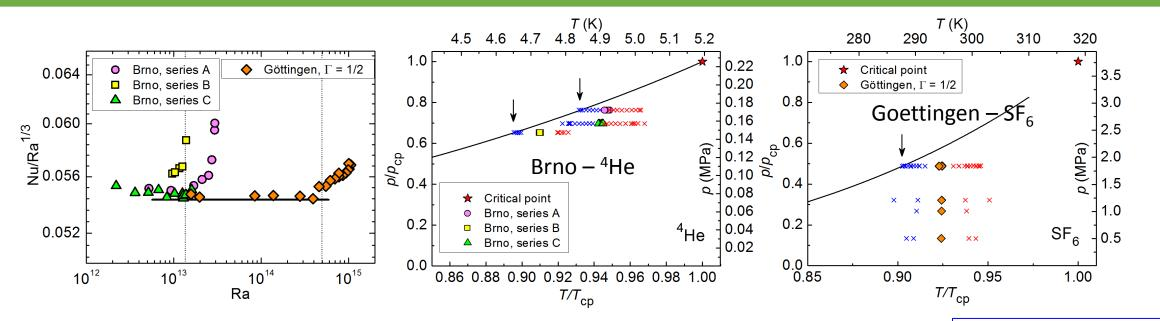


(Received 5 June 2018; published 23 January 2019)

Transitions observed at ISI Brno:

Transition at Ra >~ 10¹⁴: Ultimate regime transition or NOB effects ?
 Transition at Ra~ 10¹⁰-10¹¹: ?





NOB effects near the Saturation Curves of ⁴He and SF₆

PHYSICAL REVIEW E **99**, 011101(R) (2019)

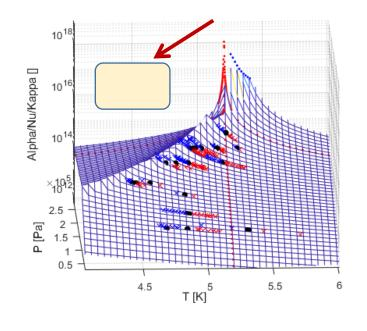
Rapid Communications

Elusive transition to the ultimate regime of turbulent Rayleigh-Bénard convection

P. Urban,^{*} P. Hanzelka, T. Králík, M. Macek, and V. Musilová Institute of Scientific Instruments, The Czech Academy of Sciences, Královopolská 147, Brno, Czech Republic

L. Skrbek[†] Faculty of Mathematics and Physics, Charles University, Ke Karlovu 3, Prague, Czech Republic

(Received 5 June 2018; published 23 January 2019)

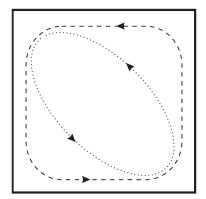


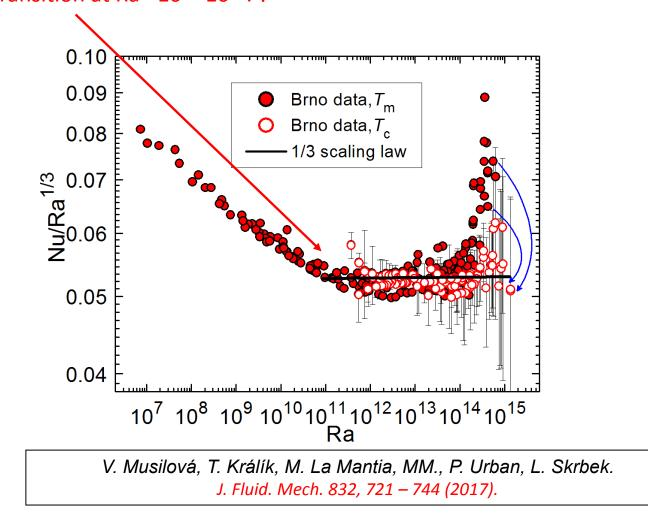
Transitions observed at ISI Brno:

Transition at Ra >~ 10¹⁴: Ultimate regime transition or NOB effects ?
 Transition at Ra~ 10¹⁰-10¹¹: ?

Transition: $Nu \sim Ra^{2/7} - Ra^{1/3}$

Change in shape of the coherent flow structure - the mean wind





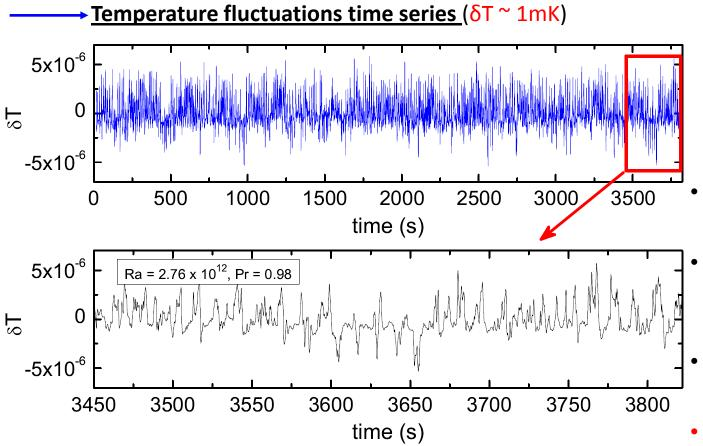
Regimes of RBC: <u>Coherent</u> Low Ra - instant. snapshot (spiral defect chaos - SDC) Shadowgr Figure 5 (a) ISR and (b) structures SDC at $\varepsilon = 0.92$; (c) ISR at $\varepsilon = 2.99$ and (d) SDC at $\varepsilon = 3.0$; (e) oscillatory ISR and (f) oscillatory 10000 SDC at $\varepsilon = 5.08$. For this experiment $\Gamma = 50$ and σ Transition to Turbule = 1.03. For each pair of Moderate Ra - instant. snapshot pictures only the initial **Coherent structu** conditions were different. Onset of (laminar) Convection: (disorder, strong fluctuations) 00 (on average - me? The insets show a magni-Different forms of fied view of the oscillating rolls. Whereas in (e) the coherent structures seen oscillations travel from (Pattern formation) bottom to top, in (f) the oscillations are very disordered. Often rotating cold spoke pattern are found, as seen in the insert of (f). 10 From Cakmur et al Moder (1997a). He hot Adapted from Regimes near onset of Bodenschats et al., I THE TATE AND A TRADE IN THE TATE AND A TRADE IN THE TATE AND A TRADE AND A TRADE AND A TRADE AND A TRADE AND A Annu.Re.Fluid.Mech Zwirner & Shishkina, JFM convection: Conduction (2000)10⁵ 10^{7} **850**, 984 (2018) Studied in cells with $\Gamma >> 1$. Laminar convection

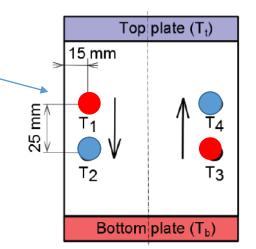
Emran, Schumacher, JFM **776**, 96 (2015) MM, Schumacher, in preparation

Reynolds measurements at ISI Brno: Temperature fluctuations in the turbulent bulk

Four small cubic Ge thermistors $(T_1 - T_4)$ near sidewalls

with respect to LSC direction: $T_1, T_3 - \text{``leading sensors''} T_2, T_4 - \text{``trailing sensors''}$







Statistical analysis (see next slide)

Temperature fluctuations PDFs (in turbulence: non-Gaussian, heavy tails, rare events)

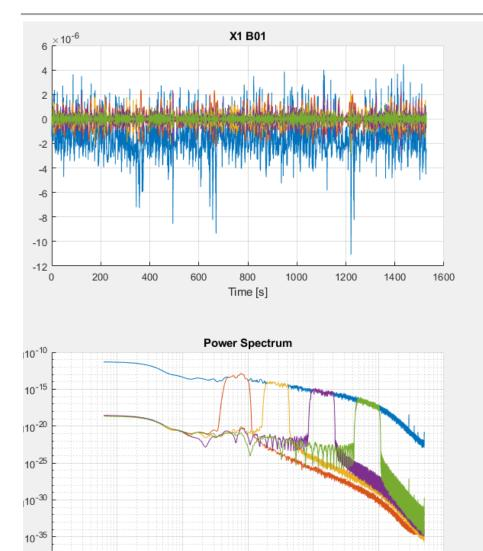
Power spectra

(in turbulence: broad due to "Richardson cascade" transferring energy over wide range of scales)

Auto- and Cross-correlations (Fourier transform of spectra)

• Reynolds numbers (different types)

Temperature fluctuations in the turbulent bulk



10-40

10-4

10-3

10-2

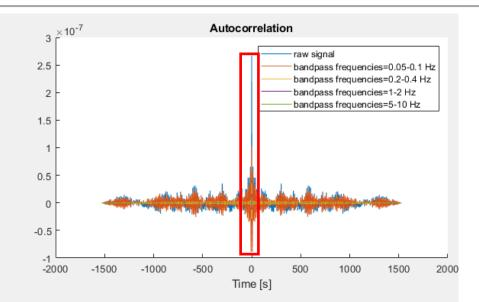
10-1

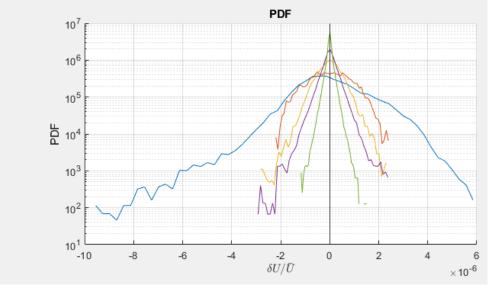
Frequency [Hz]

10⁰

10¹

 10^{2}





<u> 2 - BBEctlation</u>

funktionsramansform

- EDIFICATUANSTILAB
- **Diemeendigete**mean
- (Secon) places of visible
- Executive steers PDEnd
- Eletterensg

Reynolds numbers (one-point measurements) $10^{9} 10^{10} 10^{11} 10^{12} 10^{13} 10^{14} 10^{15}$

One-point measurements:

• Frequency Reynolds number

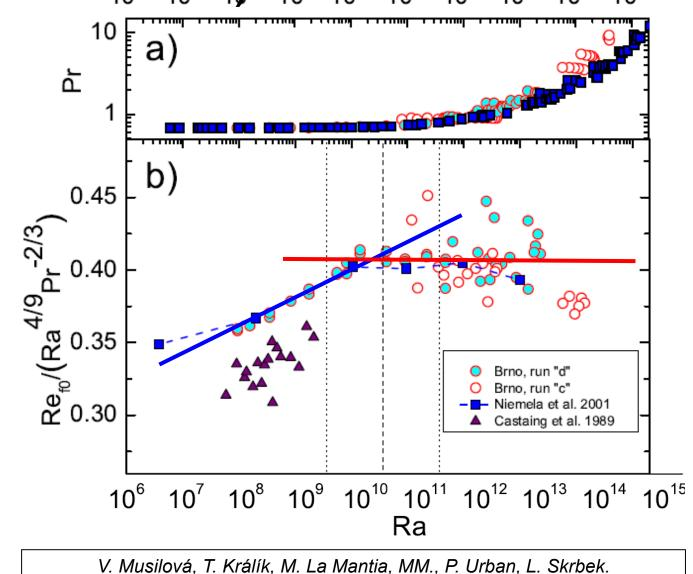
$$Re_{\rm f0} = 2\frac{L^2 f_0}{\nu}$$

Brno data fitted by a two-fold power law

$$Re = \boxed{Ra^{\zeta}}Pr^{-2/3}$$

where **or**

above / below the transition point Ra = Ra_c



J. Fluid. Mech. 832, 721 – 744 (2017).

measurements)

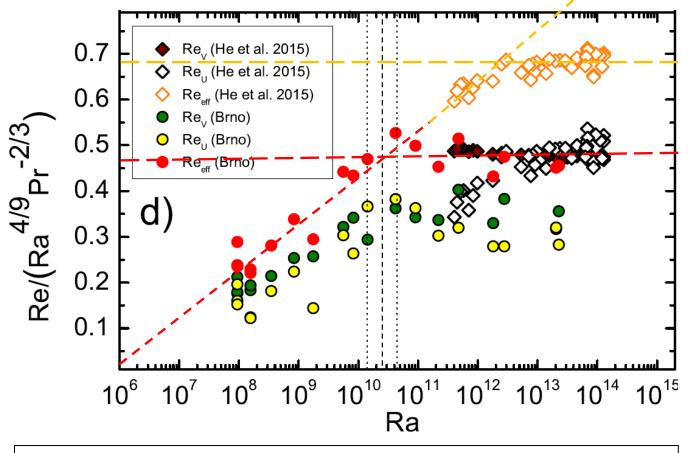
Two-point measurements:

"Elliptic approximation Reynolds numbers"

G.W. He & J.B.Zhang Phys.Rev. E 73 055303 (2006)

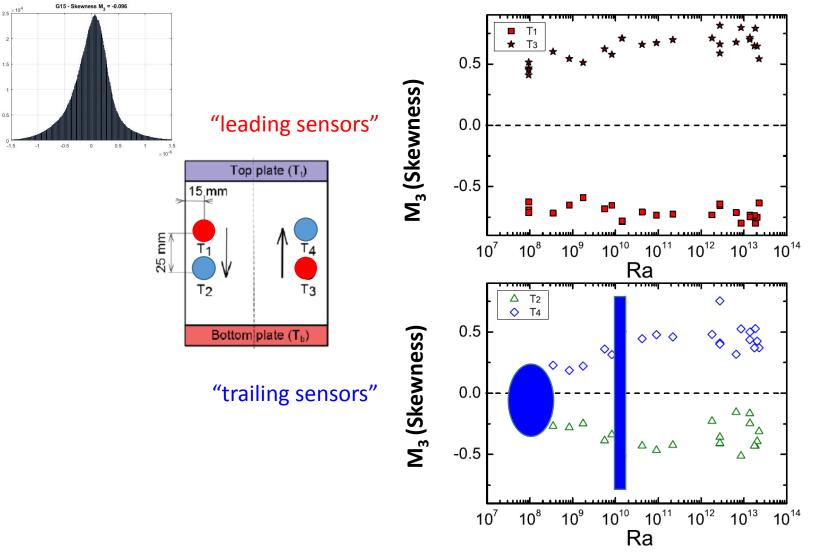
$$\begin{aligned} Re_{\rm U} &= \frac{LU}{\nu} \\ Re_{\rm V} &= \frac{LV}{\nu} \\ Re_{\rm V} &= \frac{LV}{\nu} \\ Re_{\rm eff} &= \frac{LU_{\rm eff}}{\nu} \end{aligned} ; \quad U &= d\frac{\tau_{\rm p}}{\tau_0^2} = U_{\rm p} \left(\frac{\tau_{\rm p}}{\tau_0}\right)^2 ; \\ V &= \frac{d}{\tau_0} \sqrt{1 - \left(\frac{\tau_{\rm p}}{\tau_0}\right)^2} ; \end{aligned}$$

• Brno data compared with SF₆ data by X. He et al. New J. Phys 17 063028 (2015)

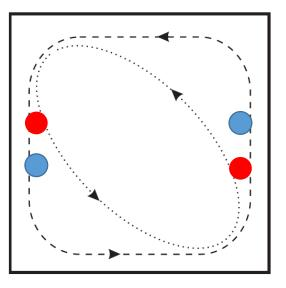


V. Musilová, T. Králík, M. La Mantia, MM., P. Urban, L. Skrbek. J. Fluid. Mech. 832, 721 – 744 (2017).





Trailing sensors outside main LSC roll for <u>Tilted elliptical LSC</u>



All sensors inside the main LSC roll for <u>Squarish LSC shape</u>

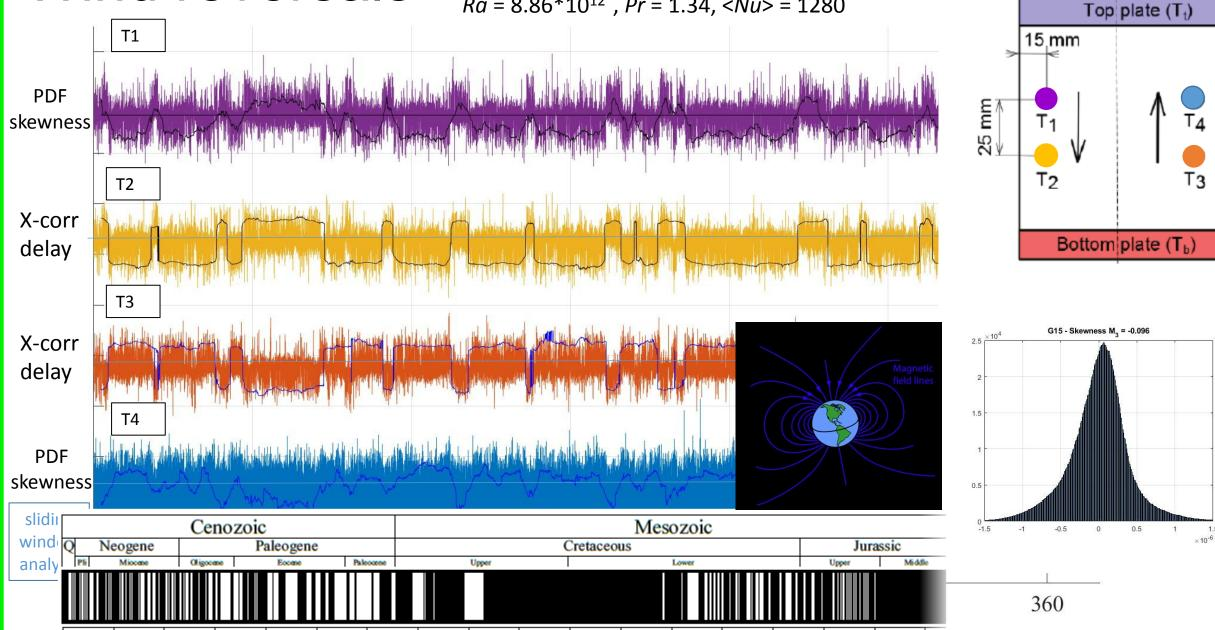
> See also Niemela, Sreenivasan Europhys. Lett. (2003) 62, 859

V. Musilová, T. Králík, M. La Mantia, MM., P. Urban, L. Skrbek. J. Fluid. Mech. 832, 721 – 744 (2017).

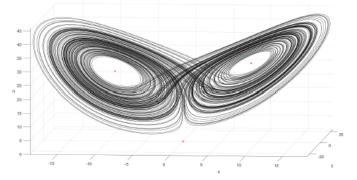
Wind reversals

Bulk temperature fluctuations – measurement #f078: $Ra = 8.86^{*}10^{12}$, Pr = 1.34, $\langle Nu \rangle = 1280$

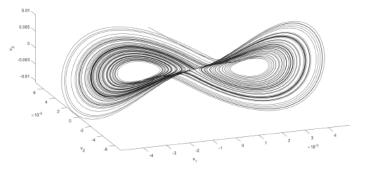
1.5



Outlook 1: Attractors in RBC and Data-based Mathematical models

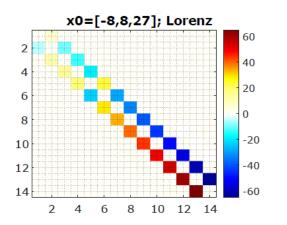


Obrázek: Původní atraktor.

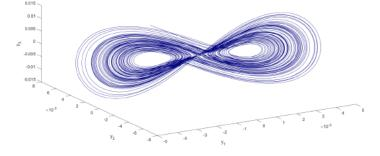


Obrázek: Vnořený atraktor.





Obrázek: Barevně zobrazená matice soustavy.



Obrázek: Rekonstruovaný atraktor.

Jakub Kašný, FSI VUT BP 2022, to be submitted

Jakub Kašný



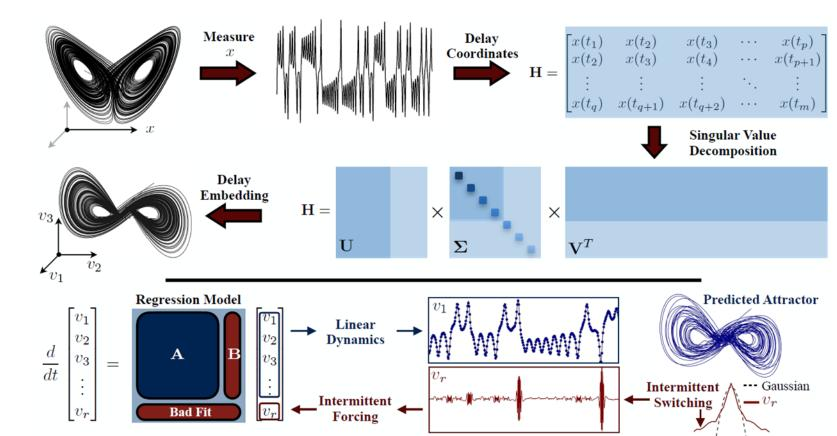
ODE -> algebraic so that f(+) e +++ -> 0 as t-> 0 control theory $F(+) = f(+) e^{-\gamma t} H(+)$ 1<0 f(+) H= 1, +20 $F(\omega) =$ 5= 8+iw fit) e (stim st d+= fix f(+) = e F(+) = Gr C f f(+) e st dt $\overline{f}(s) =$ $dw = \frac{1}{2\pi i}$ fisie d = ani fisiest ds $f(+) = a \pi i$

ARTICLE

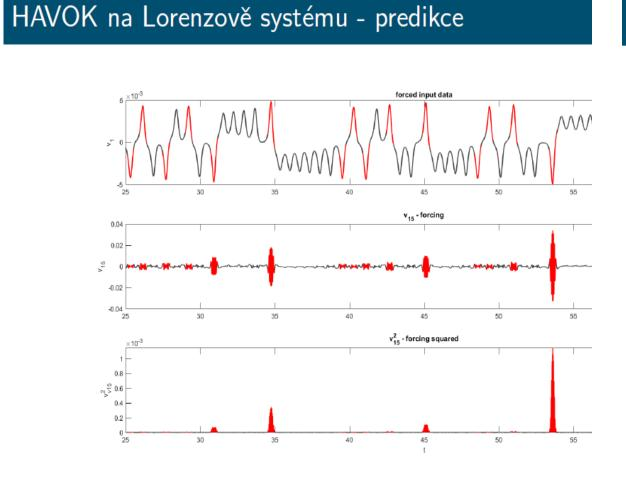
DOI: 10.1038/s41467-017-00030-8 OPEN

Chaos as an intermittently forced linear system

Steven L. Brunton¹, Bingni W. Brunton², Joshua L. Proctor³, Eurika Kaiser¹ & J. Nathan Kutz⁴

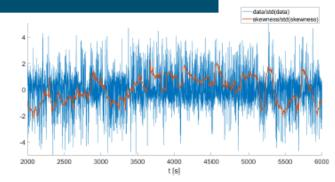


Outlook 1: Attractors in RBC and Data-based Mathematical models

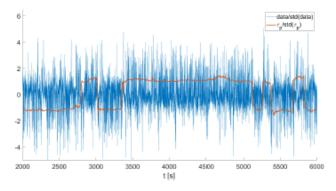


Obrázek: HAVOK predikce.

HAVOK na RBC



Obrázek: Signál šikmosti.



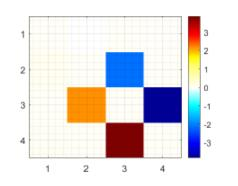
Obrázek: Signál τ_p



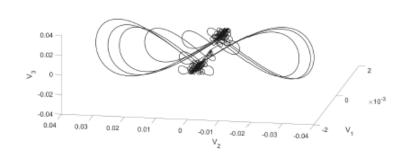
Jakub Kašný, FSI VUT BP 2022, to be submitted

Outlook 1: Attractors in RBC and Data-based Mathematical models

- Matice soustav a jejich stabilita.
- Atraktory.
- Atrakce řešení při změně počátečních podmínek.

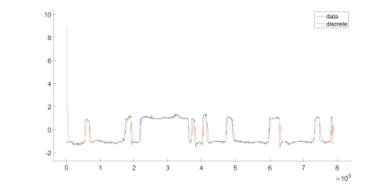


Obrázek: Matice soustavy (τ_p signál).



Embedded attractor (V attractor

Obrázek: Vnořený atraktor (τ_p signál).



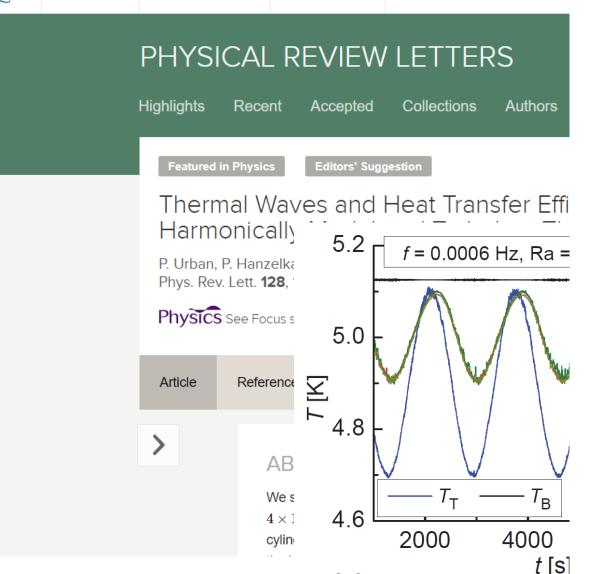
Jakub Kašný, FSI VUT BP 2022, to be submitted

Obrázek: Jiné počáteční podmínky (τ_p signál).

Outlook 2: Temperature modulation and rotation in Classical RBC and Quantum Counterflow

APS Journals
Physics Magazine

agazine Help/Feedback



Temperature Oscillation Increases Heat Flow

April 1, 2022 • Physics 15, 49

If the temperature gradient in a fluid oscillates, heat flows through it more effectively, according to experiments that may have relevance for climate models.



Anna P./stock.adobe.com

FOCUS

Thermal physics is groovy. A lava lamp undergoes Rayleigh-Bénard convection. Blobs repeatedly heat at the bottom, rise, cool at the top, and then sink. Convection experiments with cryogenic helium demonstrated the thermal effects of an oscillating temperature difference between the top and bottom of a fluid-filled chamber.



Outlook 2: Rotating platforms for Classical RBC and Quantum

Rotating RBC simulation from Richard Stevens https://stevensrjam.github.io/Website/research_rrb.html]

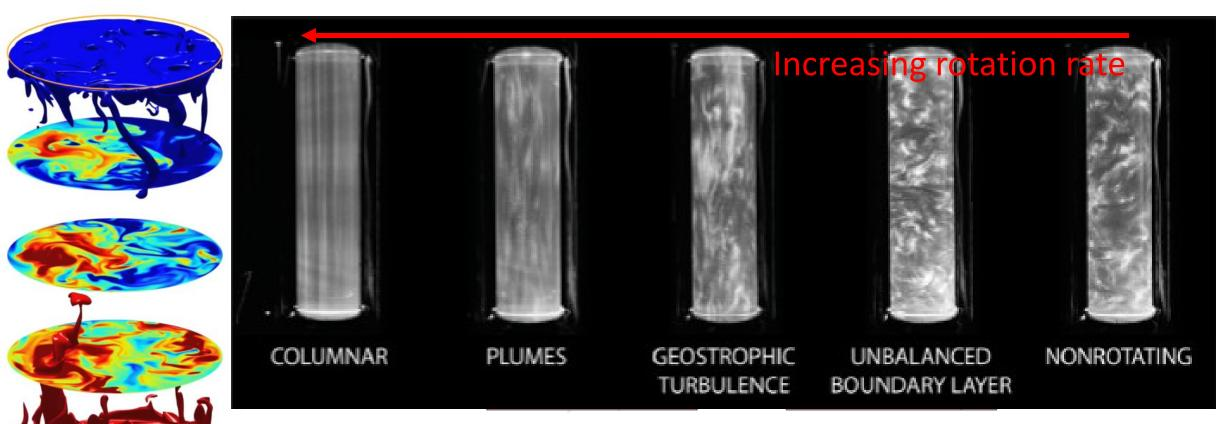



Figure 2. Schematic showing the distribution of rotating convection regimes in terms of Nusselt number (*Nu*) versus Rayleigh number (*Ra*) for a fixed Ekman number (*E*) and a) Pr > 3 and b) $Pr \lesssim 3$. Laboratory flow visualisations of each regime at $Pr \approx 7$, adapted from Cheng *et al.* (2015), are shown in the upper panel. In (a) and (b), the vertical lines indicate transition Rayleigh values: Ra_s denotes convective onset, Ra_{CP} denotes the transition between columnar-style convection and plumes, Ra_{PGT} between plumes and geostrophic turbulence, Ra_{GTU} between geostrophic turbulence and unbalanced boundary layers, and Ra_{UNR} to nonrotating-style convection. Though the transitions are delimited by lines, each likely occurs gradually over a range of Ra values. Their locations are not yet well-determined, and table 1 and figure 6 list various existing predictions. For $Pr \lesssim 3$, steady columnar convection does not occur (e.g. Julien *et al.* 2012b, Stellmach *et al.* 2014). (Colour online).

Outlook 3: Flow visualization at high




Ernst Mach & Peter Salcher, cca. 1890

Many visualization methods exist: Smoke, Ink or Dye... Particle Tracking Velocimetry, Particle Image Velocimetry, Laser Doppler Velocimetry Shadograph, Schlieren, etc...

<u>None allow to reach "ultimate" Ral</u> (enabling direct velocity information in RBC)








Outlook 3: Flow visualization at high Ra

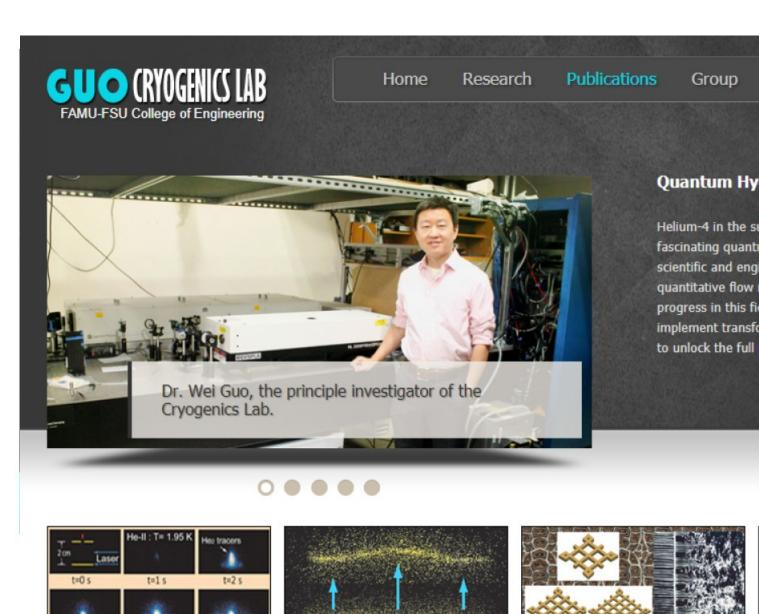
A promissing visualization method was developed McKinsey et al. Phys. Rev. Lett. **95**, 111101 (2005) W. Guo et al. Phys. Rev. Lett., 105, 045301 (2010)

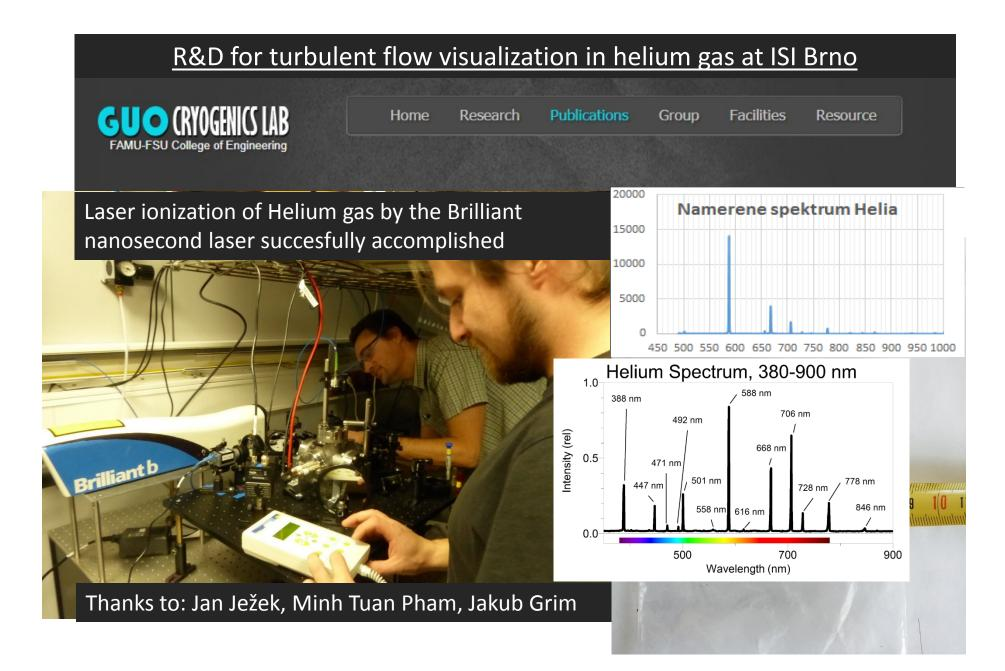
Long-living (> 10s) molecular triplet excimer He2* McKinsey et al. Phys. Rev. A **59**, 200 (1999)

- Excimers <u>form after He ionization</u>
 (by fs-lasers, radioactivity, intense electric field ionization, etc...)
- Can be visualized by molecular tagging via laser-induced fluorescence (LIF)



W. Guo et al. PNAS (2013)







and colleagues in Prague, Ilmenau, Florida...

Prague group of prof. Ladislav Skrbek





Summary:

- Turbulence is an open theoretical and experimental problem
- One of major open questions:
 Existence of the <u>ultimate regime</u>, relevant e.g. at extremely large spatial scales in Nature
- Can be studied in Lab in cryogenic Helium
- Information on velocity field missing at high Ra
 → Need for high Ra visualization experiments, possibly with He₂^{*} excimers
- Analogous transitions laws in <u>classical and quantum heat transfer</u> not well understood...

Thank You!

Open BSc. and MSc. Thesis Topics:

[Experiment]

• Rotating Rayleigh-Benard Convection (with Pavel Urban)

[Theory]

 <u>Classical-Quantum Analogy for heat transport laws</u> in Rayleigh-Benard Convection in GHe and Counter-Flow in He-II (with Michal Macek)

[Data Analysis]

- Attractors in turbulent Rayleigh Benard Convection (with Michal Macek)
- <u>Ultimate Regime of Convection or NOB Convection?</u> (with Michal Macek) Analyze and compare classical Rayleigh-Benard Convection data from:
- Cryogenic GHe experiments at ISI Brno
- Dry air experiments at Barrell of Ilmenau by group of prof. De Puits (DE)
- Highly parallel direct numerical simulations by group of prof. Schumacher (TU Ilmenau, DE)

Content of the lectures

- 1. What is turbulent convection and why do we study it at ISI CAS Brno
- 2. Statistics of turbulence: Stochastic models + signal analysis with practical examples in MATLAB
- 3. Deterministic models for turbulence How to derive Lorenz system from Hydrodynamic equations ...
- 4. Data-driven models for turbulent convection